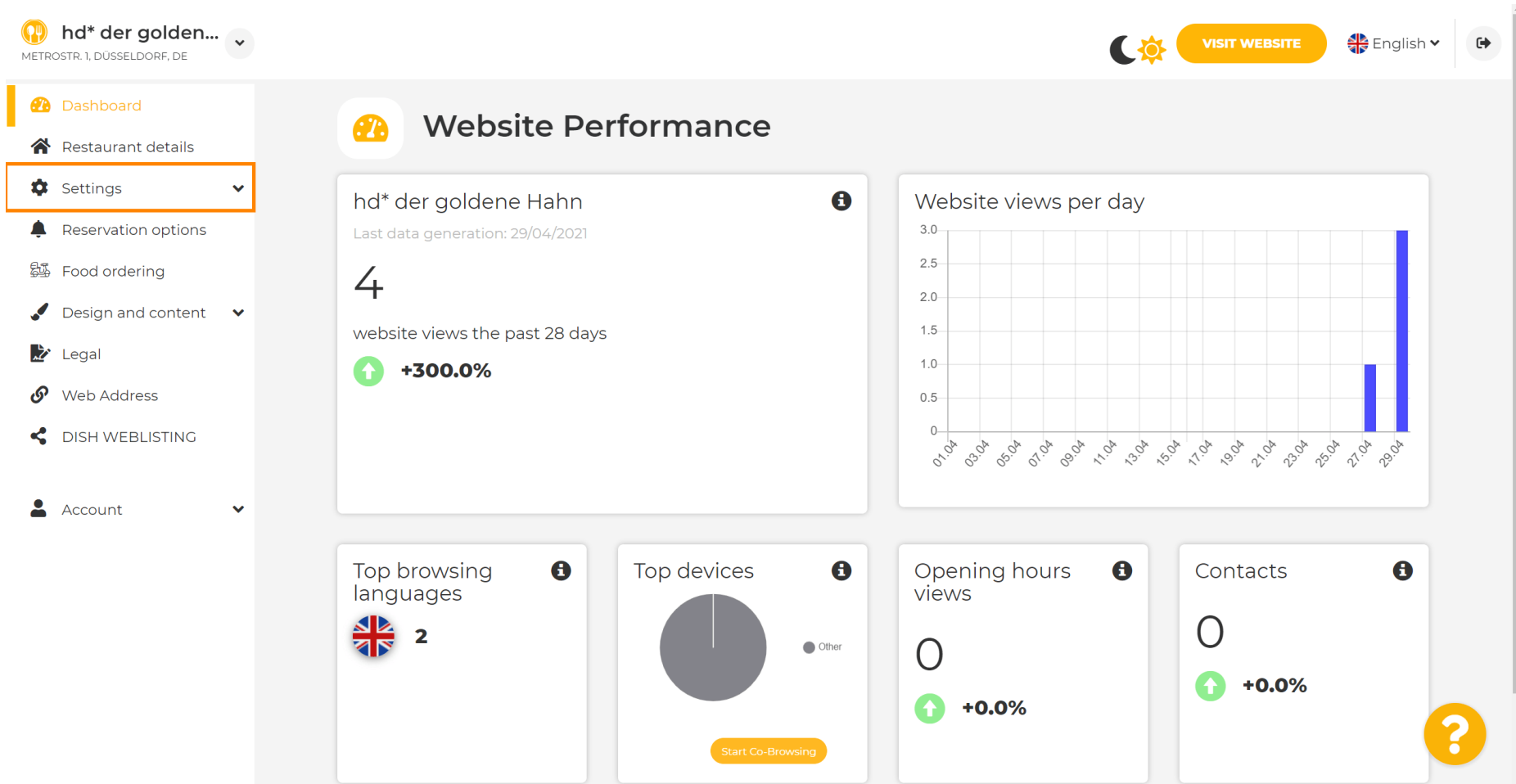




Klicken Sie ausgehend vom Dashboard der DISH-Website auf **Einstellungen**.




The screenshot shows the DISH website dashboard for 'hd* der golden...'. The sidebar on the left contains the following menu items: Dashboard, Restaurant details, **Settings** (highlighted with an orange border), Reservation options, Food ordering, Design and content, Legal, Web Address, DISH WEBLISTING, and Account. The main content area is titled 'Website Performance' and displays several metrics for 'hd* der goldene Hahn' (last data generation: 29/04/2021):

- Website views the past 28 days:** 4 views, with a +300.0% increase (indicated by a green up arrow).
- Website views per day:** A bar chart showing views from 01.04 to 29.04. The chart shows a single bar of 1 view on 27.04 and a bar of 3 views on 29.04.
- Top browsing languages:** 2 views, with the UK flag icon.
- Top devices:** A pie chart showing 100% for 'Other' devices. A 'Start Co-Browsing' button is visible at the bottom.
- Opening hours views:** 0 views, with a +0.0% increase (indicated by a green up arrow).
- Contacts:** 0 contacts, with a +0.0% increase (indicated by a green up arrow).



A yellow question mark icon is located in the bottom right corner of the dashboard area.





Wählen Sie nun **Menü**.














hd* der goldenen...


METROSTR. 1, DÜSSELDORF, DE



[VISIT WEBSITE](#)



 English



 Dashboard
  Restaurant details
  Settings
  **Menu**
 Offerings
  Analytics
  Reservation options
  Food ordering
  Design and content
  Legal
  Web Address
  DISH WEBLISTING




Website Performance



hd* der goldene Hahn

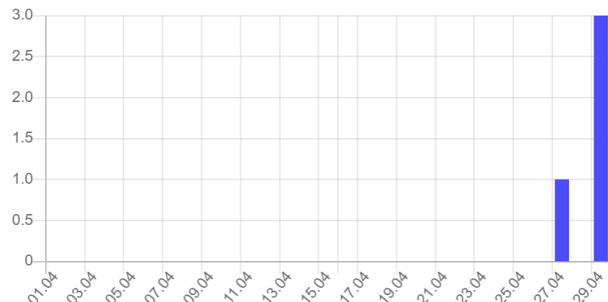
Last data generation: 29/04/2021


4


website views the past 28 days



+300.0%



Website views per day




Top browsing languages



2


Top devices





Other

Start Co-Browsing



Opening hours views

0


+0.0%

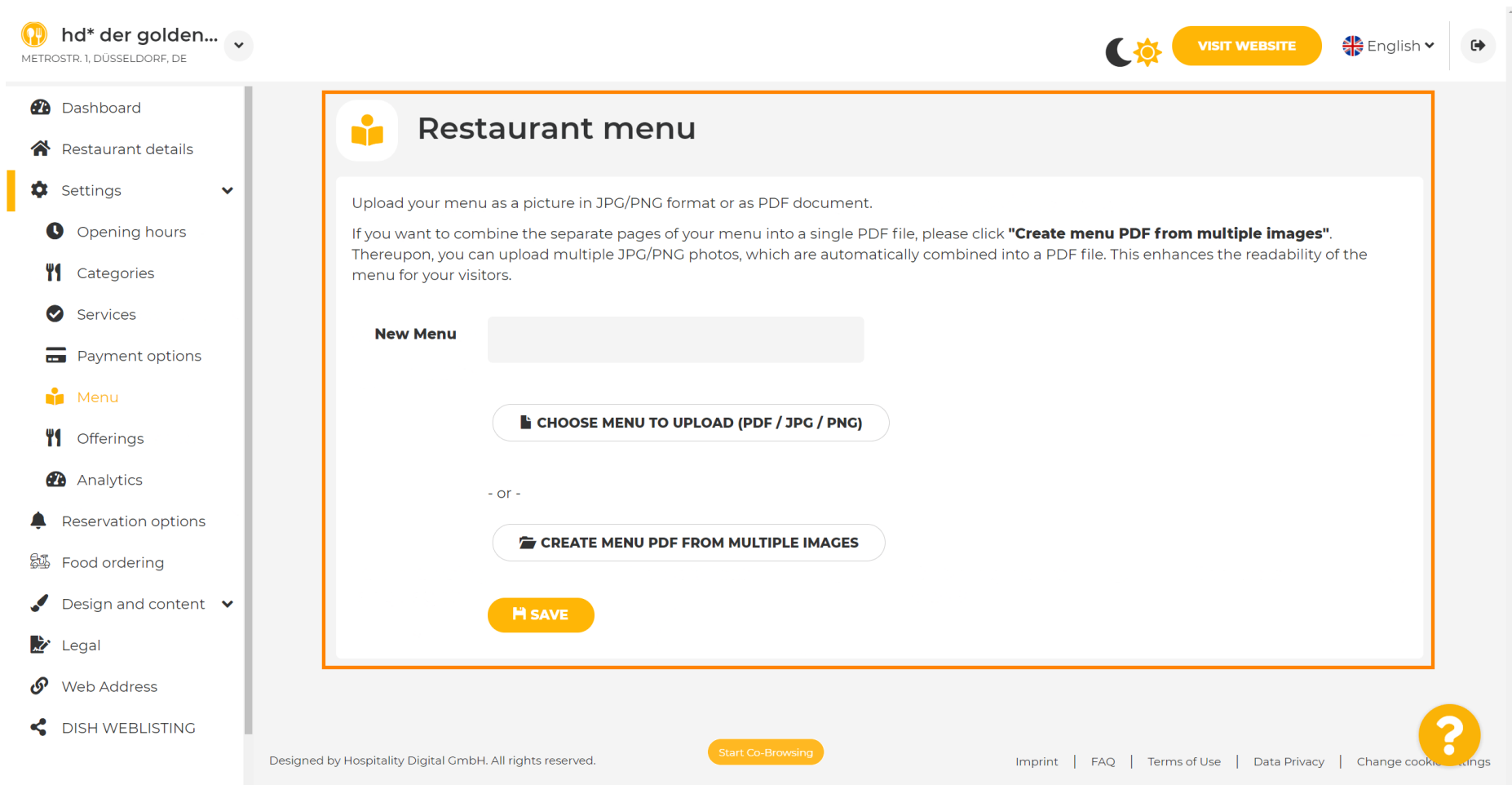

Contacts

0


+0.0%



Fügen Sie hier Ihr Menü hinzu oder ändern Sie es. Es kann als fertiges Menü hochgeladen werden oder Sie können eines erstellen, indem Sie mehrere Bilder hochladen. Hinweis: Unterstützte Formate sind PDF/JPG/PNG



hd* der golden...
METROSTR. 1, DÜSSELDORF, DE

VISIT WEBSITE English

Dashboard
Restaurant details
Settings
Opening hours
Categories
Services
Payment options
Menu
Offerings
Analytics
Reservation options
Food ordering
Design and content
Legal
Web Address
DISH WEBLISTING

Restaurant menu

Upload your menu as a picture in JPG/PNG format or as PDF document.

If you want to combine the separate pages of your menu into a single PDF file, please click **"Create menu PDF from multiple images"**. Thereupon, you can upload multiple JPG/PNG photos, which are automatically combined into a PDF file. This enhances the readability of the menu for your visitors.

New Menu

CHOOSE MENU TO UPLOAD (PDF / JPG / PNG)

- or -

CREATE MENU PDF FROM MULTIPLE IMAGES


SAVE



Designed by Hospitality Digital GmbH. All rights reserved. Start Co-Browsing


Imprint | FAQ | Terms of Use | Data Privacy | Change cookie settings




Benennen Sie hier Ihr Menü.


hd* der golden...
METROSTR. 1, DÜSSELDORF, DE



[VISIT WEBSITE](#)


English




- Dashboard
- Restaurant details
- Settings**
- Opening hours
- Categories
- Services
- Payment options
- Menu**
- Offerings
- Analytics
- Reservation options
- Food ordering
- Design and content
- Legal
- Web Address
- DISH WEBLISTING

Restaurant menu


Upload your menu as a picture in JPG/PNG format or as PDF document.


If you want to combine the separate pages of your menu into a single PDF file, please click **"Create menu PDF from multiple images"**. Thereupon, you can upload multiple JPG/PNG photos, which are automatically combined into a PDF file. This enhances the readability of the menu for your visitors.

New Menu


CHOOSE MENU TO UPLOAD (PDF / JPG / PNG)

- or -



CREATE MENU PDF FROM MULTIPLE IMAGES


SAVE

Designed by Hospitality Digital GmbH. All rights reserved.

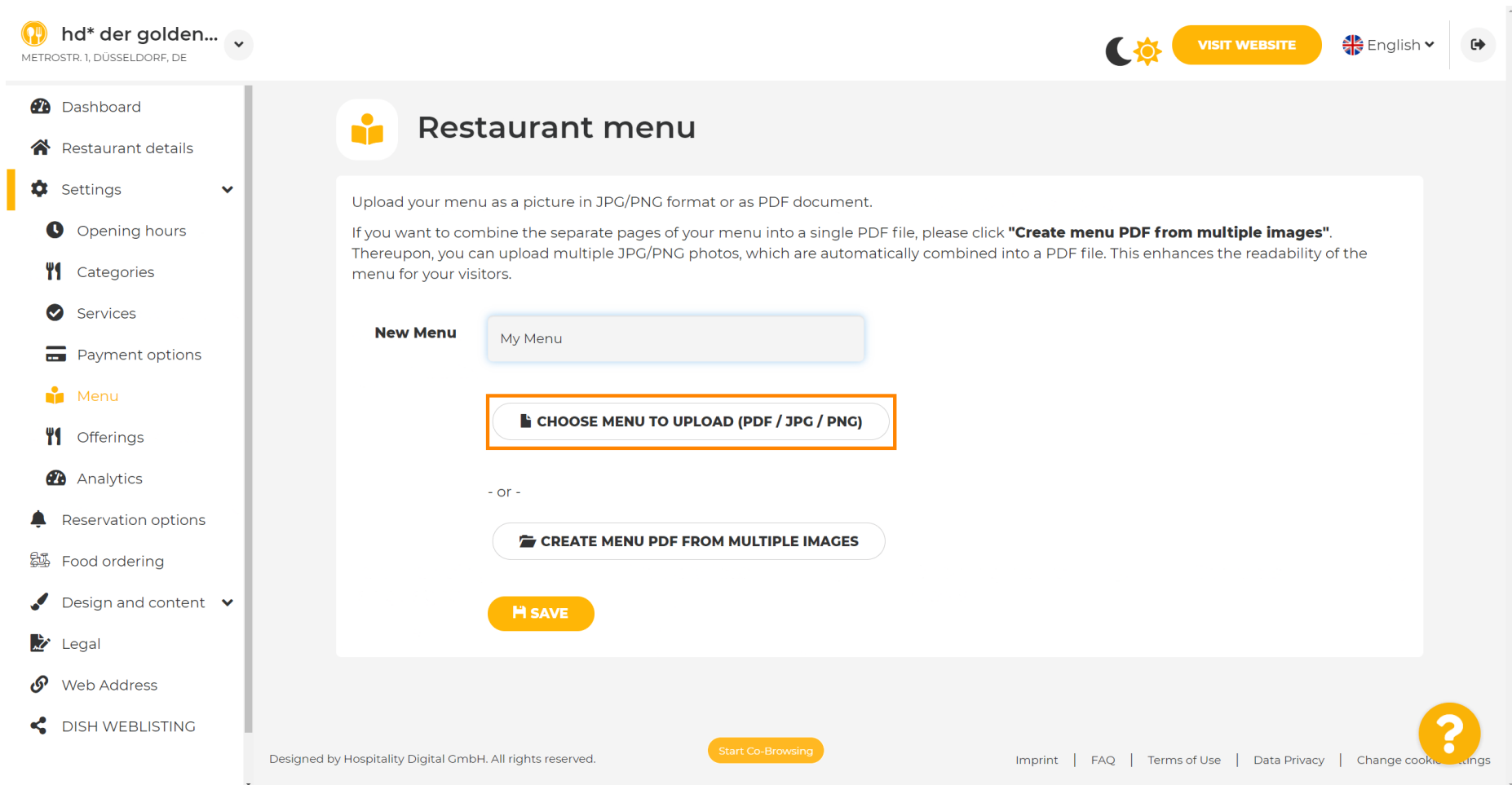
[Start Co-Browsing](#)

[Imprint](#) |
[FAQ](#) |
[Terms of Use](#) |
[Data Privacy](#) |
[Change cookie settings](#)



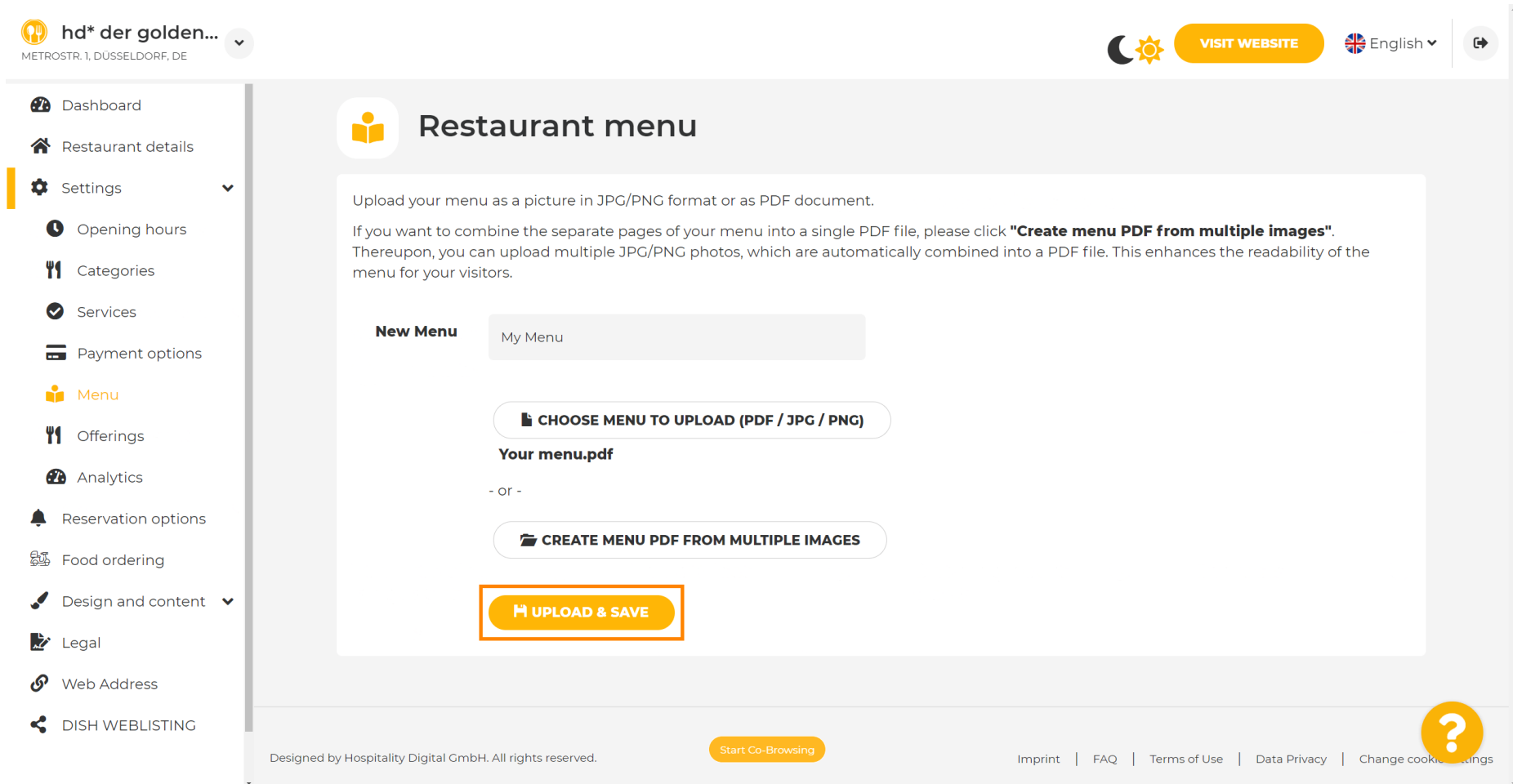


Klicken **Sie zum Hochladen auf Menü auswählen**, wenn Sie bereits eine Datei Ihres vollständigen Menüs haben.



The screenshot shows the DISH website interface for managing a restaurant menu. The top navigation bar includes the user profile 'hd* der golden...' with a dropdown arrow, a 'VISIT WEBSITE' button, and a language selector set to 'English'. The left sidebar contains a list of menu management options: Dashboard, Restaurant details, Settings (highlighted with an orange bar), Opening hours, Categories, Services, Payment options, Menu (highlighted with an orange bar), Offerings, Analytics, Reservation options, Food ordering, Design and content, Legal, Web Address, and DISH WEBLISTING. The main content area is titled 'Restaurant menu' and contains instructions for uploading a menu. It features a 'New Menu' section with a text input field containing 'My Menu'. Below this, there are two buttons: 'CHOOSE MENU TO UPLOAD (PDF / JPG / PNG)' (highlighted with an orange border) and 'CREATE MENU PDF FROM MULTIPLE IMAGES'. A 'SAVE' button is located at the bottom of the main content area. The footer includes the text 'Designed by Hospitality Digital GmbH. All rights reserved.', a 'Start Co-Browsing' button, and links for Imprint, FAQ, Terms of Use, Data Privacy, and Change cookie settings. A help icon (question mark) is visible in the bottom right corner.


Sobald der Upload abgeschlossen ist, klicken Sie auf **Upload & Save**.






The screenshot shows the DISH website interface for managing a restaurant menu. The top navigation bar includes the restaurant name "hd* der golden...", location "METROSTR. 1, DÜSSELDORF, DE", a "VISIT WEBSITE" button, and a language selector set to "English". A sidebar on the left lists various management options: Dashboard, Restaurant details, Settings (highlighted), Opening hours, Categories, Services, Payment options, Menu, Offerings, Analytics, Reservation options, Food ordering, Design and content, Legal, Web Address, and DISH WEBLISTING. The main content area is titled "Restaurant menu" and contains instructions for uploading a menu as a picture or PDF. It features a "New Menu" section with a text input field containing "My Menu". Below this are two buttons: "CHOOSE MENU TO UPLOAD (PDF / JPG / PNG)" and "CREATE MENU PDF FROM MULTIPLE IMAGES". At the bottom of the main content area is a prominent orange button labeled "UPLOAD & SAVE", which is highlighted with a red rectangle. The footer includes the text "Designed by Hospitality Digital GmbH. All rights reserved.", a "Start Co-Browsing" button, and links for Imprint, FAQ, Terms of Use, Data Privacy, and Change cookie settings. A yellow question mark icon is located in the bottom right corner of the interface.




Das hochgeladene Menü wird hier angezeigt.


hd* der golden...
METROSTR. 1, DÜSSELDORF, DE



[VISIT WEBSITE](#)


 English



- Dashboard
- Restaurant details
- Settings**
- Opening hours
- Categories
- Services
- Payment options
- Menu**
- Offerings
- Analytics
- Reservation options
- Food ordering
- Design and content
- Legal
- Web Address
- DISH WEBLISTING

Restaurant menu

Upload your menu as a picture in JPG/PNG format or as PDF document.

If you want to combine the separate pages of your menu into a single PDF file, please click **"Create menu PDF from multiple images"**. Thereupon, you can upload multiple JPG/PNG photos, which are automatically combined into a PDF file. This enhances the readability of the menu for your visitors.

Menu


My Menu

Document


My Menu.pdf


✕ REMOVE

New Menu



 CHOOSE MENU TO UPLOAD (PDF / JPG / PNG)

- or -


 CREATE MENU PDF FROM MULTIPLE IMAGES


 SAVE

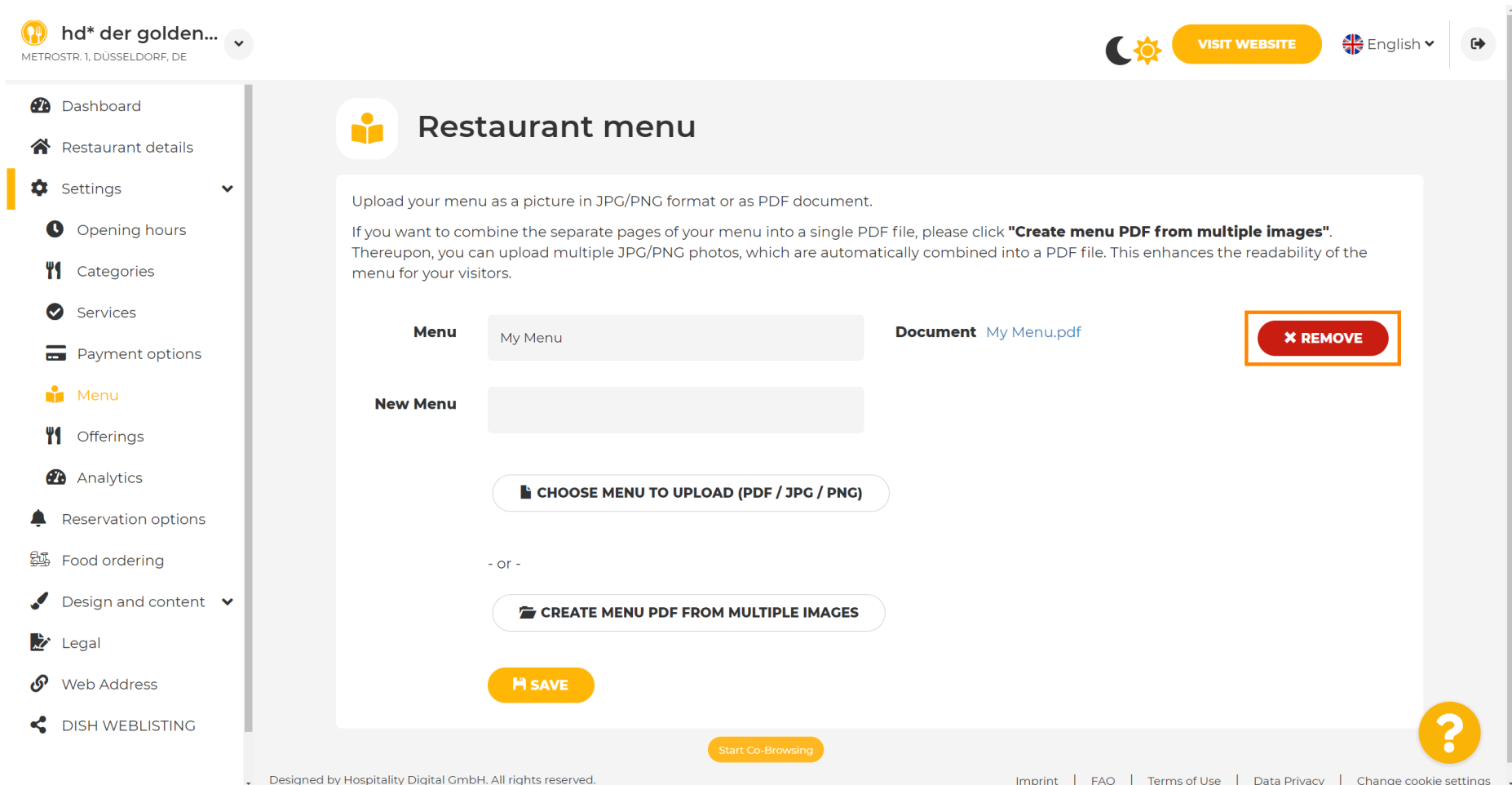
[Start Co-Browsing](#)



Designed by Hospitality Digital GmbH. All rights reserved.
 [Imprint](#)
[FAQ](#)
[Terms of Use](#)
[Data Privacy](#)
[Change cookie settings](#)



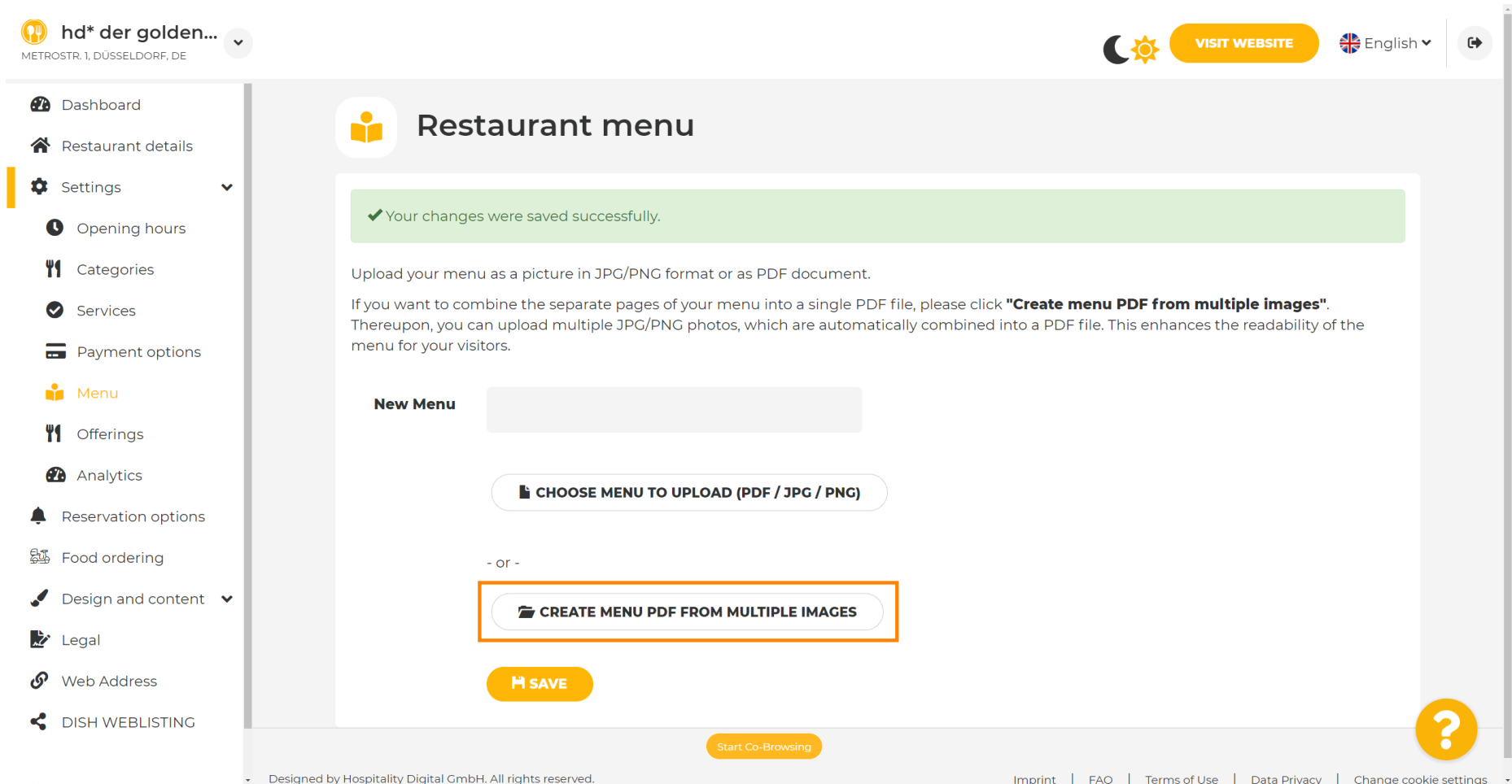
Wenn Ihr Menü nicht mehr aktuell ist und Sie es löschen möchten, klicken Sie auf **Entfernen**.



The screenshot shows the 'Restaurant menu' management page in the DISH system. The left sidebar contains navigation options: Dashboard, Restaurant details, Settings (highlighted), Opening hours, Categories, Services, Payment options, Menu, Offerings, Analytics, Reservation options, Food ordering, Design and content, Legal, Web Address, and DISH WEBLISTING. The main content area is titled 'Restaurant menu' and includes instructions on how to upload a menu as a picture or PDF. It shows a current menu named 'My Menu' with a 'REMOVE' button highlighted by an orange box. Below this, there are buttons to 'CHOOSE MENU TO UPLOAD (PDF / JPG / PNG)' and 'CREATE MENU PDF FROM MULTIPLE IMAGES'. A 'SAVE' button is at the bottom. The footer contains copyright information, a 'Start Co-Browsing' button, and links for Imprint, FAQ, Terms of Use, Data Privacy, and Change cookie settings.



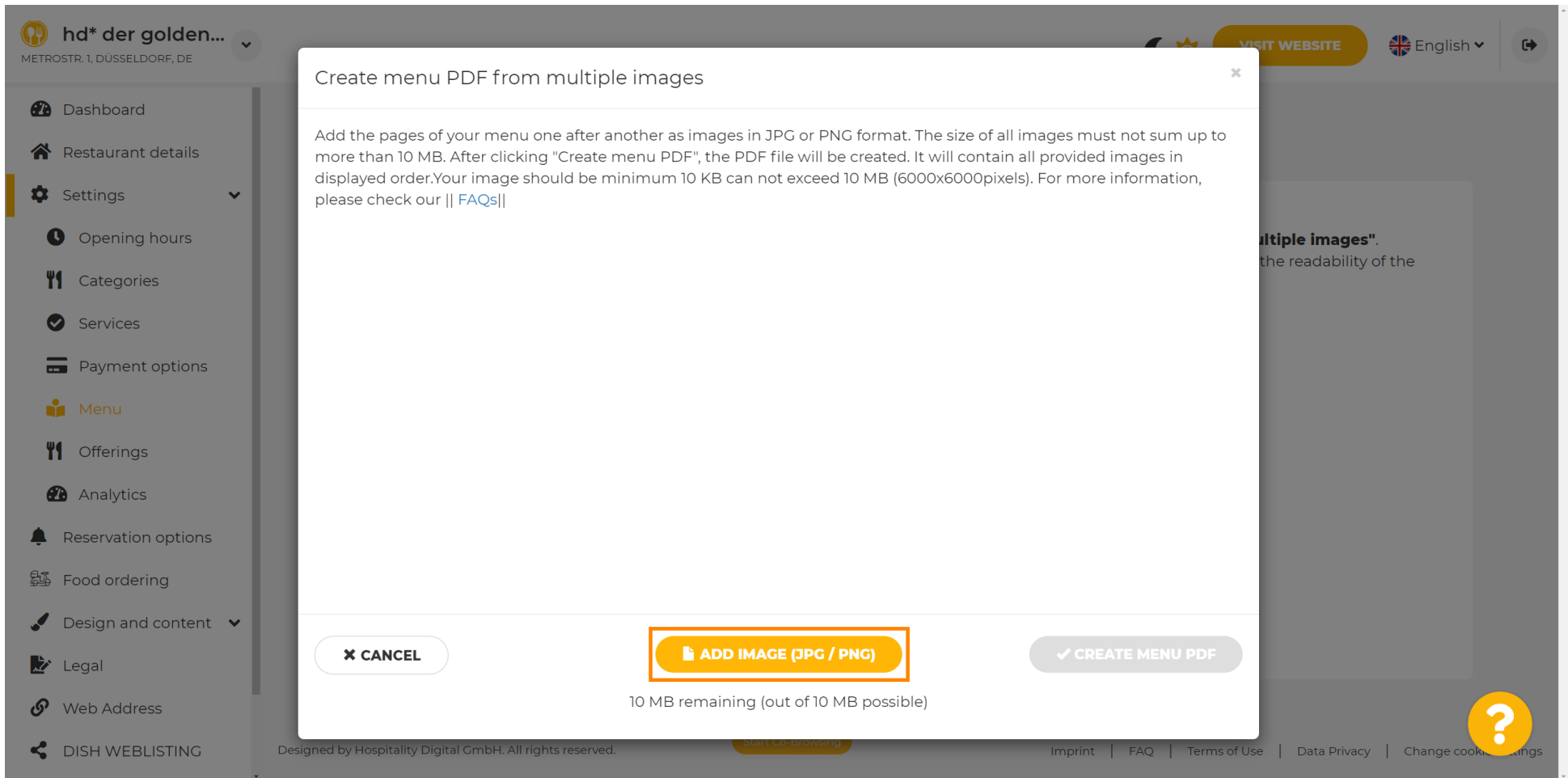
Um ein mehrseitiges Menü hochzuladen, klicken Sie auf **Menü-PDF aus mehreren Bildern erstellen**.



The screenshot shows the 'Restaurant menu' management interface. On the left is a sidebar with navigation options: Dashboard, Restaurant details, Settings (highlighted), Opening hours, Categories, Services, Payment options, Menu, Offerings, Analytics, Reservation options, Food ordering, Design and content, Legal, Web Address, and DISH WEBLISTING. The main content area is titled 'Restaurant menu' and features a green success message: 'Your changes were saved successfully.' Below this, instructions state: 'Upload your menu as a picture in JPG/PNG format or as PDF document. If you want to combine the separate pages of your menu into a single PDF file, please click "Create menu PDF from multiple images". Thereupon, you can upload multiple JPG/PNG photos, which are automatically combined into a PDF file. This enhances the readability of the menu for your visitors.'

The interface includes a 'New Menu' section with a 'CHOOSE MENU TO UPLOAD (PDF / JPG / PNG)' button. Below this, separated by '- or -', is a button labeled 'CREATE MENU PDF FROM MULTIPLE IMAGES', which is highlighted with an orange border. At the bottom of this section is a yellow 'SAVE' button. The footer contains the text 'Designed by Hospitality Digital GmbH. All rights reserved.' and links for Imprint, FAQ, Terms of Use, Data Privacy, and Change cookie settings. A 'Start Co-Browsing' button is also present in the bottom right corner.

Klicken Sie auf **Bild hinzufügen**, um Teile Ihres Menüs hochzuladen.



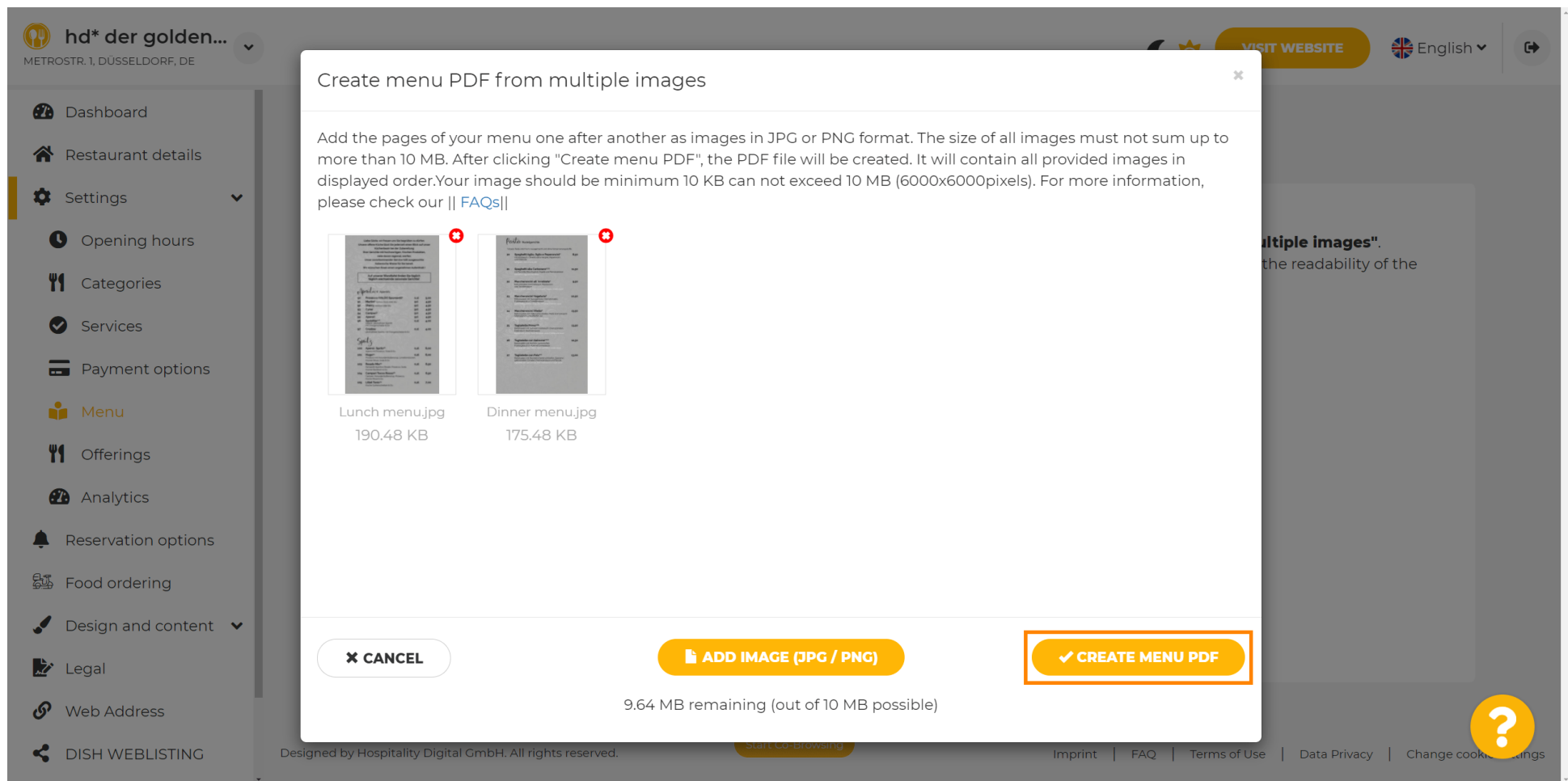
The screenshot shows the DISH website management interface. On the left is a sidebar menu with options: Dashboard, Restaurant details, Settings (expanded), Opening hours, Categories, Services, Payment options, Menu, Offerings, Analytics, Reservation options, Food ordering, Design and content (expanded), Legal, Web Address, and DISH WEBLISTING. The main content area displays a dialog box titled "Create menu PDF from multiple images". The dialog contains the following text:

Add the pages of your menu one after another as images in JPG or PNG format. The size of all images must not sum up to more than 10 MB. After clicking "Create menu PDF", the PDF file will be created. It will contain all provided images in displayed order. Your image should be minimum 10 KB can not exceed 10 MB (6000x6000pixels). For more information, please check our [FAQs](#)

At the bottom of the dialog, there are three buttons: "X CANCEL", "ADD IMAGE (JPG / PNG)" (highlighted with an orange border), and "✓ CREATE MENU PDF". Below the buttons, it states "10 MB remaining (out of 10 MB possible)". The background shows the website header with the logo "hd* der golden...", a "VISIT WEBSITE" button, and a language selector set to "English". A yellow question mark icon is visible in the bottom right corner of the interface.






Nachdem Sie alle Teile hochgeladen haben, klicken Sie auf **Menü-PDF erstellen**, um den Vorgang abzuschließen.





The screenshot shows the DISH website interface with a sidebar menu on the left and a main content area. The sidebar menu includes options like Dashboard, Restaurant details, Settings, Opening hours, Categories, Services, Payment options, Menu, Offerings, Analytics, Reservation options, Food ordering, Design and content, Legal, Web Address, and DISH WEBLISTING. The 'Menu' option is highlighted. In the main content area, a dialog box titled 'Create menu PDF from multiple images' is open. The dialog box contains instructions: 'Add the pages of your menu one after another as images in JPG or PNG format. The size of all images must not sum up to more than 10 MB. After clicking "Create menu PDF", the PDF file will be created. It will contain all provided images in displayed order. Your image should be minimum 10 KB can not exceed 10 MB (6000x6000pixels). For more information, please check our [FAQs](#).' Below the instructions, two menu images are displayed: 'Lunch menu.jpg' (190.48 KB) and 'Dinner menu.jpg' (175.48 KB). At the bottom of the dialog box, there are three buttons: 'X CANCEL', 'ADD IMAGE (JPG / PNG)', and 'CREATE MENU PDF'. Below the buttons, it says '9.64 MB remaining (out of 10 MB possible)'. The background shows the website header with the logo 'hd* der golden...' and a 'VISIT WEBSITE' button. The footer includes 'Designed by Hospitality Digital GmbH. All rights reserved.' and links for Imprint, FAQ, Terms of Use, Data Privacy, and Change cookies settings.

Klicken Sie auf **Speichern**, um Ihre Änderungen zu bestätigen.


hd* der golden...
METROSTR. 1, DÜSSELDORF, DE



[VISIT WEBSITE](#)


 English



- Dashboard
- Restaurant details
- Settings**
- Opening hours
- Categories
- Services
- Payment options
- Menu**
- Offerings
- Analytics
- Reservation options
- Food ordering
- Design and content
- Legal
- Web Address
- DISH WEBLISTING

Restaurant menu

Upload your menu as a picture in JPG/PNG format or as PDF document.


If you want to combine the separate pages of your menu into a single PDF file, please click **"Create menu PDF from multiple images"**. Thereupon, you can upload multiple JPG/PNG photos, which are automatically combined into a PDF file. This enhances the readability of the menu for your visitors.

Menu


Document [Menu-1.pdf](#)


✕ REMOVE

New Menu



CHOOSE MENU TO UPLOAD (PDF / JPG / PNG)

- or -


CREATE MENU PDF FROM MULTIPLE IMAGES

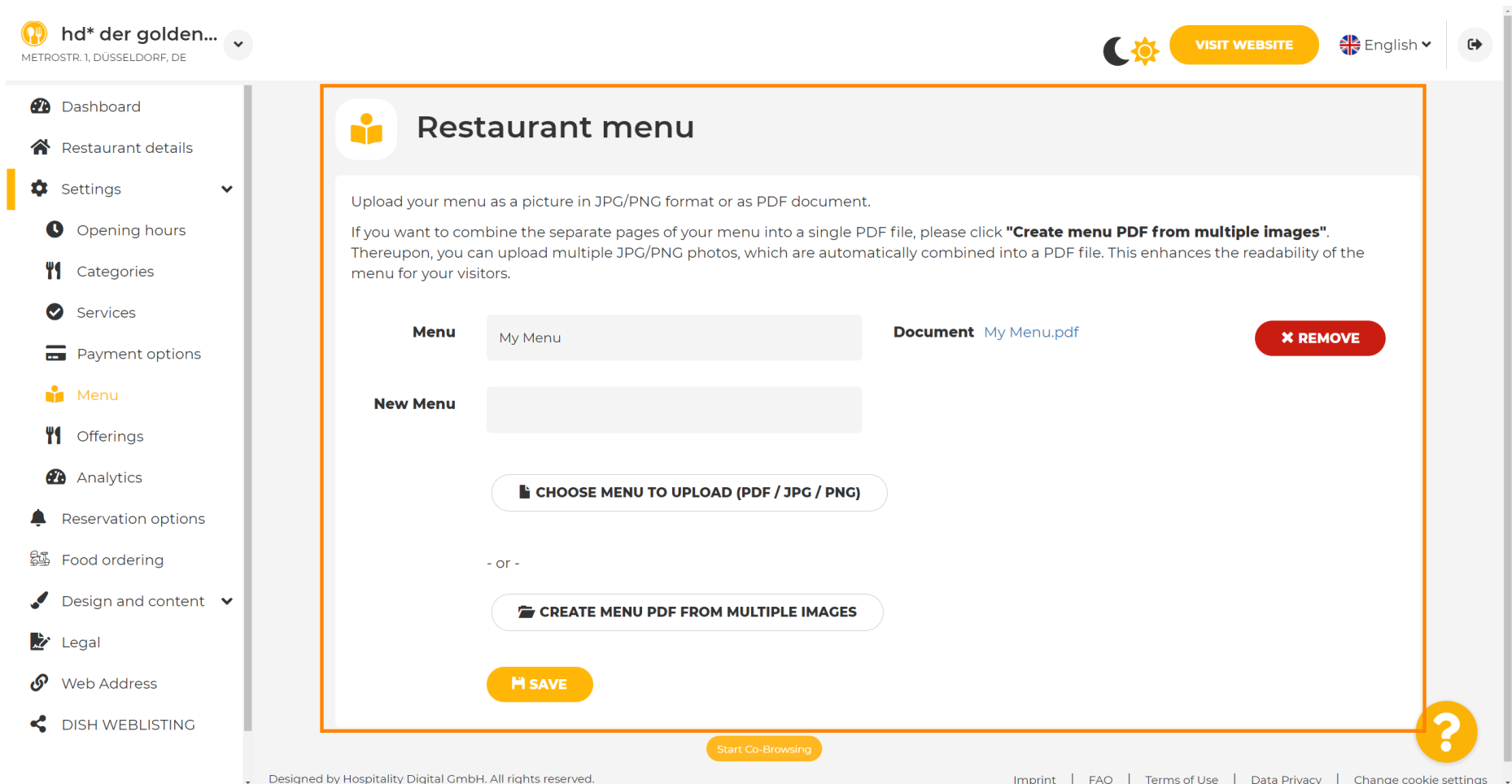

SAVE

[Start Co-Browsing](#)





Das ist es. Sie haben erfolgreich ein Menü hochgeladen und geändert. Es ist jetzt öffentlich auf Ihrer Website verfügbar.



hd* der golden...
METROSTR. 1, DÜSSELDORF, DE

VISIT WEBSITE English

Restaurant menu

Upload your menu as a picture in JPG/PNG format or as PDF document.

If you want to combine the separate pages of your menu into a single PDF file, please click **"Create menu PDF from multiple images"**. Thereupon, you can upload multiple JPG/PNG photos, which are automatically combined into a PDF file. This enhances the readability of the menu for your visitors.

Menu My Menu **Document** My Menu.pdf **REMOVE**

New Menu

CHOOSE MENU TO UPLOAD (PDF / JPG / PNG)

- or -

CREATE MENU PDF FROM MULTIPLE IMAGES

SAVE

Start Co-Browsing

Designed by Hospitality Digital GmbH. All rights reserved. Imprint | FAQ | Terms of Use | Data Privacy | Change cookie settings