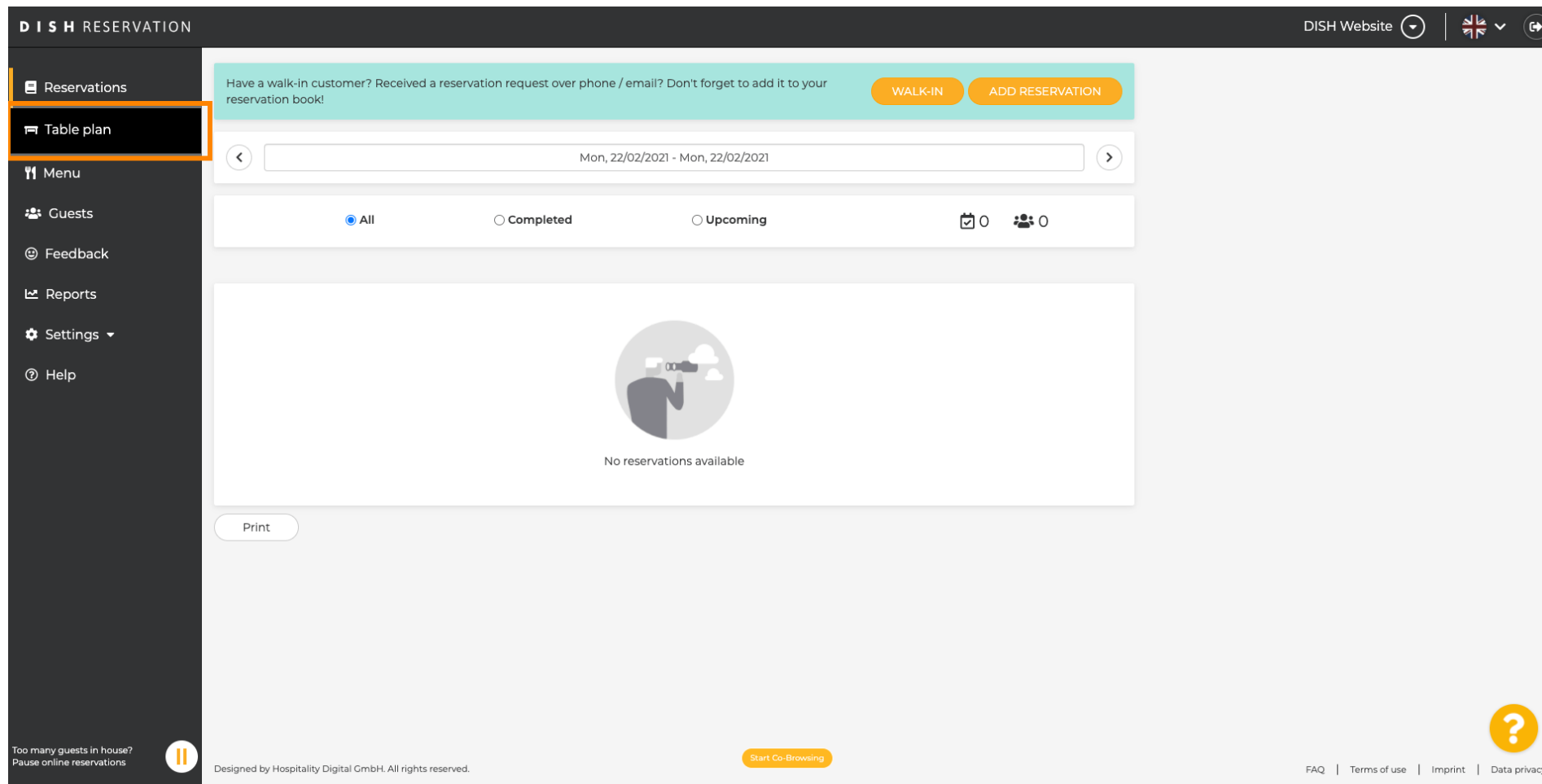


Po prihlásení do svojho účtu rezervácie DISH kliknite na **plán stolov**.



DISH RESERVATION

DISH Website

Reservations

Table plan

Menu

Guests

Feedback

Reports

Settings

Help

Have a walk-in customer? Received a reservation request over phone / email? Don't forget to add it to your reservation book!

WALK-IN

ADD RESERVATION

Mon, 22/02/2021 - Mon, 22/02/2021

All

Completed

Upcoming

0

0

No reservations available

Print

Too many guests in house? Pause online reservations

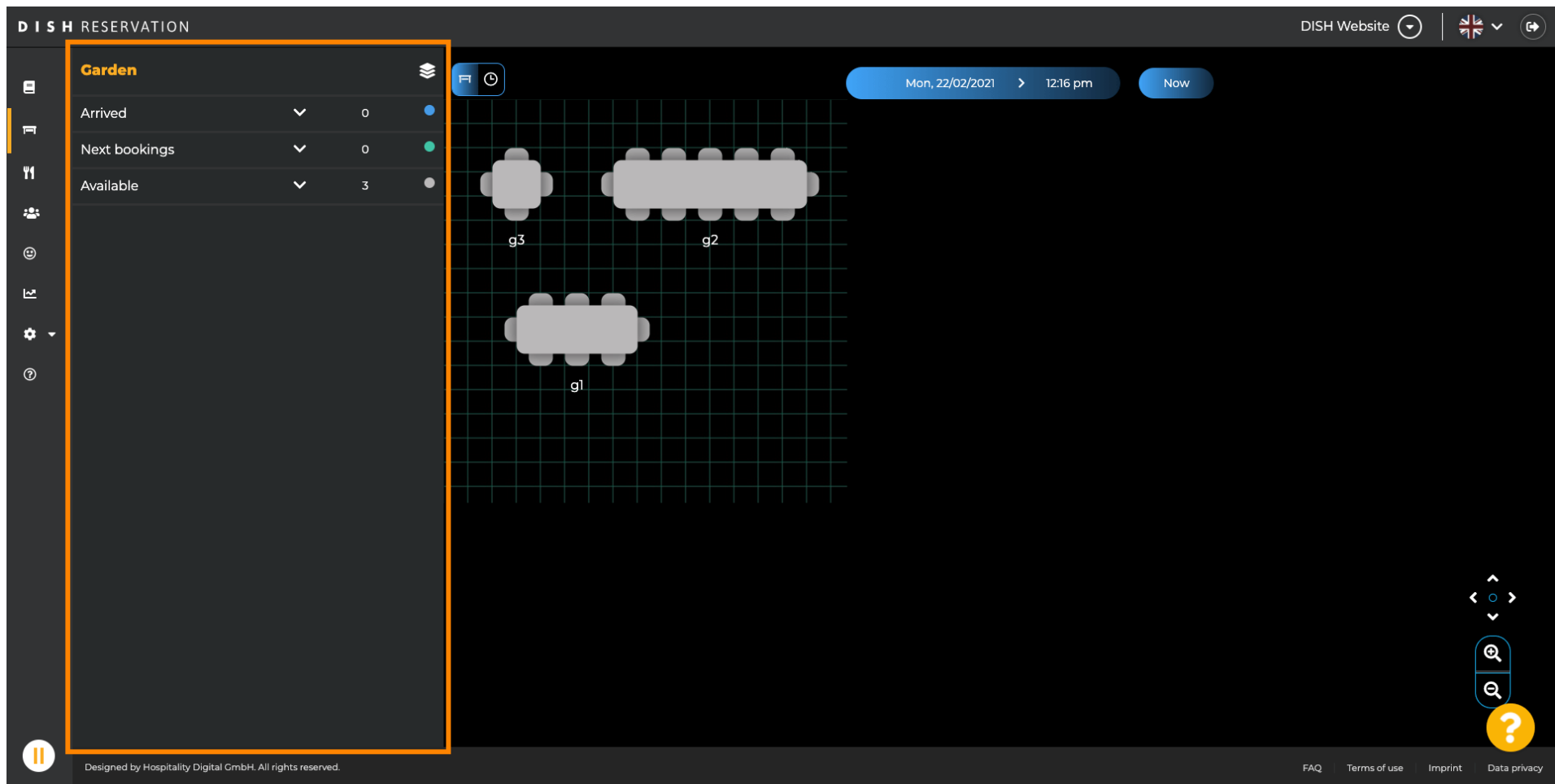
Start Co-Browsing

Designed by Hospitality Digital GmbH. All rights reserved.




FAQ | Terms of use | Imprint | Data privacy







Potom uvidíte naposledy upravenú oblasť plánu tabuľky.



**DISH RESERVATION**

DISH Website   

**Garden** 

Arrived	▼	0	
Next bookings	▼	0	
Available	▼	3	

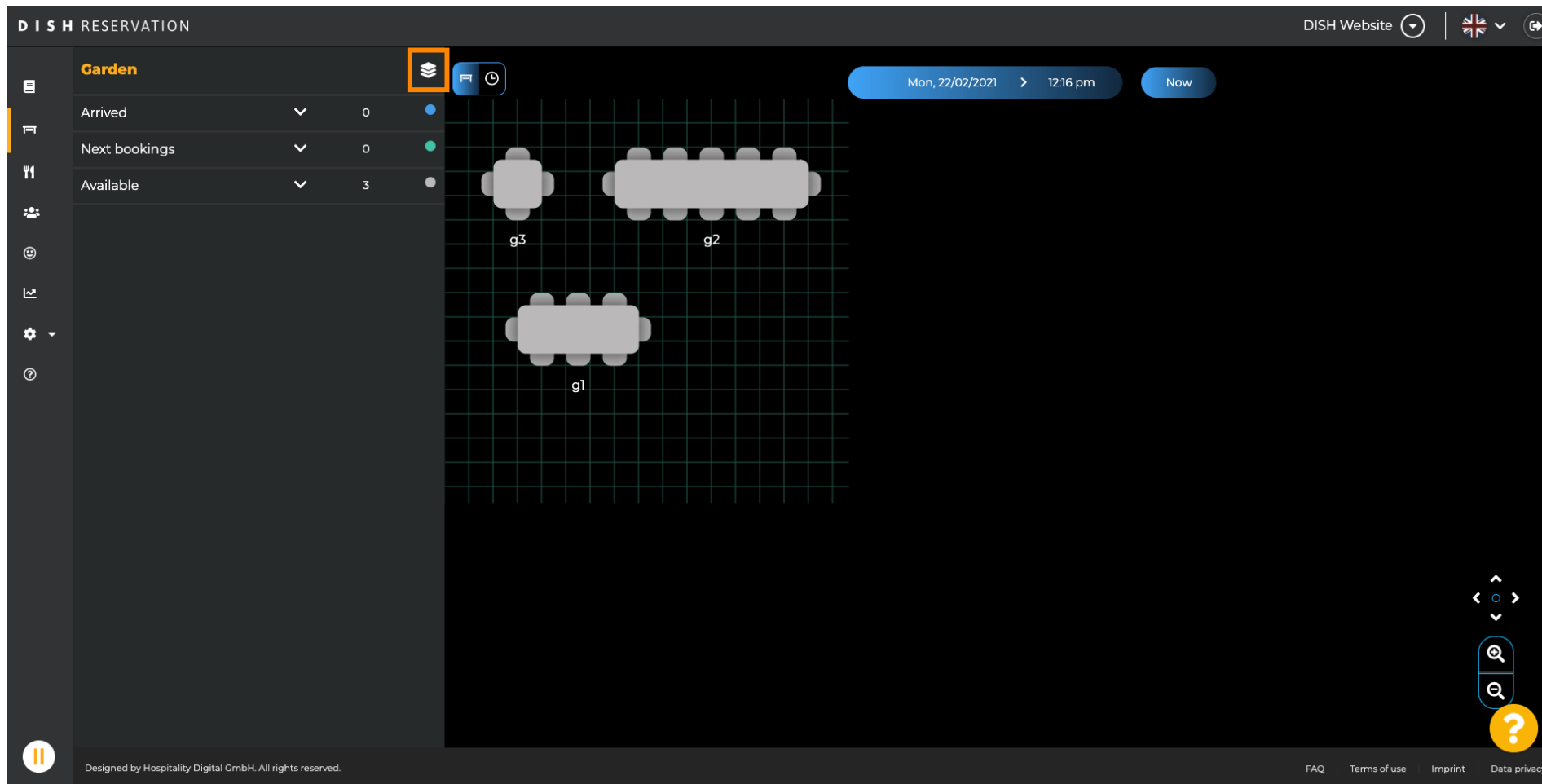
Mon, 22/02/2021 > 12:16 pm Now

g3 g2 g1




Designed by Hospitality Digital GmbH. All rights reserved.




FAQ Terms of use Imprint Data privacy




 Ak chcete vybrať inú oblasť, kliknite na **ikonu oblasti**.



**DISH RESERVATION**

DISH Website   

**Garden**   

Category	Count	Status
Arrived	0	
Next bookings	0	
Available	3	

Mon, 22/02/2021 > 12:16 pm Now

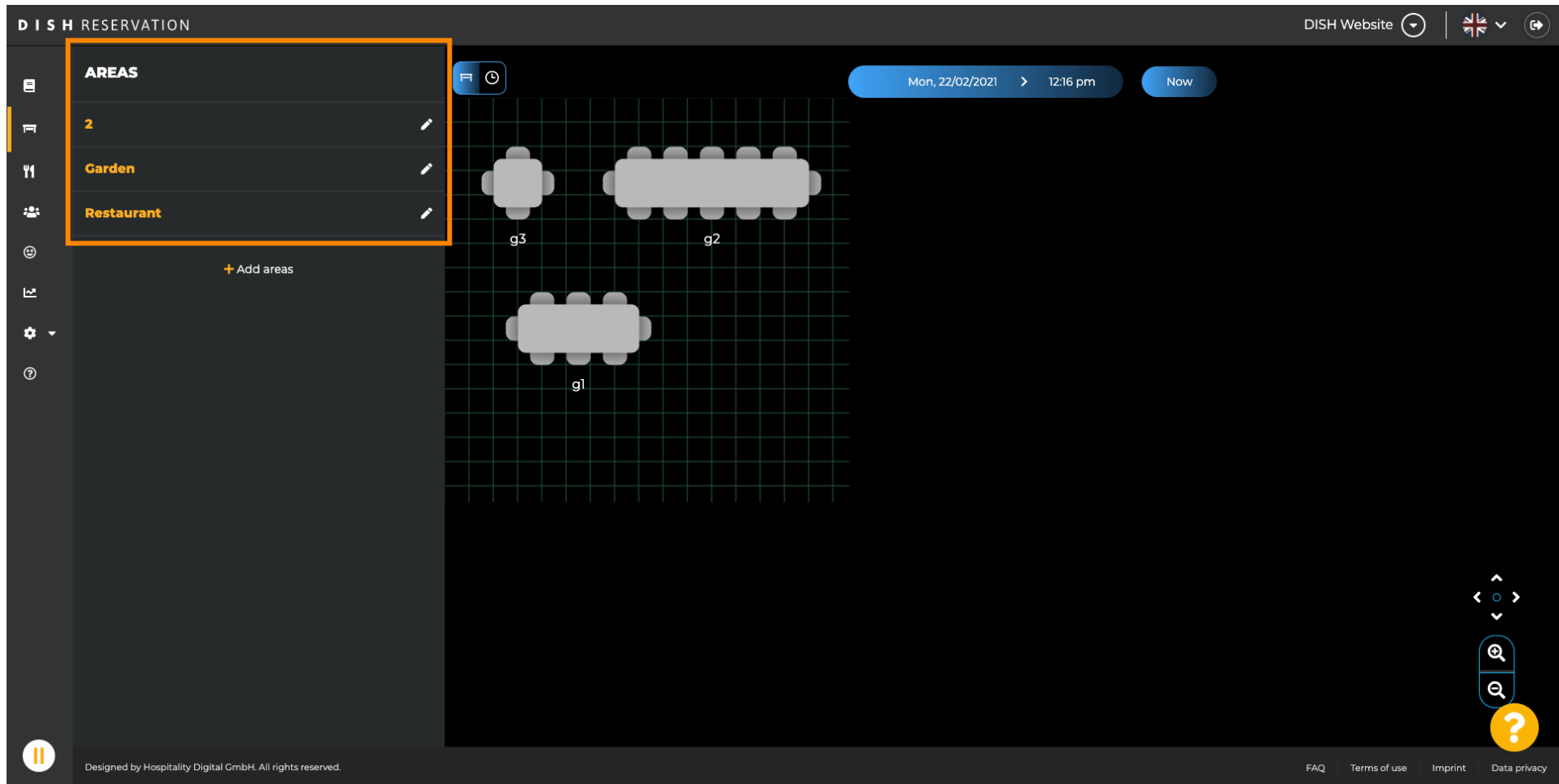
g3 g2 g1

Designed by Hospitality Digital GmbH. All rights reserved.

FAQ Terms of use Imprint Data privacy

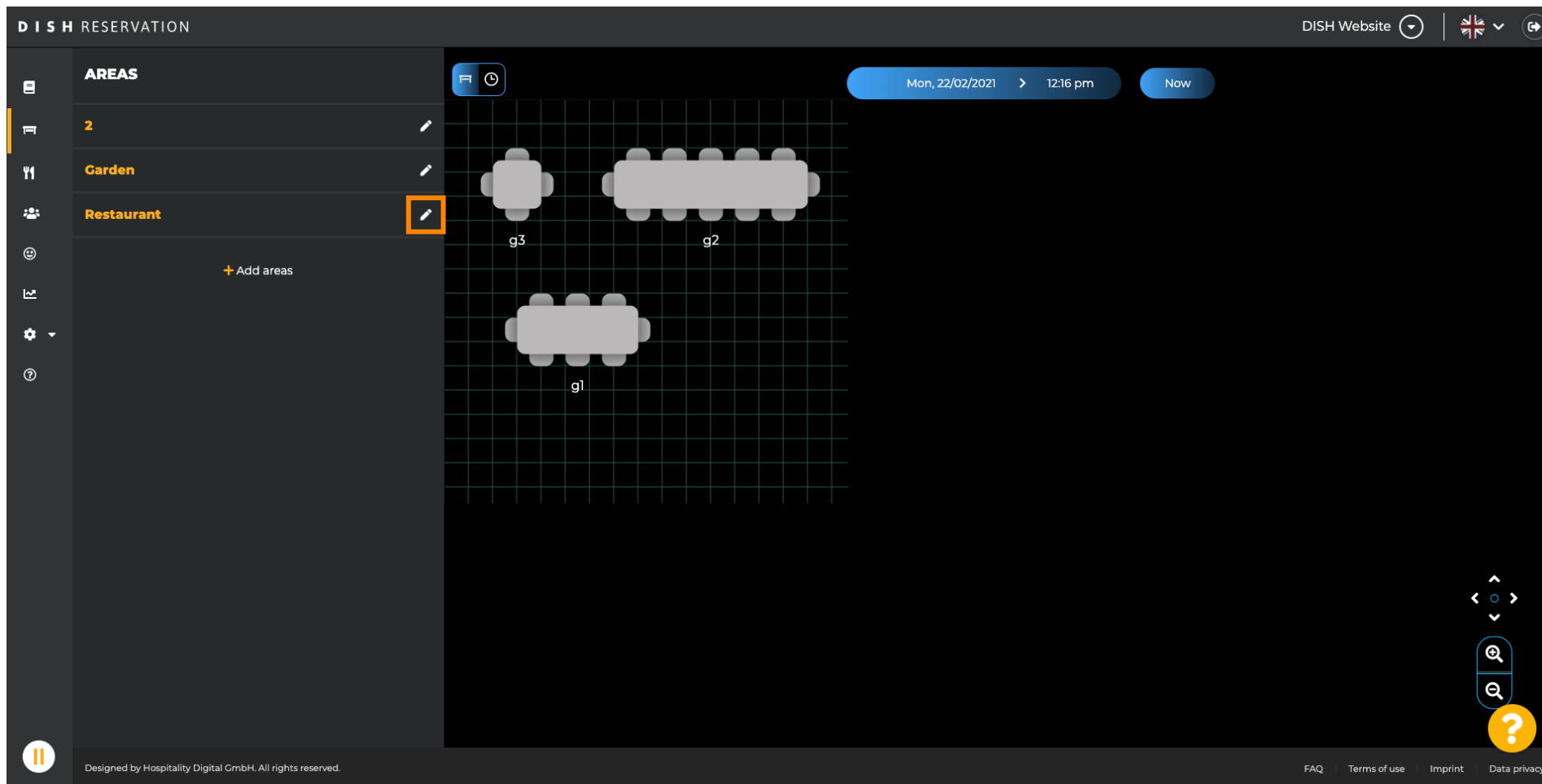


Teraz budú uvedené všetky vaše oblasti.



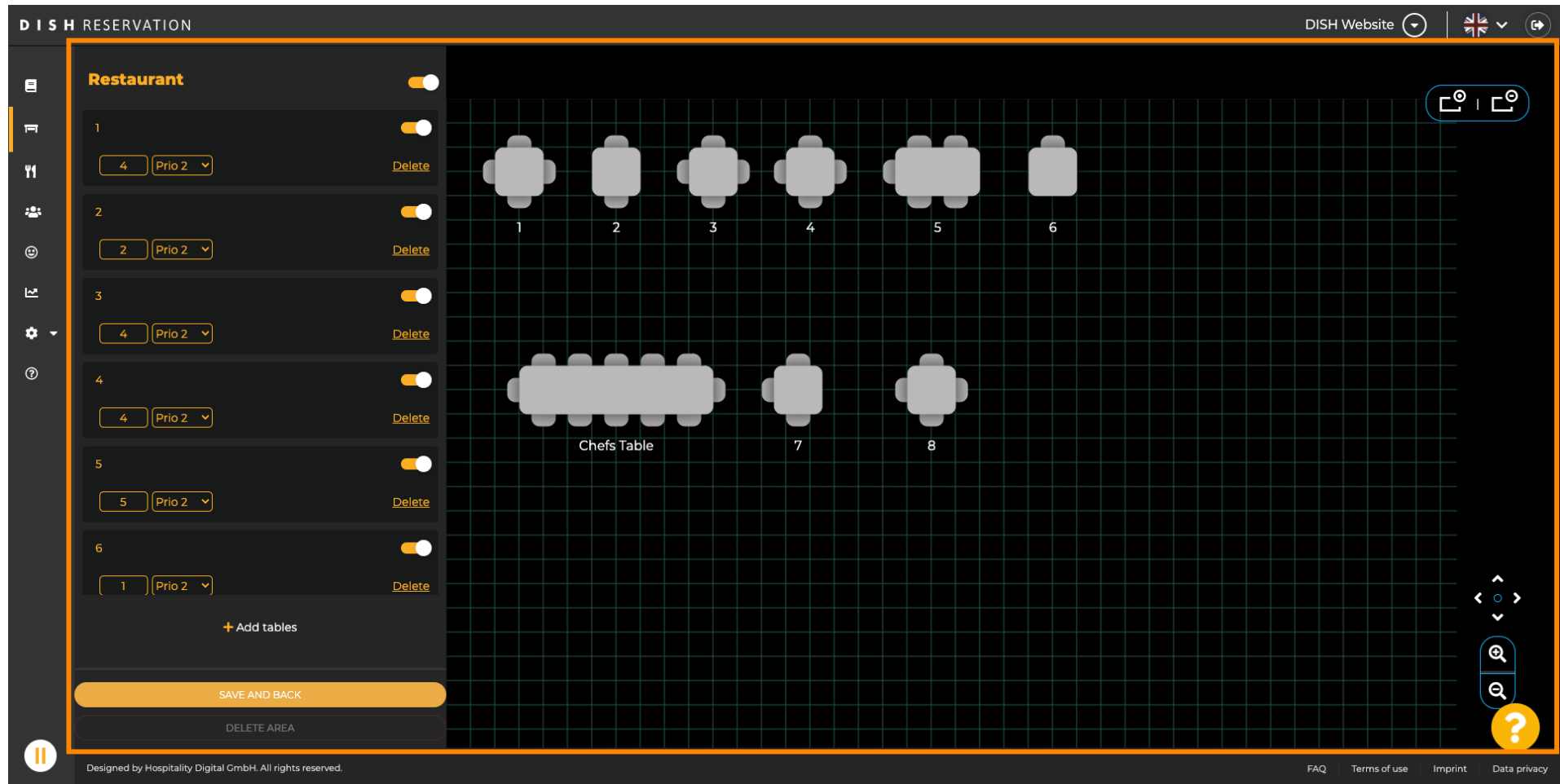
The screenshot displays the DISH RESERVATION web application. On the left, a sidebar contains a list of areas: '2', 'Garden', and 'Restaurant', each with an edit icon. Below this list is a '+ Add areas' button. The main area shows a grid-based table layout with three tables labeled 'g1', 'g2', and 'g3'. The top right of the interface includes a date and time selector set to 'Mon, 22/02/2021' at '12:16 pm', and a 'Now' button. The bottom right corner features navigation controls and a help icon. The footer contains the text 'Designed by Hospitality Digital GmbH. All rights reserved.' and links for 'FAQ', 'Terms of use', 'Imprint', and 'Data privacy'.

 Kliknutím na ikonu ceruzky vyberte oblasť, ktorú chcete upraviť .





Teraz sa zobrazí oblasť, ktorú ste vybrali.



**DISH RESERVATION**

DISH Website

**Restaurant**

1  Prio 2 [Delete](#)

2  Prio 2 [Delete](#)

3  Prio 2 [Delete](#)

4  Prio 2 [Delete](#)

5  Prio 2 [Delete](#)

6  Prio 2 [Delete](#)

[+ Add tables](#)

[SAVE AND BACK](#)

[DELETE AREA](#)

Chefs Table

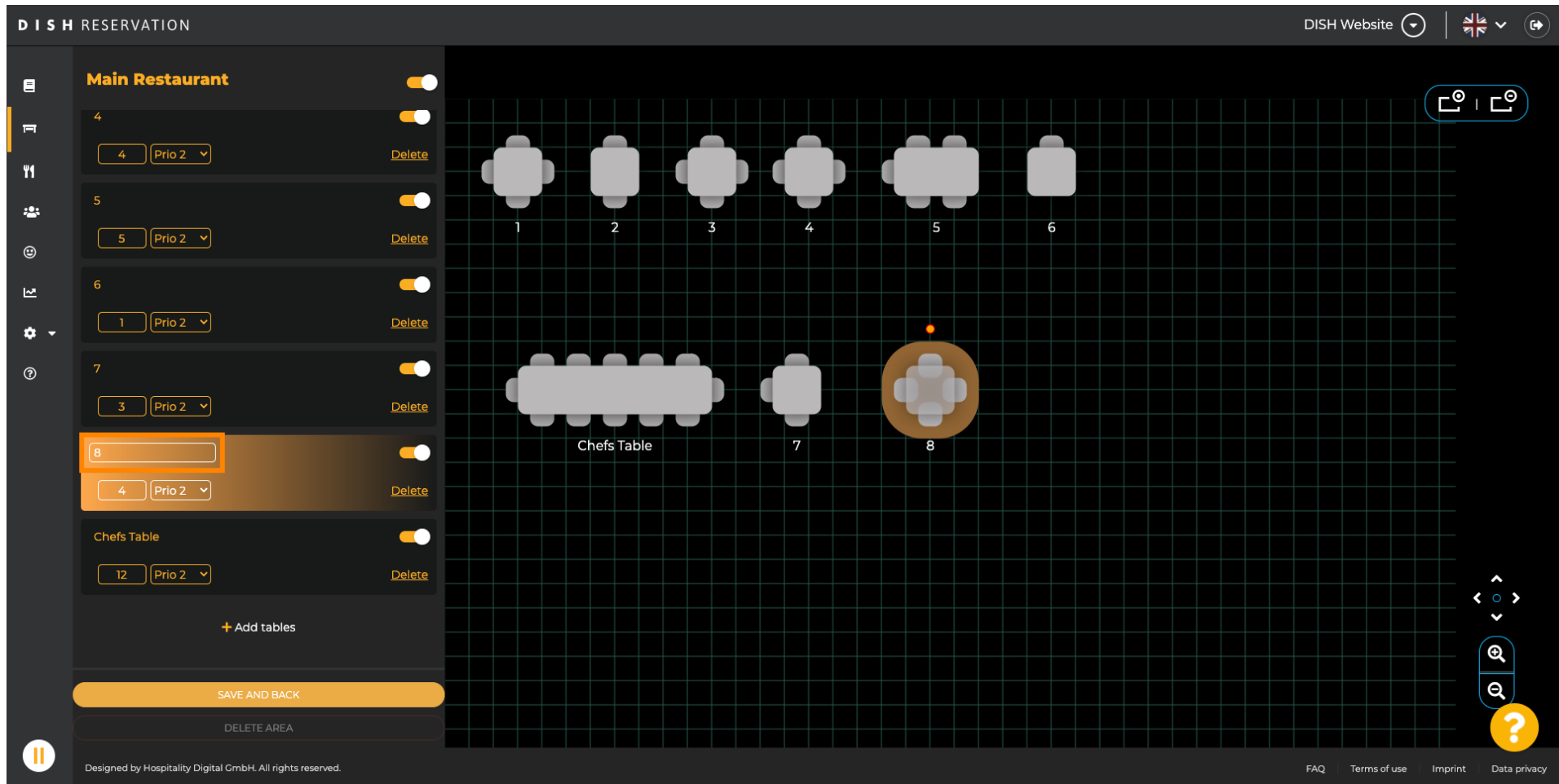
7 8

Designed by Hospitality Digital GmbH. All rights reserved.

FAQ Terms of use Imprint Data privacy



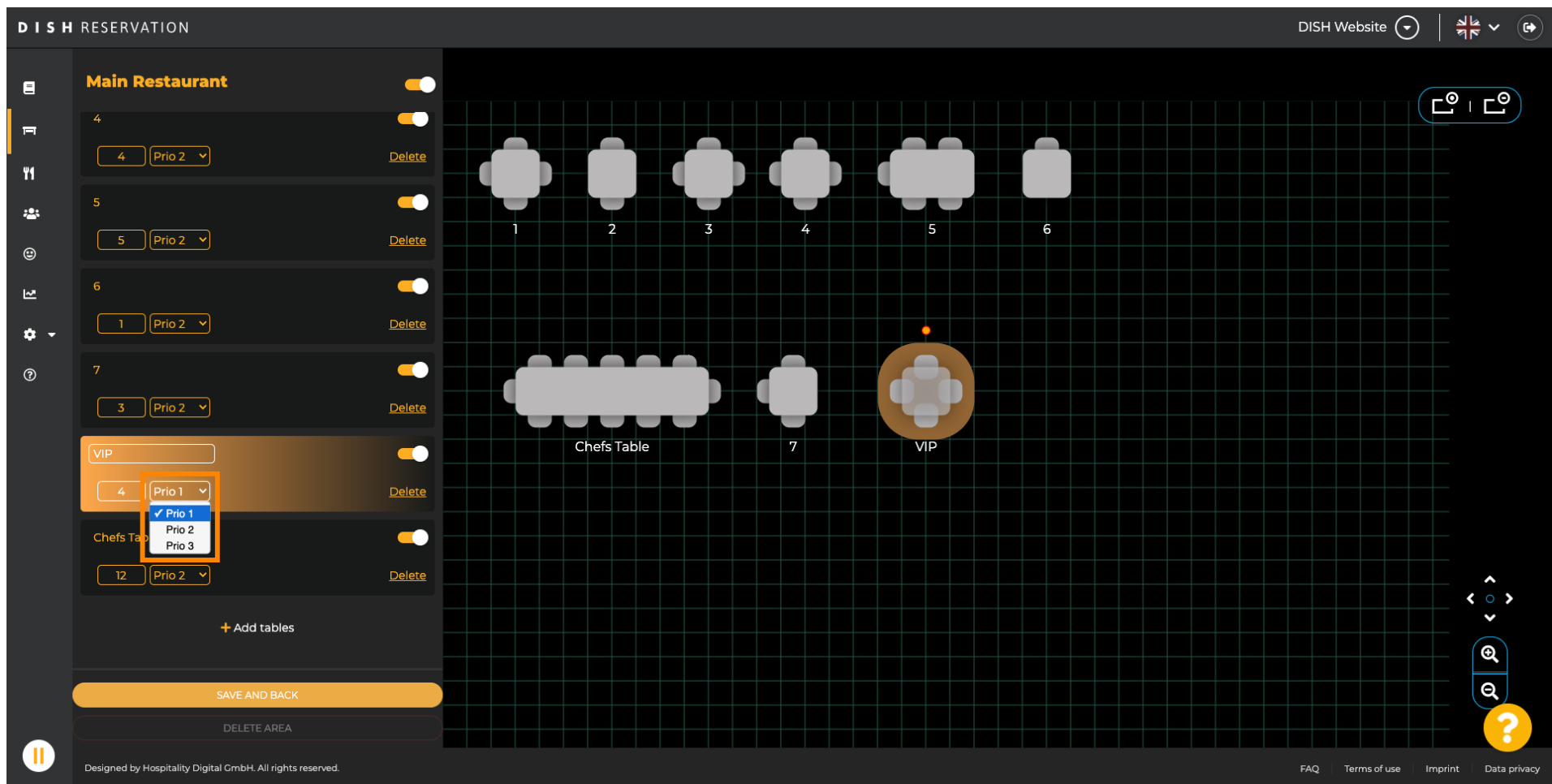
Ak chcete zmeniť **názov** tabuľky, zadajte nový názov do horného poľa vybranej tabuľky.



The screenshot displays the DISH RESERVATION interface. On the left, a sidebar lists tables for the 'Main Restaurant'. Table 8 is selected, highlighted with an orange border, and its name field is active. The table plan on the right shows a grid of tables, with table 8 highlighted in orange. The interface includes a top navigation bar with 'DISH RESERVATION' and 'DISH Website' dropdowns. The bottom of the sidebar features a 'SAVE AND BACK' button and a 'DELETE AREA' button. The footer contains copyright information and links to FAQ, Terms of use, Imprint, and Data privacy.



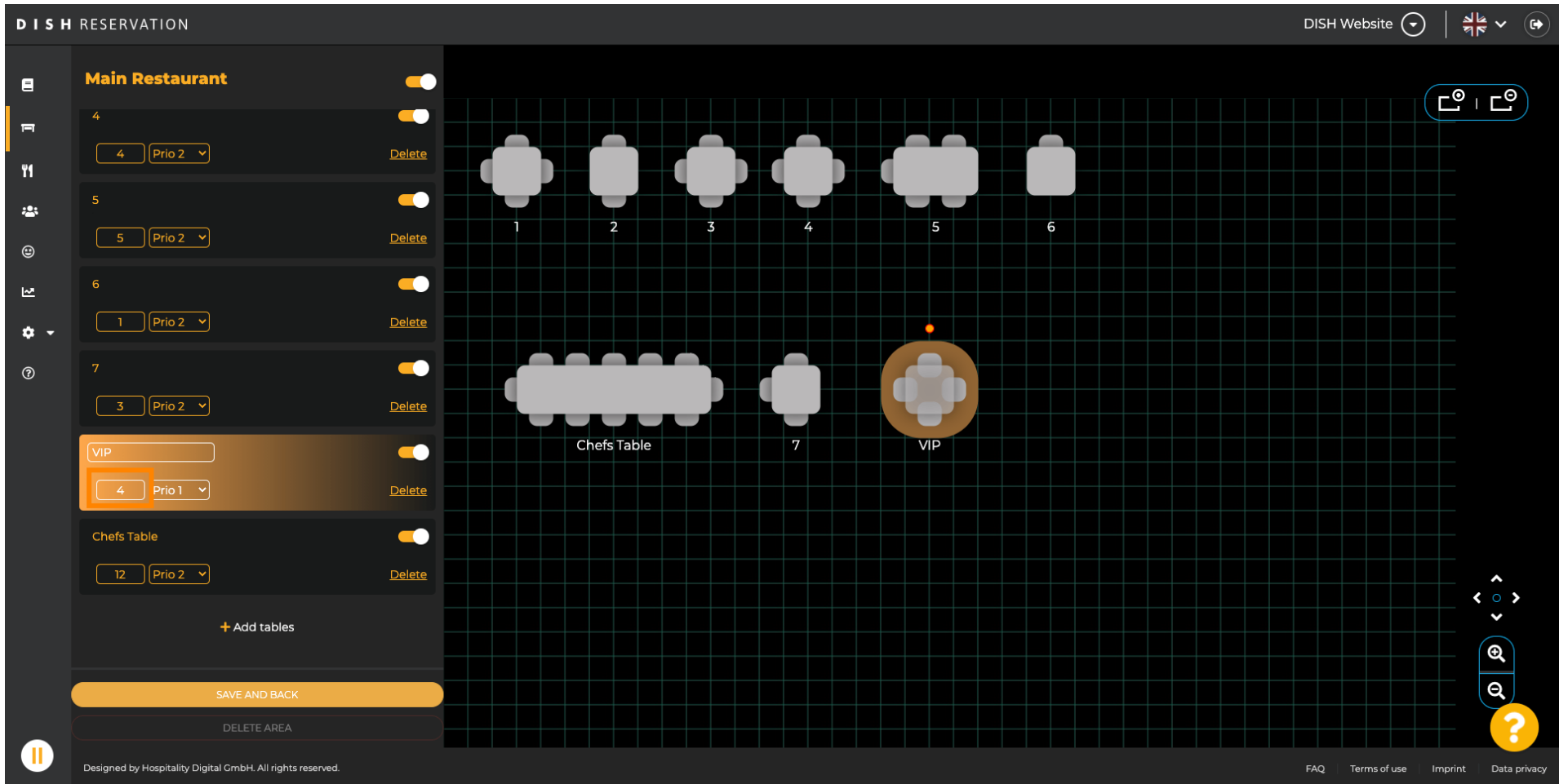
Ak chcete zmeniť **prioritu**, kliknite na rozbaľovaciu ponuku a vyberte požadovanú prioritu. Poznámka: Stoly s vysokou prioritou dostanú rezervácie automaticky priradené ako prvé.



The screenshot displays the DISH RESERVATION interface. On the left, a sidebar lists various table types and their counts, each with a priority dropdown menu and a delete button. The 'Main Restaurant' section includes tables 4, 5, 6, 7, and 12. The 'VIP' section includes a table with 4 seats. The 'Chefs Table' section includes a table with 12 seats. The 'Prio 1' dropdown menu is currently open, showing options for Prio 1, Prio 2, and Prio 3. On the right, a grid shows the layout of the tables, with the 'VIP' table highlighted in orange. The bottom of the interface features a 'SAVE AND BACK' button, a 'DELETE AREA' button, and a footer with links to FAQ, Terms of use, Imprint, and Data privacy.



 Ak chcete zmeniť **počet miest**, zadajte číslo do poľa vedľa poľa priority.

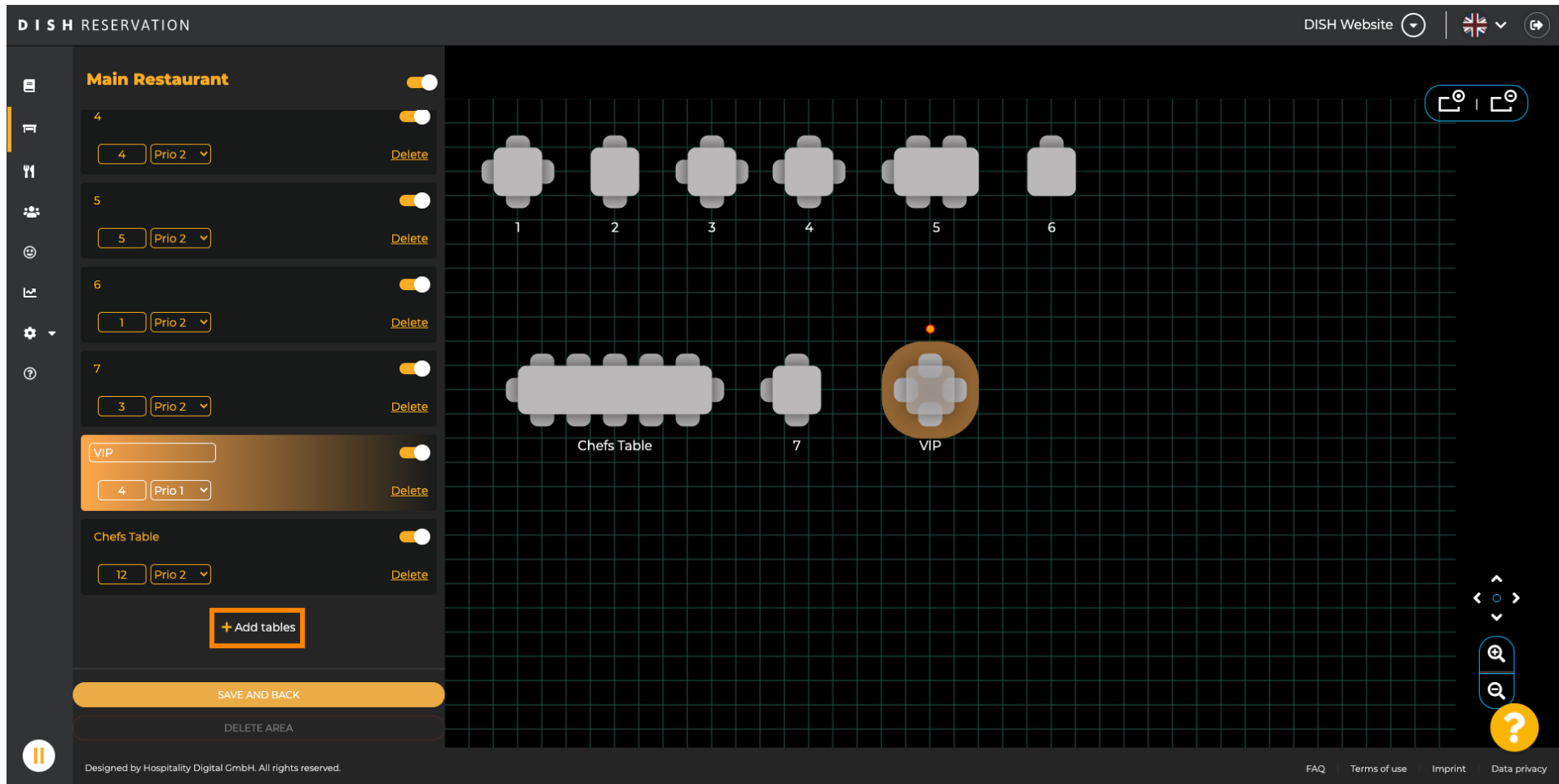


The screenshot displays the DISH RESERVATION interface for the 'Main Restaurant'. The sidebar on the left lists various table types with their respective counts and priorities:

- 4**: Count 4, Priority 2, Delete button
- 5**: Count 5, Priority 2, Delete button
- 6**: Count 1, Priority 2, Delete button
- 7**: Count 3, Priority 2, Delete button
- VIP**: Count 4, Priority 1, Delete button (highlighted with an orange box)
- Chefs Table**: Count 12, Priority 2, Delete button

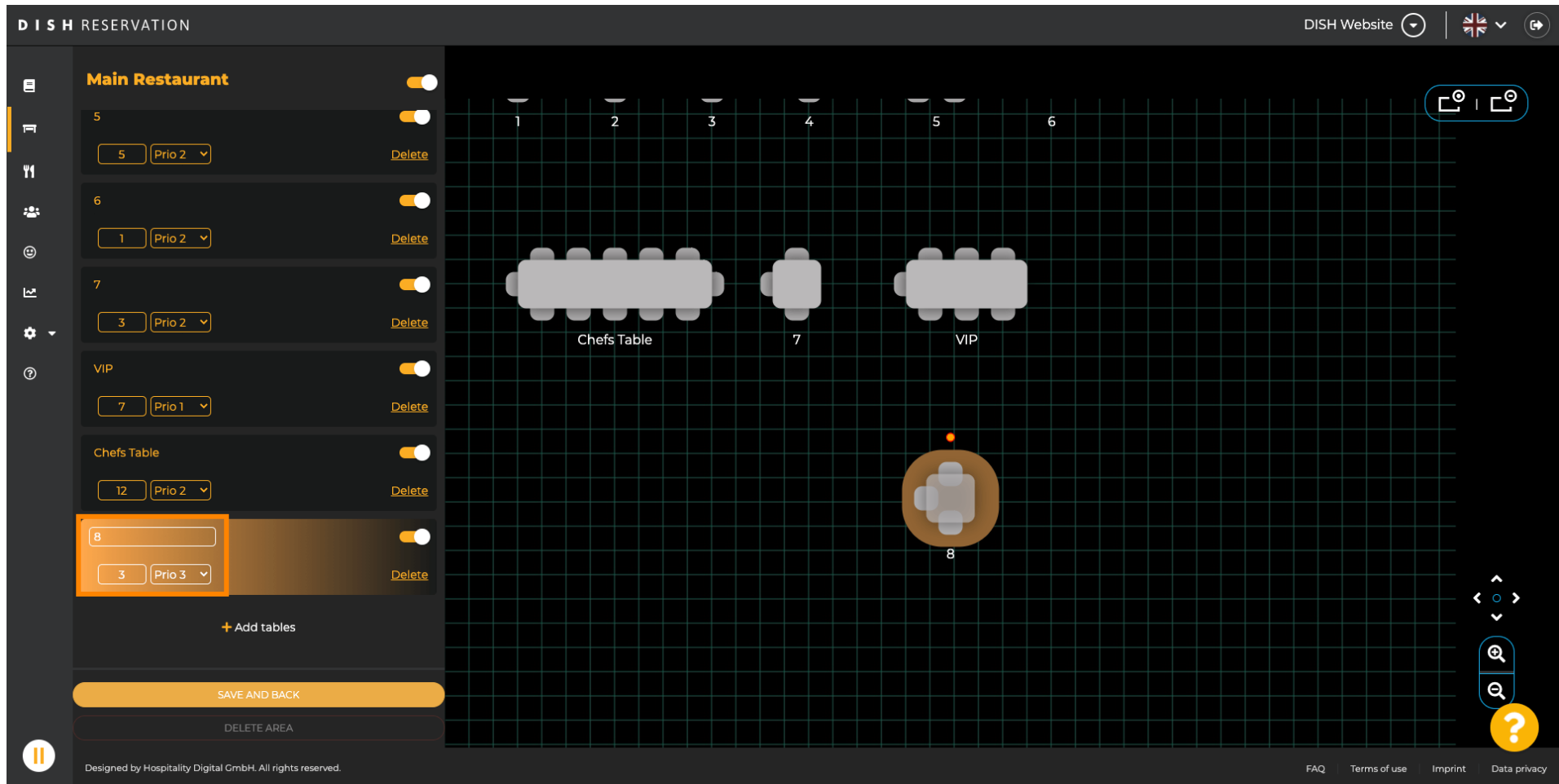
The main grid shows the layout of the restaurant with table icons. The 'VIP' table is highlighted with an orange circle. The bottom bar contains a 'SAVE AND BACK' button, a 'DELETE AREA' button, and a 'Designed by Hospitality Digital GmbH. All rights reserved.' footer. The top right corner shows 'DISH Website' and a language selector.

Kliknutím na **+ pridať tabuľky** pridáte do tejto oblasti novú tabuľku.



The screenshot displays the DISH RESERVATION interface. On the left, a sidebar lists various table types with their respective counts and priorities. The 'VIP' table type is highlighted in orange. Below the list, there is a button labeled '+ Add tables' which is circled in orange. At the bottom of the sidebar are buttons for 'SAVE AND BACK' and 'DELETE AREA'. The main area on the right shows a grid representing the restaurant floor plan. Several tables are already placed, including a 'Chefs Table' and a 'VIP' table. The 'VIP' table is highlighted with an orange circle. In the top right corner of the grid, there are icons for zooming in and out. In the bottom right corner, there are navigation arrows and a help icon (a yellow circle with a question mark). The footer of the interface includes the text 'Designed by Hospitality Digital GmbH. All rights reserved.' and links for 'FAQ', 'Terms of use', 'Imprint', and 'Data privacy'.

 Zadajte **názov** , **počet miest** a **prioritu** pre nastavenie nového stola.



The screenshot displays the DISH RESERVATION interface. On the left, a sidebar lists existing tables with their names, counts, and priorities. The table with 8 seats and priority 3 is highlighted. The main area shows a grid-based table plan with several tables placed: 'Chefs Table' (12 seats), '7' (7 seats), 'VIP' (8 seats), and a new table '8' (8 seats) being added. The interface includes a 'Main Restaurant' header, a 'DISH Website' dropdown, and a 'Designed by Hospitality Digital GmbH' footer.

**Table List (Left Sidebar):**

ID	Name	Count	Priority	Action
5		5	Prio 2	Delete
6		1	Prio 2	Delete
7		3	Prio 2	Delete
VIP		7	Prio 1	Delete
Chefs Table		12	Prio 2	Delete
8		3	Prio 3	Delete

**Table Plan (Main Area):**

- Grid columns: 1, 2, 3, 4, 5, 6
- Tables placed: Chefs Table, 7, VIP, 8

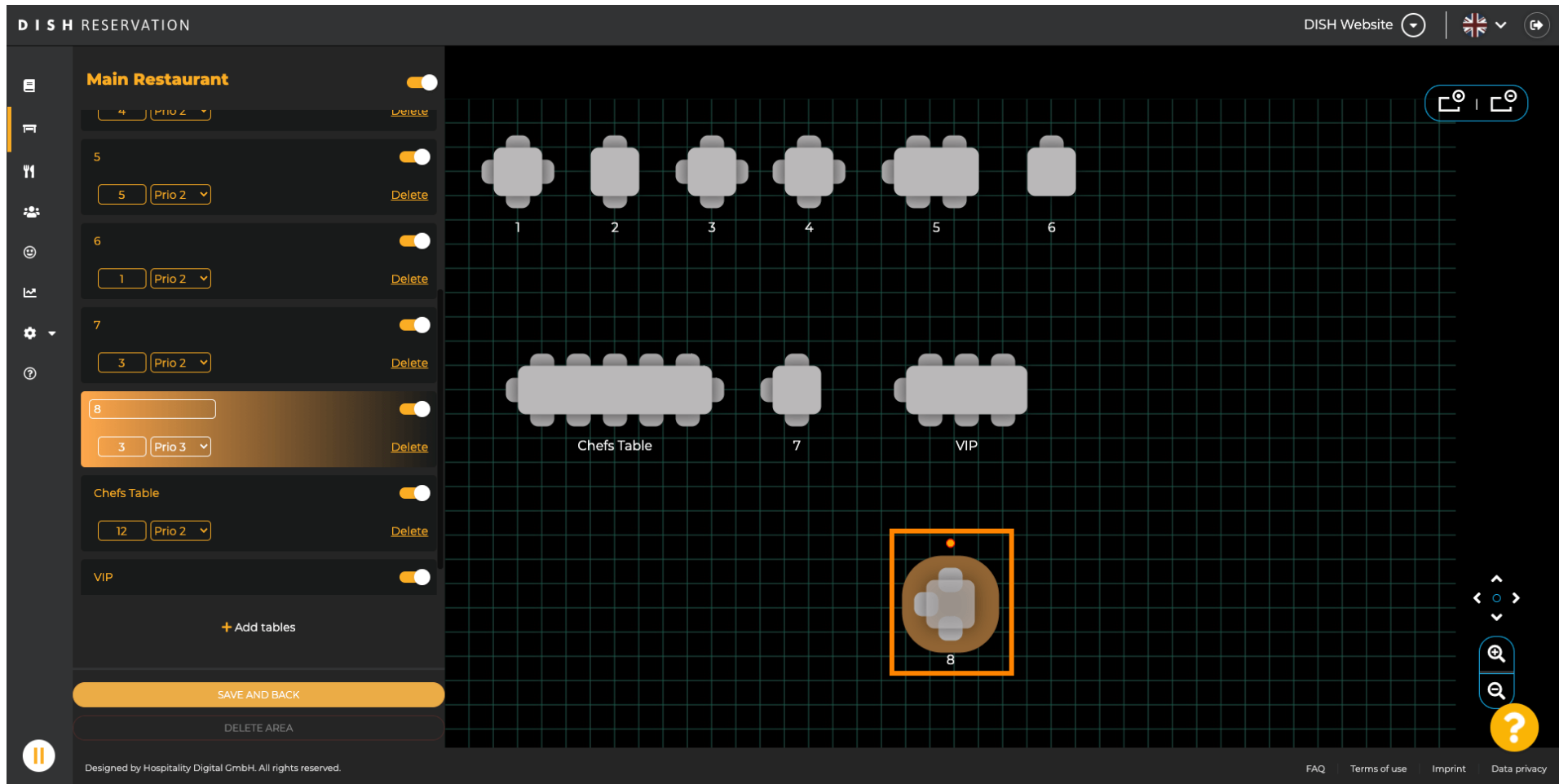
**Buttons:**

- + Add tables
- SAVE AND BACK
- DELETE AREA

**Footer:**

Designed by Hospitality Digital GmbH. All rights reserved. | FAQ | Terms of use | Imprint | Data privacy

Teraz potiahnite a pustite **nový stôl** na miesto podľa vášho výberu.



The screenshot displays the DISH RESERVATION interface. On the left, a sidebar lists table types and their configurations:

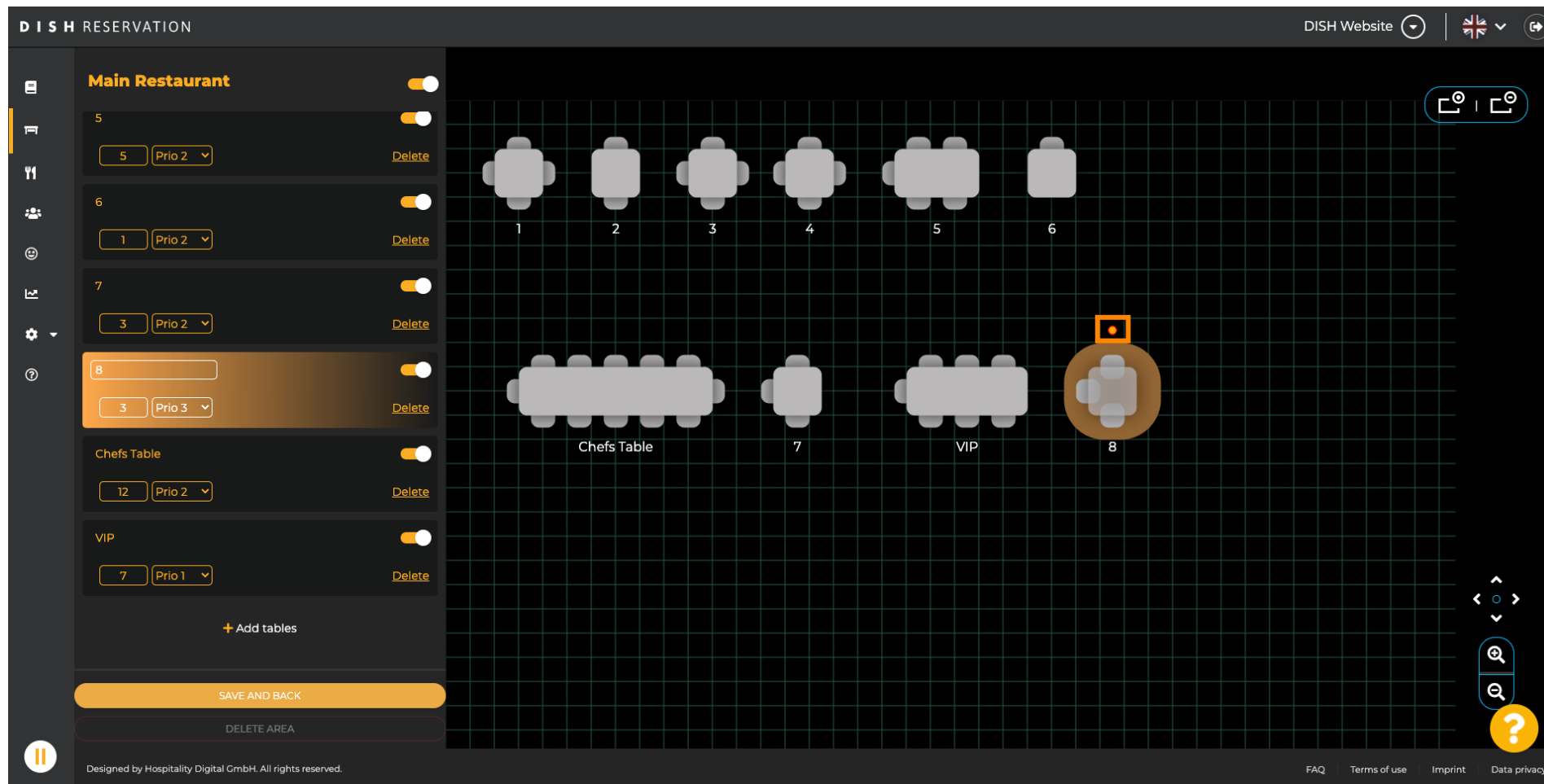
- Main Restaurant** (toggle on):
  - Table 4: Prio 2, Delete
  - Table 5: Prio 2, Delete
  - Table 6: Prio 2, Delete
  - Table 7: Prio 2, Delete
  - Table 8** (highlighted): Prio 3, Delete
  - Chefs Table: Prio 2, Delete
  - VIP: Prio 2, Delete
- + Add tables** button
- SAVE AND BACK** button
- DELETE AREA** button

The main grid area shows the layout of tables on a dark background with a grid. Tables are represented by icons and labeled:

- Tables 1 through 6 are arranged in a row at the top.
- Table 7 is a large rectangular table labeled "Chefs Table".
- Table 8 is a circular table labeled "VIP", currently being added to the grid and highlighted with an orange border.

At the bottom right, there are navigation icons: a question mark, a magnifying glass, and a search icon.

Stôl možno otáčať potiahnutím **oranžového kruhu** na jeho vrchu.

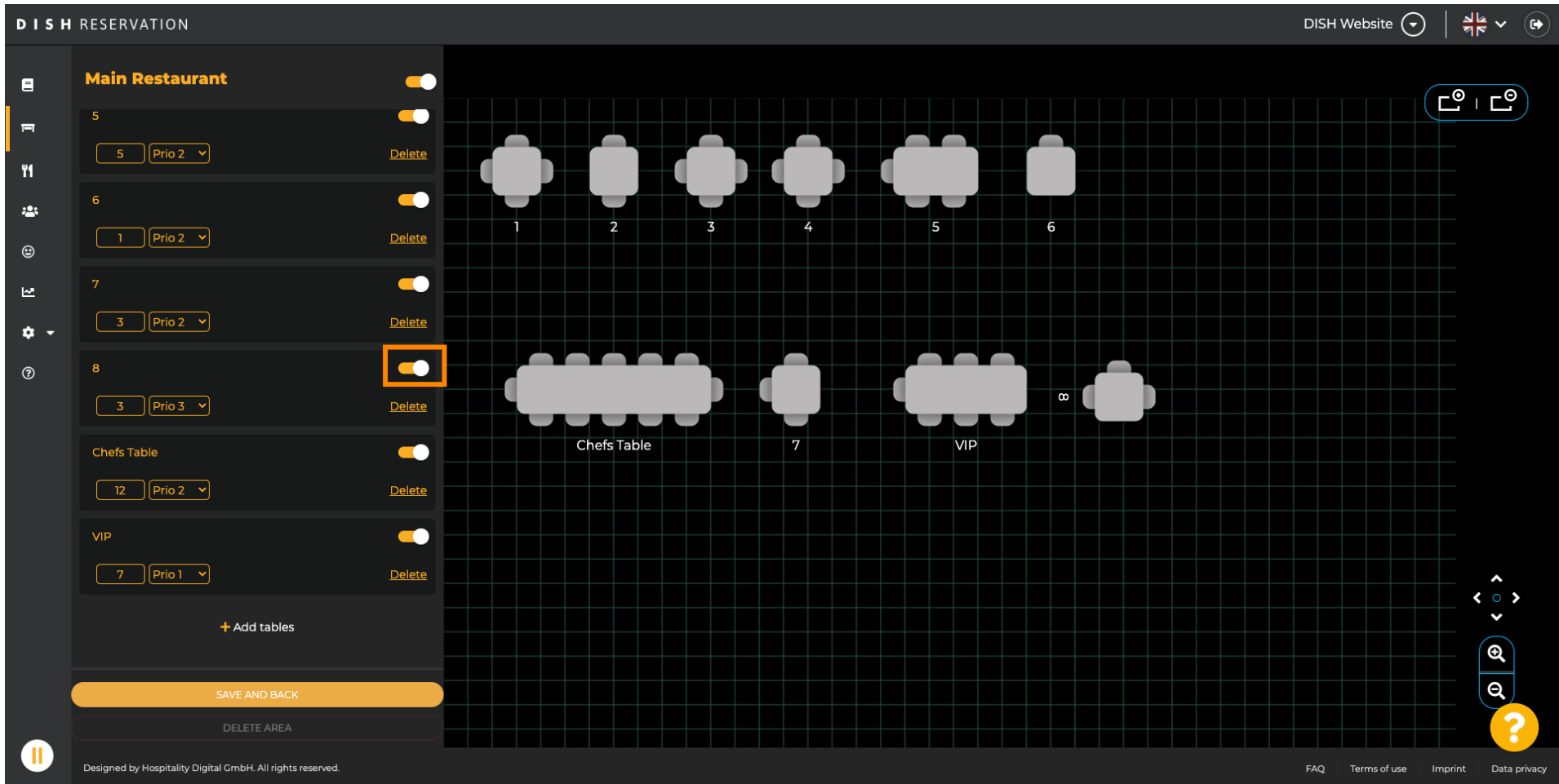


The screenshot displays the DISH RESERVATION interface for the Main Restaurant. The sidebar on the left lists various table types and their configurations:

- Table 5:** 5 seats, Prio 2, Delete button.
- Table 6:** 1 seat, Prio 2, Delete button.
- Table 7:** 3 seats, Prio 2, Delete button.
- Table 8:** 3 seats, Prio 3, Delete button. This table is highlighted with an orange circle, indicating it can be rotated.
- Chefs Table:** 12 seats, Prio 2, Delete button.
- VIP:** 7 seats, Prio 1, Delete button.

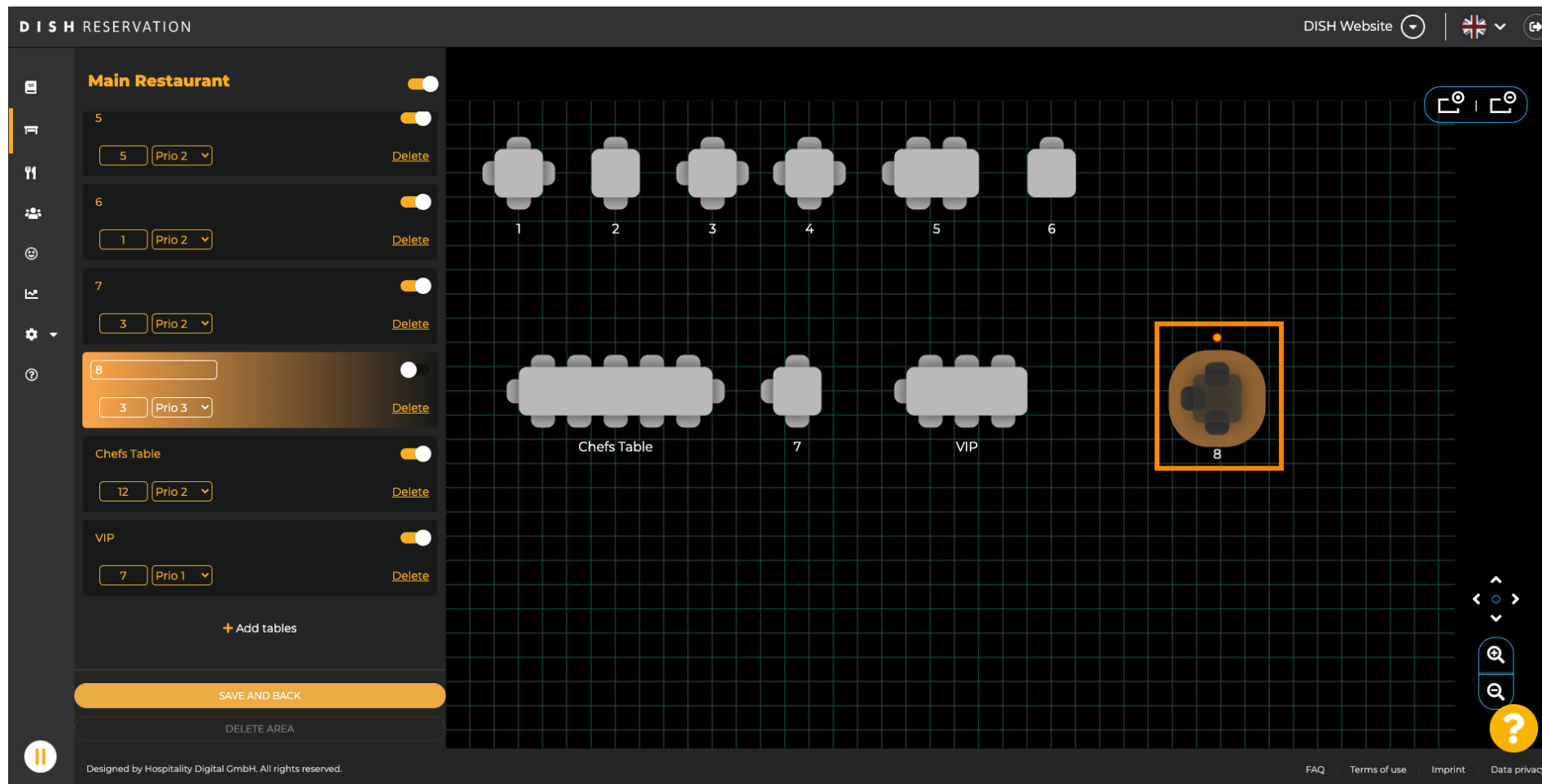
The main grid shows the layout of the restaurant with tables numbered 1 through 8. Table 8 is located in the bottom right corner and is highlighted with an orange circle. The interface also includes a 'SAVE AND BACK' button, a 'DELETE AREA' button, and a 'DESIGNED BY HOSPITALITY DIGITAL GMBH. ALL RIGHTS RESERVED.' footer.

 Ak by stôl nemal byť dočasne priradený k rezerváciám, deaktivujte ho pomocou **posuvného ovládača**.



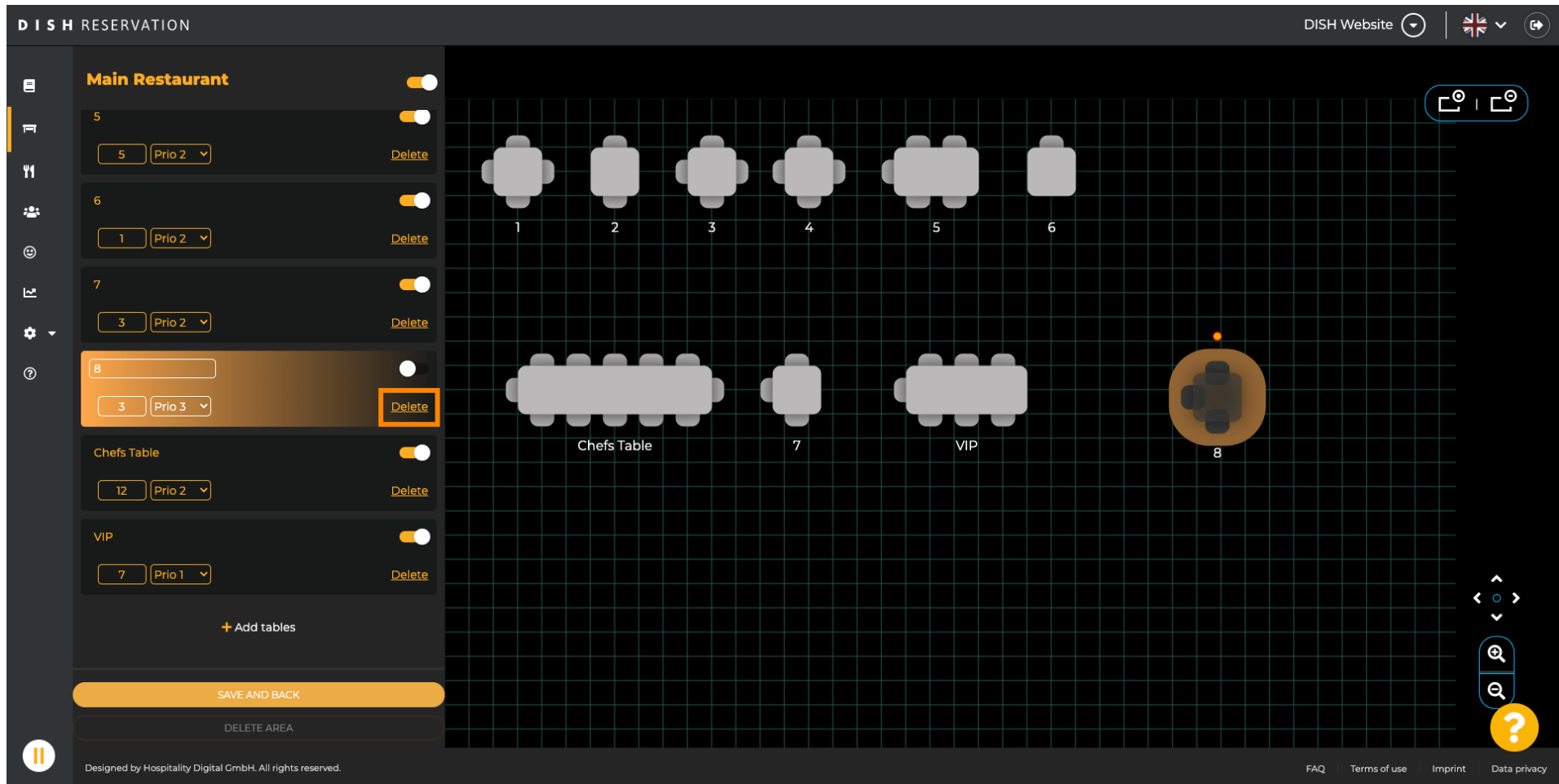
The screenshot displays the DISH RESERVATION interface. On the left, a sidebar lists tables for the 'Main Restaurant'. Each table entry includes a number, a priority dropdown, and a toggle switch. Table 8 is highlighted with a red box around its toggle switch, which is currently turned on. Below the list are buttons for '+ Add tables', 'SAVE AND BACK', and 'DELETE AREA'. The main area shows a grid of table layouts on a dark background with a light grid. The tables are labeled 1 through 8, with 'Chefs Table', '7', 'VIP', and '8' also labeled. The interface includes a top navigation bar with 'DISH Website' and a language selector. The bottom footer contains copyright information and links for FAQ, Terms of use, Imprint, and Data privacy.

 Keď je stôl deaktivovaný, jeho farba stmavne a stôl sa odloží.



The screenshot displays the DISH RESERVATION interface for the Main Restaurant. The sidebar on the left lists tables 5 through 8, each with a configuration box showing the number of seats and priority. Table 8 is currently selected and highlighted with an orange border. The main grid shows the layout of the restaurant, with tables 1 through 8 represented by icons. Table 8 is highlighted with an orange border, indicating it is deactivated. The interface includes a 'SAVE AND BACK' button and a 'DELETE AREA' button at the bottom. The footer contains the text 'Designed by Hospitality Digital GmbH. All rights reserved.' and links to FAQ, Terms of use, Imprint, and Data privacy.

 Ak sa má tabuľka z oblasti odstrániť, kliknite na **odstrániť**.

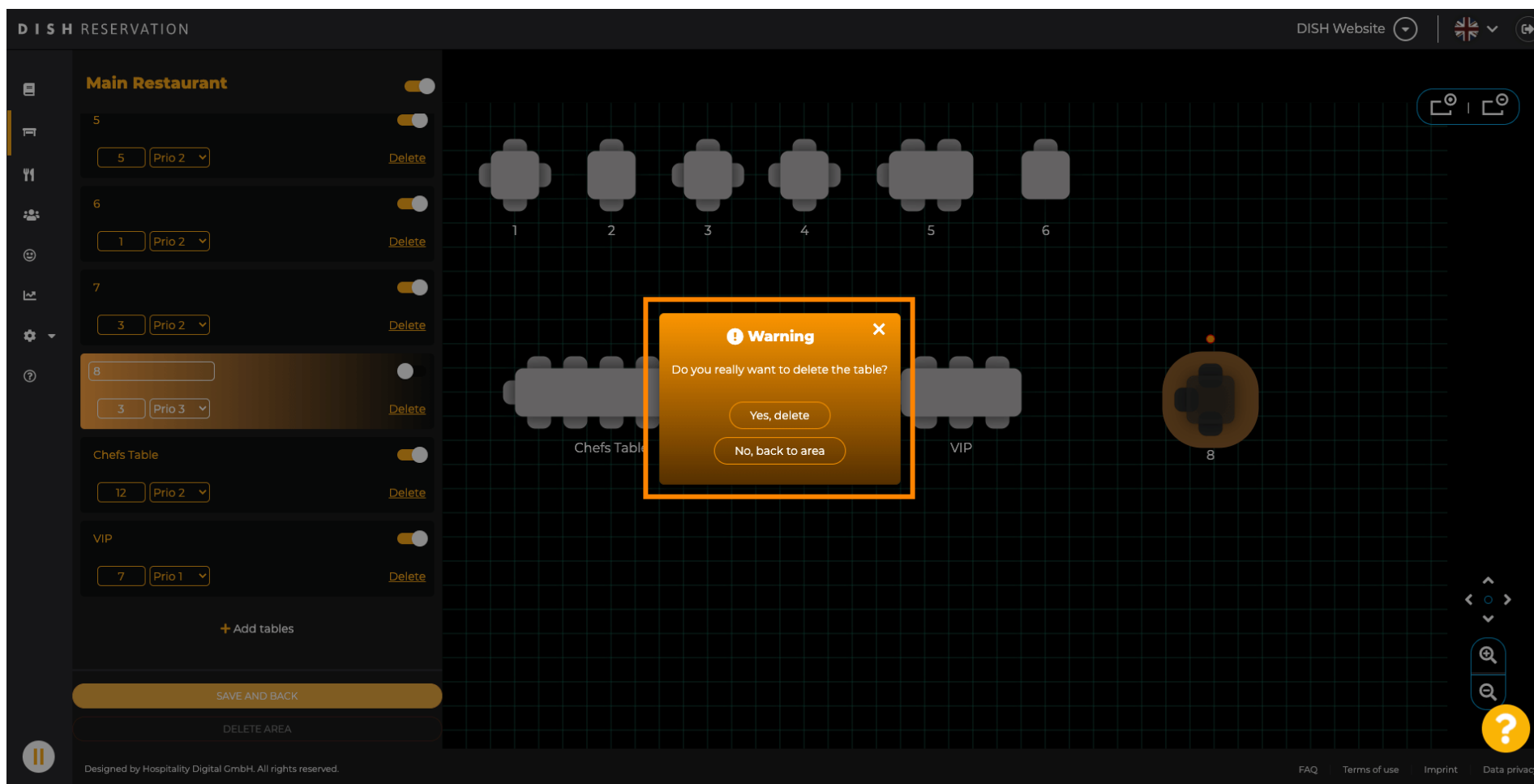


The screenshot displays the DISH RESERVATION interface. On the left, a sidebar lists tables for the 'Main Restaurant'. Table 8 is selected and highlighted in orange. The table plan on the right shows the layout of the restaurant with tables numbered 1 through 8. Table 8 is a circular table located in the bottom right corner of the plan. The interface includes a 'Delete' button for each table in the list, and a 'Delete' button for the selected table 8. The bottom of the interface features a 'SAVE AND BACK' button and a 'DELETE AREA' button.



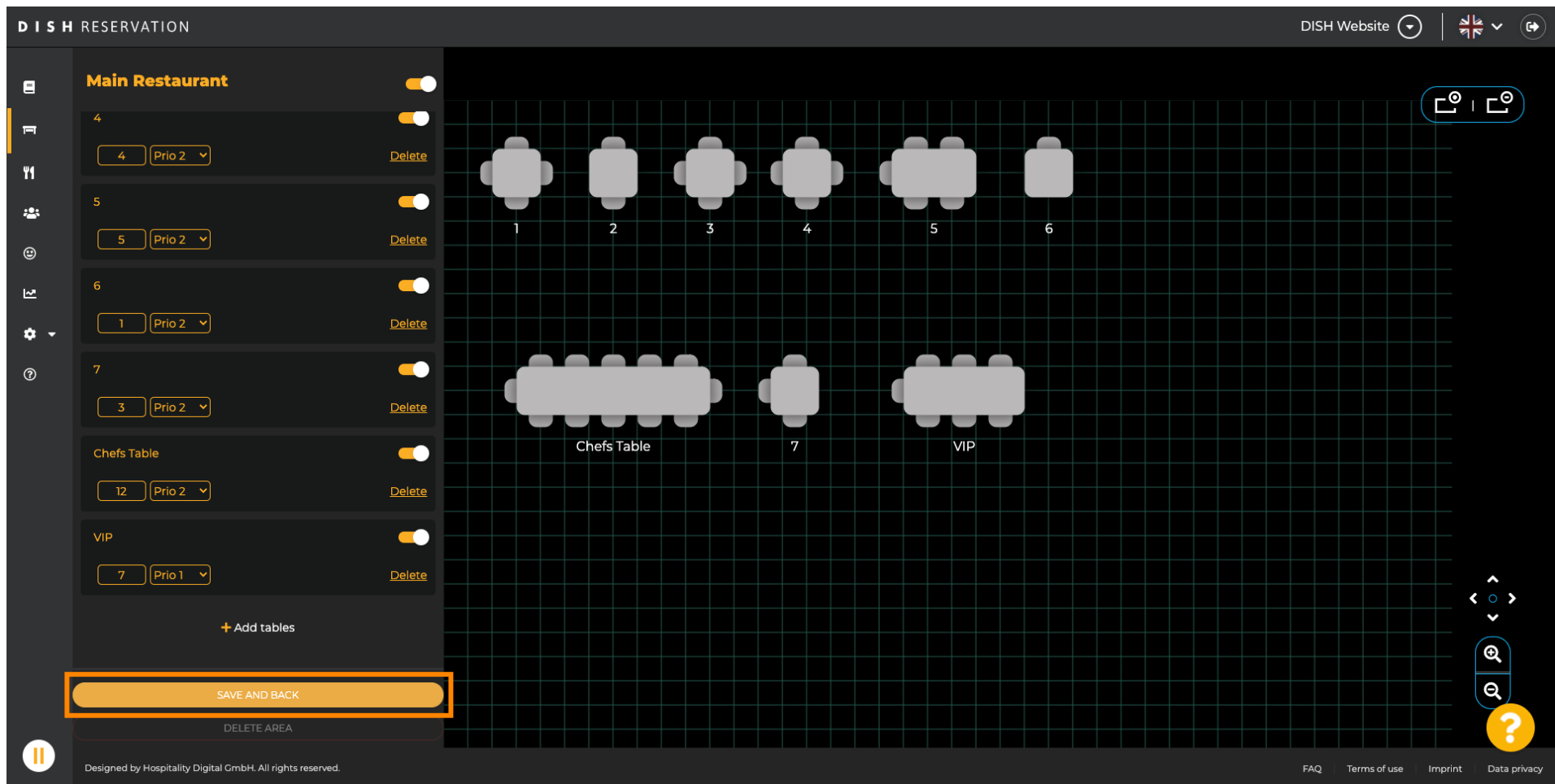


Buď potvrdíte svoju akciu kliknutím na **áno, odstráňte** alebo odmietnite akciu kliknutím na **nie, späť do oblasti**.



The screenshot displays the DISH RESERVATION interface. On the left, there is a sidebar with a list of tables for the 'Main Restaurant'. Each table entry includes a table number, a priority dropdown, and a 'Delete' button. The tables listed are 5, 6, 7, 8, Chefs Table, and VIP. Table 8 is currently selected and highlighted in orange. In the center of the screen, a warning dialog box is open, asking 'Do you really want to delete the table?'. The dialog has two buttons: 'Yes, delete' and 'No, back to area'. The background shows a grid-based table plan with various table shapes and numbers (1-8) placed on it. The interface is dark-themed with orange accents.

Po dokončení úprav a pridávania tabuliek kliknite na **uložiť a späť**.



**DISH RESERVATION**

DISH Website

**Main Restaurant**

- 4: 4, Prio 2, Delete
- 5: 5, Prio 2, Delete
- 6: 1, Prio 2, Delete
- 7: 3, Prio 2, Delete
- Chefs Table: 12, Prio 2, Delete
- VIP: 7, Prio 1, Delete

+ Add tables

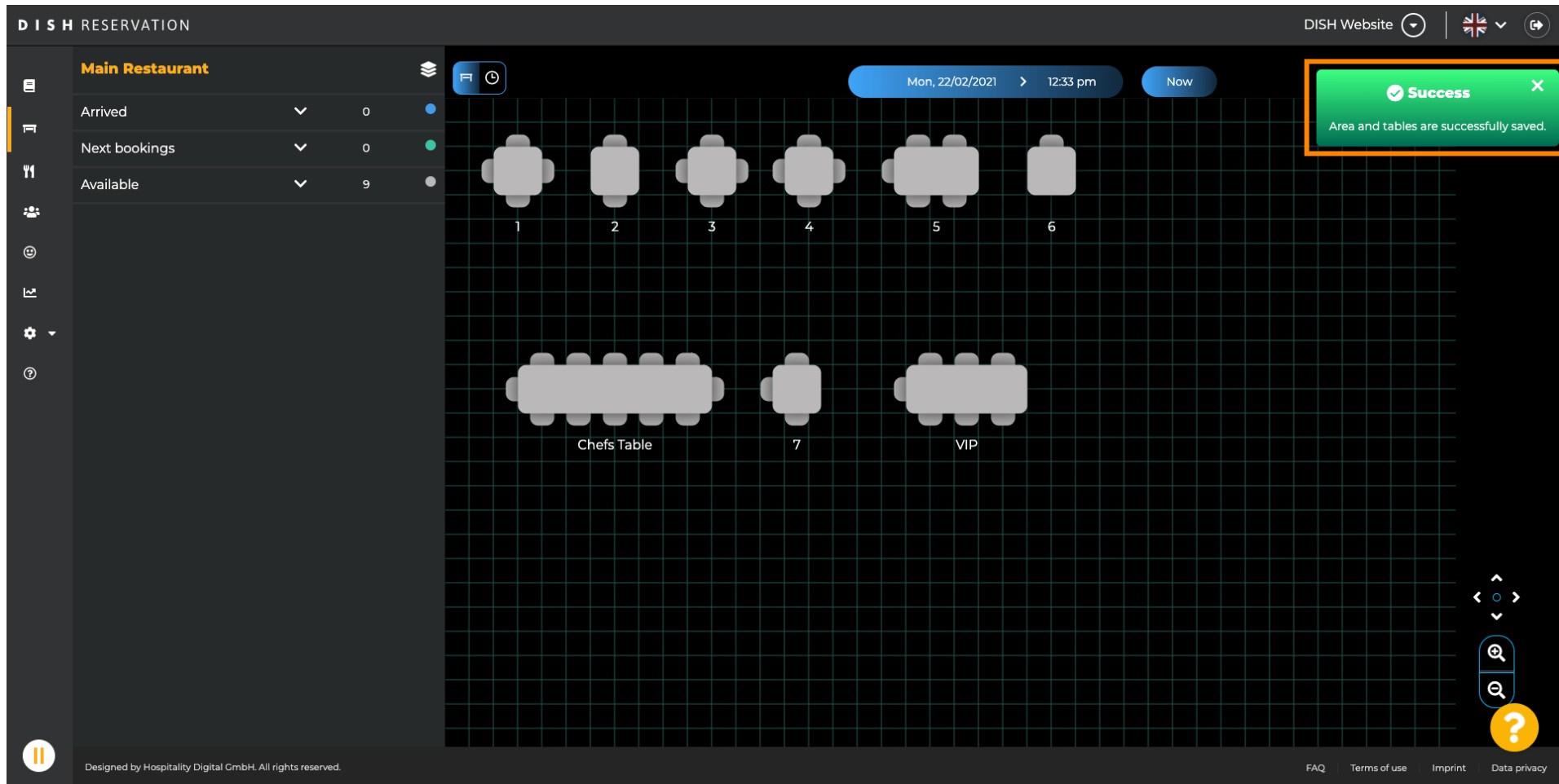
**SAVE AND BACK**

DELETE AREA

Designed by Hospitality Digital GmbH. All rights reserved.

FAQ | Terms of use | Imprint | Data privacy

 Zelené vyskakovacie okno znamená, že ste úspešne uložili zmeny.



The screenshot displays the DISH RESERVATION software interface. On the left, a sidebar shows the 'Main Restaurant' status: Arrived (0), Next bookings (0), and Available (9). The main area features a grid-based table plan with tables numbered 1 through 7. Table 7 is labeled 'Chefs Table' and 'VIP'. A green success message box in the top right corner states: 'Success. Area and tables are successfully saved.' The interface also includes a date and time selector (Mon, 22/02/2021, 12:33 pm) and a 'Now' button. The bottom of the screen contains a footer with the text 'Designed by Hospitality Digital GmbH. All rights reserved.' and links for FAQ, Terms of use, Imprint, and Data privacy.