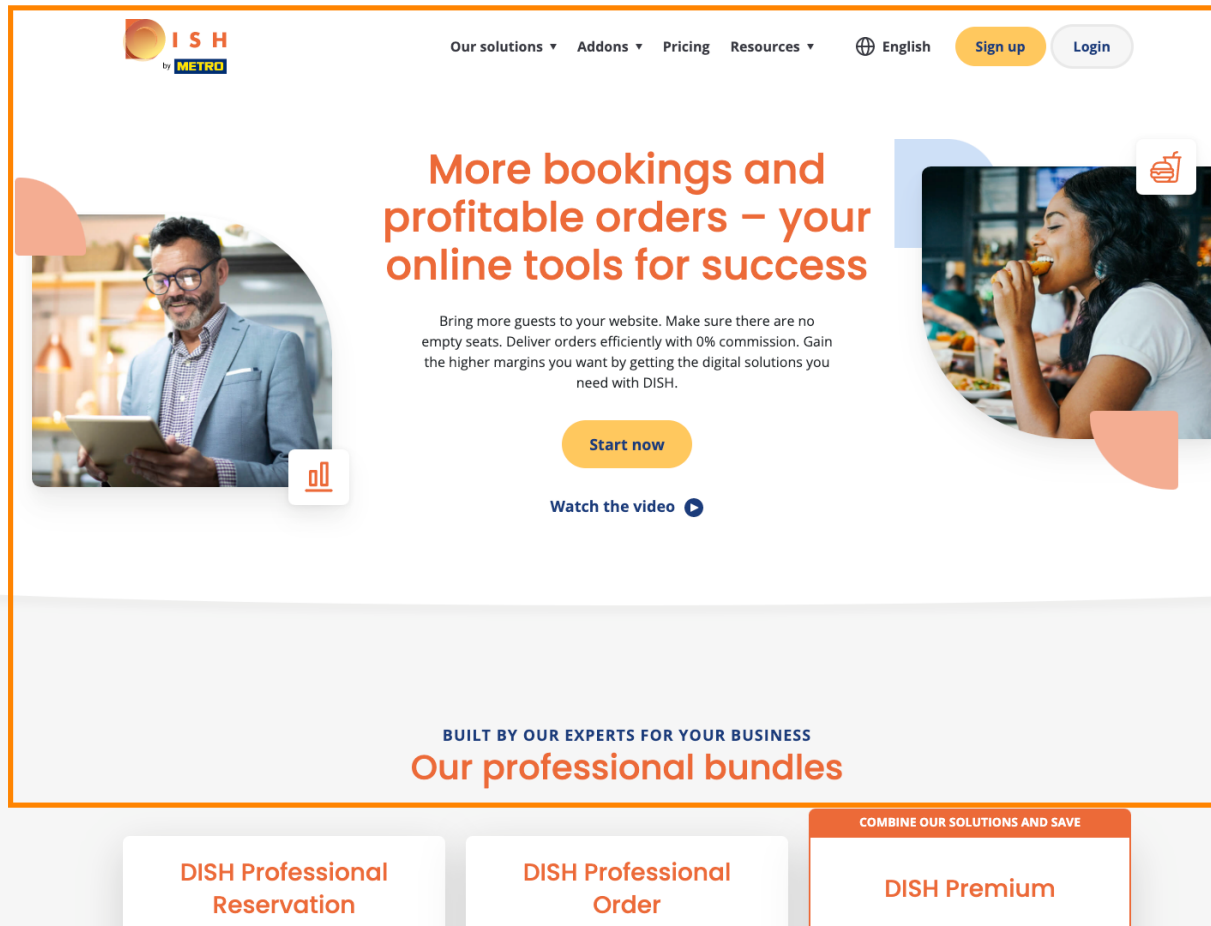




First, go on to the website dish.co.



The screenshot shows the DISH website homepage. At the top, there is a navigation bar with the DISH logo, links for 'Our solutions', 'Addons', 'Pricing', and 'Resources', a language selector for 'English', and 'Sign up' and 'Login' buttons. The main content area features a large headline: 'More bookings and profitable orders – your online tools for success'. Below this, a sub-headline reads: 'Bring more guests to your website. Make sure there are no empty seats. Deliver orders efficiently with 0% commission. Gain the higher margins you want by getting the digital solutions you need with DISH.' A prominent orange 'Start now' button is centered below the text. To the left of the text is a photo of a man in a suit holding a tablet, and to the right is a photo of a woman eating. Below the 'Start now' button is a link that says 'Watch the video' with a play icon. At the bottom of the main content area, it says 'BUILT BY OUR EXPERTS FOR YOUR BUSINESS' followed by 'Our professional bundles'. Below this, there are three cards: 'DISH Professional Reservation', 'DISH Professional Order', and 'DISH Premium'. The 'DISH Premium' card has a red header that says 'COMBINE OUR SOLUTIONS AND SAVE'.

ISH
by **METRO**

Our solutions ▾ Addons ▾ Pricing Resources ▾ English Sign up Login

More bookings and profitable orders – your online tools for success

Bring more guests to your website. Make sure there are no empty seats. Deliver orders efficiently with 0% commission. Gain the higher margins you want by getting the digital solutions you need with DISH.

Start now

Watch the video ▶

BUILT BY OUR EXPERTS FOR YOUR BUSINESS

Our professional bundles

COMBINE OUR SOLUTIONS AND SAVE

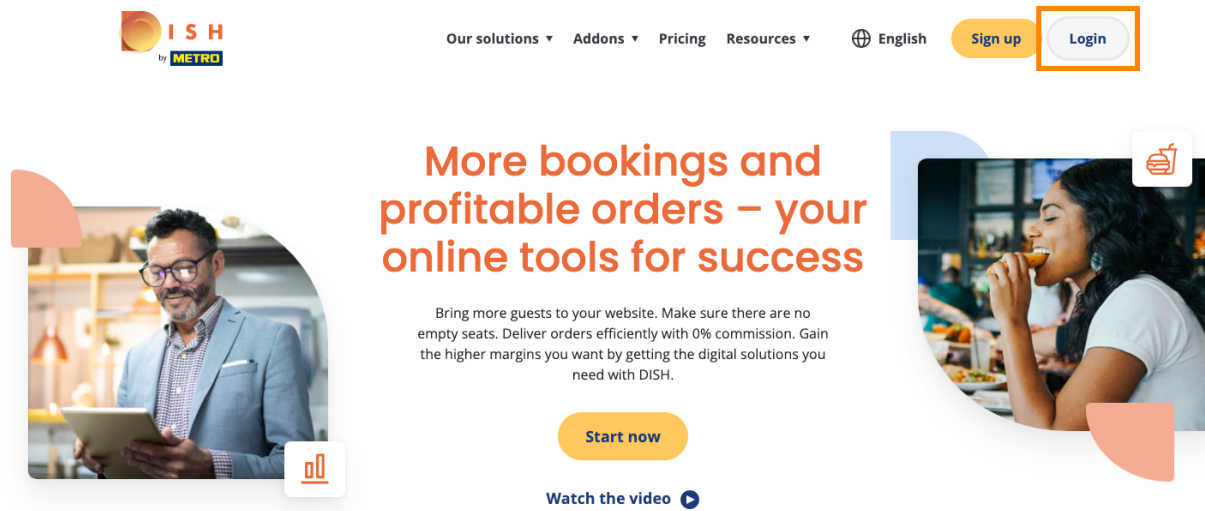
DISH Professional Reservation

DISH Professional Order

DISH Premium



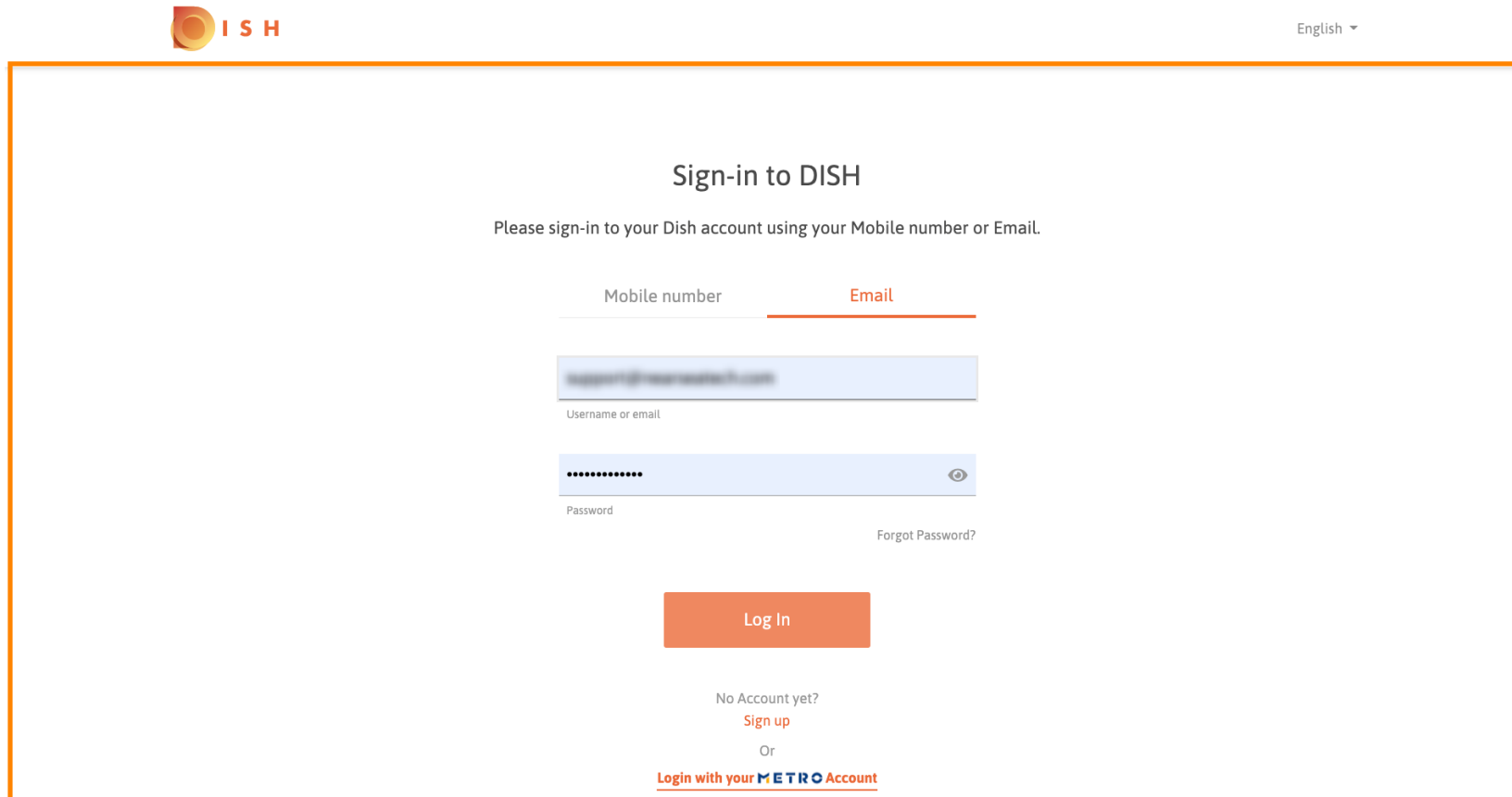
Click on the button **Login**.



The screenshot shows the DISH by METRO website. The header includes the logo, navigation links (Our solutions, Addons, Pricing, Resources), a language selector (English), and two buttons: 'Sign up' and 'Login'. The 'Login' button is highlighted with an orange border. The main section features a headline 'More bookings and profitable orders – your online tools for success' with a subtext about bringing more guests and efficient delivery. Below this is a 'Start now' button and a 'Watch the video' link. The section is flanked by two images: a man using a tablet and a woman eating. The bottom section is titled 'Our professional bundles' and lists three options: 'DISH Professional Reservation', 'DISH Professional Order', and 'DISH Premium'.



You will be directed to the log in window.



The screenshot shows the DISH Sign-in page. At the top left is the DISH logo, and at the top right is a language dropdown menu set to 'English'. The main heading is 'Sign-in to DISH'. Below it, a message says 'Please sign-in to your Dish account using your Mobile number or Email.' There are two tabs: 'Mobile number' and 'Email', with 'Email' being the active tab. Below the tabs is a text input field containing 'support@metro-dish.com' with the label 'Username or email' below it. Below that is a password input field with masked characters and a toggle icon, with the label 'Password' below it. To the right of the password field is a link 'Forgot Password?'. Below the input fields is an orange 'Log In' button. At the bottom, there is a link 'No Account yet? Sign up' and a link 'Or Login with your METRO Account'.

ISH

English ▾

Sign-in to DISH

Please sign-in to your Dish account using your Mobile number or Email.

Mobile number Email

support@metro-dish.com

Username or email

Password

[Forgot Password?](#)

Log In

No Account yet?
[Sign up](#)

Or
[Login with your METRO Account](#)



Enter your **username** or **email address**.



English ▾

Sign-in to DISH

Please sign-in to your Dish account using your Mobile number or Email.

Mobile number

Email

support@metro-dish.com

Username or email

••••••••••

Password



[Forgot Password?](#)

Log In

No Account yet?

[Sign up](#)

Or

[Login with your METRO Account](#)



Enter your **password**.



English ▾

Sign-in to DISH

Please sign-in to your Dish account using your Mobile number or Email.

Mobile number

Email

support@new-metro-h.com

Username or email

••••••••••

Password

[Forgot Password?](#)

Log In

No Account yet?

[Sign up](#)

Or

[Login with your METRO Account](#)



Click on **Log In**.



English ▾

Sign-in to DISH

Please sign-in to your Dish account using your Mobile number or Email.

Mobile number

Email

support@hospodarnost.sk

Username or email

••••••••••

Password



[Forgot Password?](#)

Log In

No Account yet?

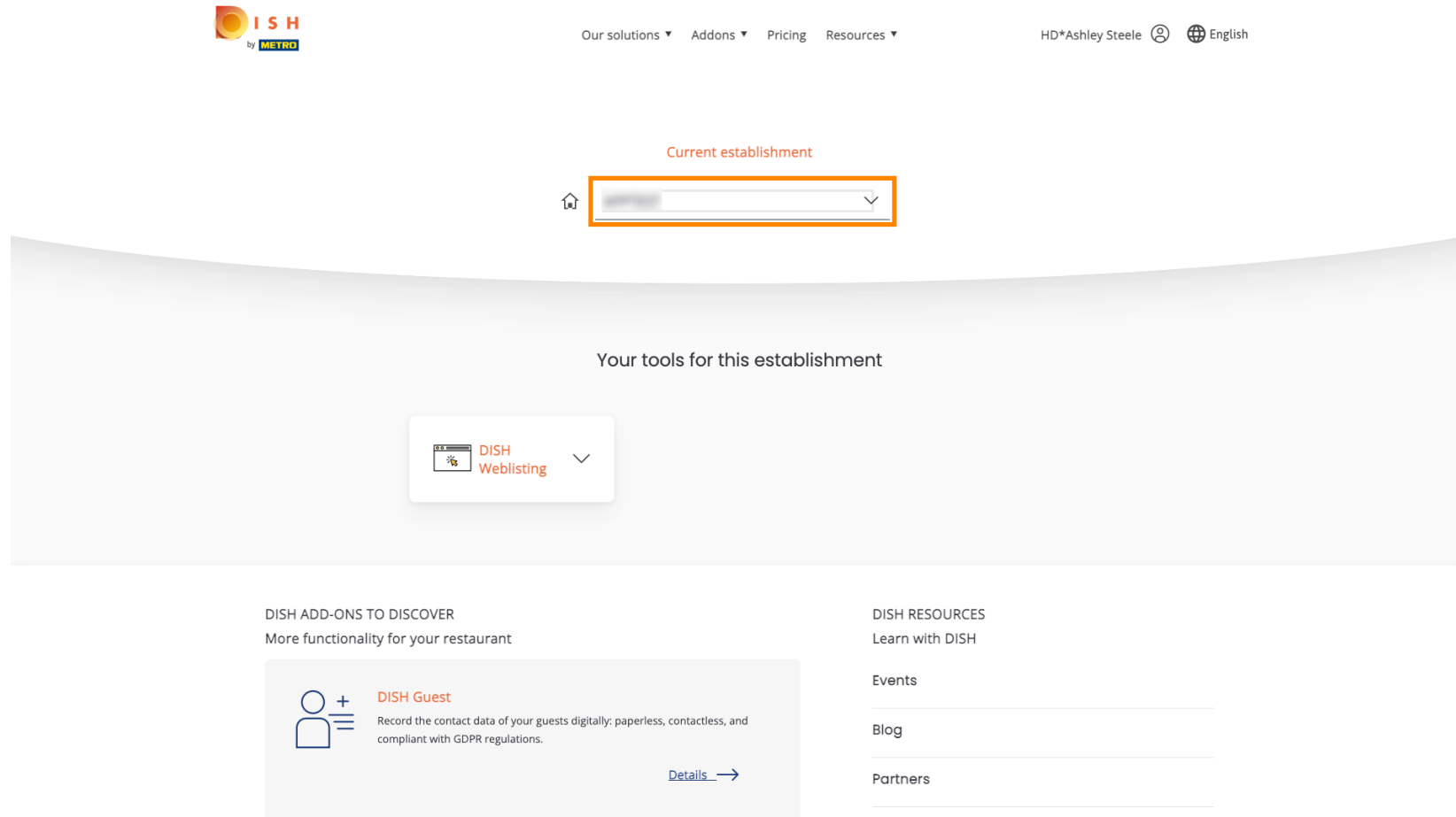
[Sign up](#)

Or

[Login with your METRO Account](#)



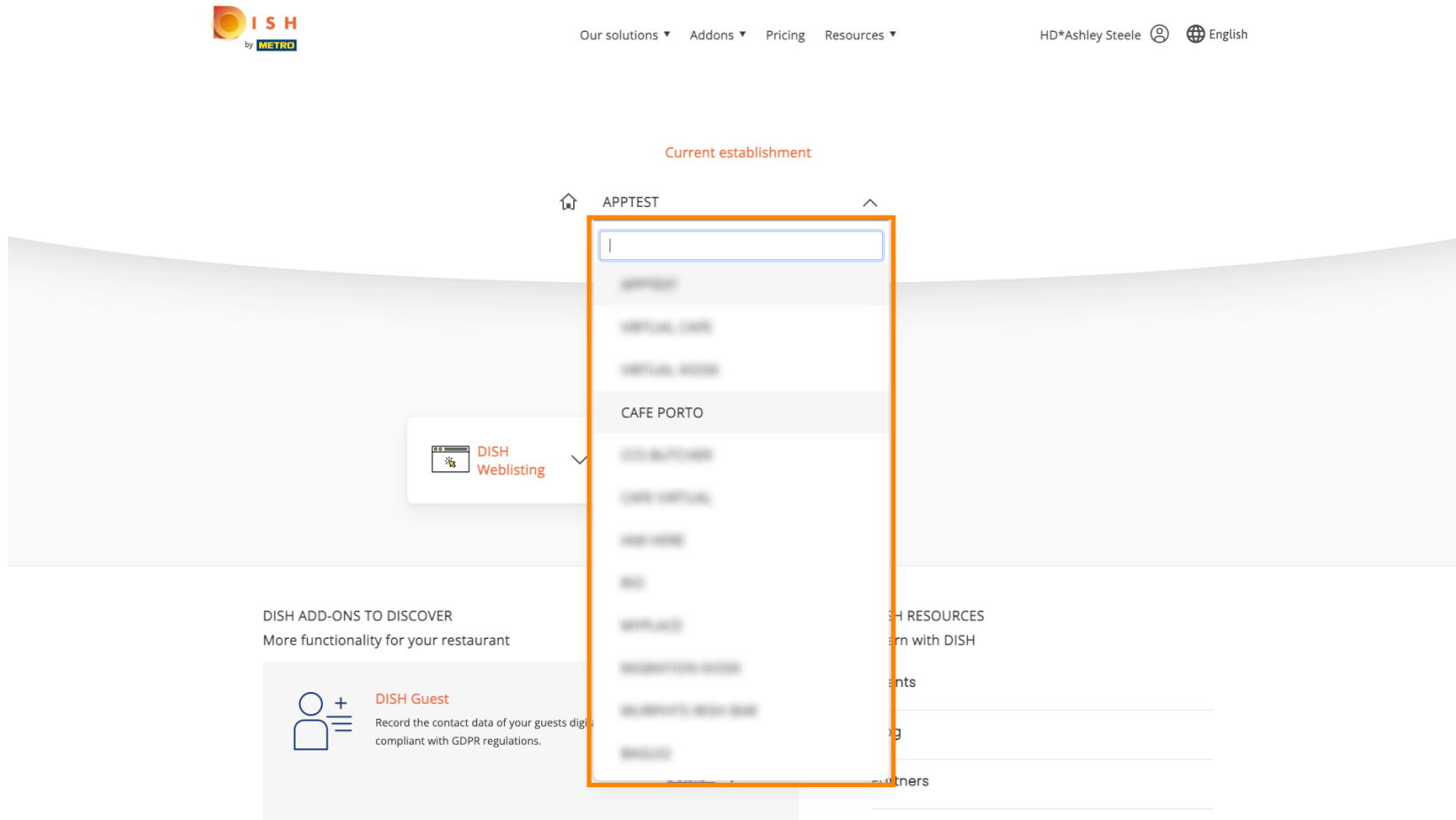
Click on the tab to choose your restaurant.



The screenshot shows the DISH Weblisting web application interface. At the top left is the DISH by METRO logo. To its right is a navigation menu with links: 'Our solutions', 'Addons', 'Pricing', and 'Resources'. Further right, the user profile 'HD*Ashley Steele' is shown with a user icon and a globe icon for 'English'. Below the navigation bar, there is a section titled 'Current establishment' with a home icon and a dropdown menu. The main content area is titled 'Your tools for this establishment' and contains a card for 'DISH Weblisting' with a percentage icon and a dropdown arrow. At the bottom, there are two columns. The left column is titled 'DISH ADD-ONS TO DISCOVER' and 'More functionality for your restaurant', featuring a 'DISH Guest' add-on with a person icon, a plus sign, and a list icon, with a description: 'Record the contact data of your guests digitally: paperless, contactless, and compliant with GDPR regulations.' and a 'Details' link with a right arrow. The right column is titled 'DISH RESOURCES' and 'Learn with DISH', with links for 'Events', 'Blog', and 'Partners'.



Click on your restaurant.





All your tools for your establishment will be shown.



[Our solutions](#) ▾ [Addons](#) ▾ [Pricing](#) [Resources](#) ▾

HD*Ashley Steele   English

Current establishment



CAFE PORTO ▾

Your tools for this establishment



DISH
Reservation ▾



DISH
Website ▾



DISH
Weblisting ▾

DISH ADD-ONS TO DISCOVER

More functionality for your restaurant



DISH Guest

Record the contact data of your guests digitally: paperless, contactless, and compliant with GDPR regulations.

[Details](#) →

DISH RESOURCES

Learn with DISH

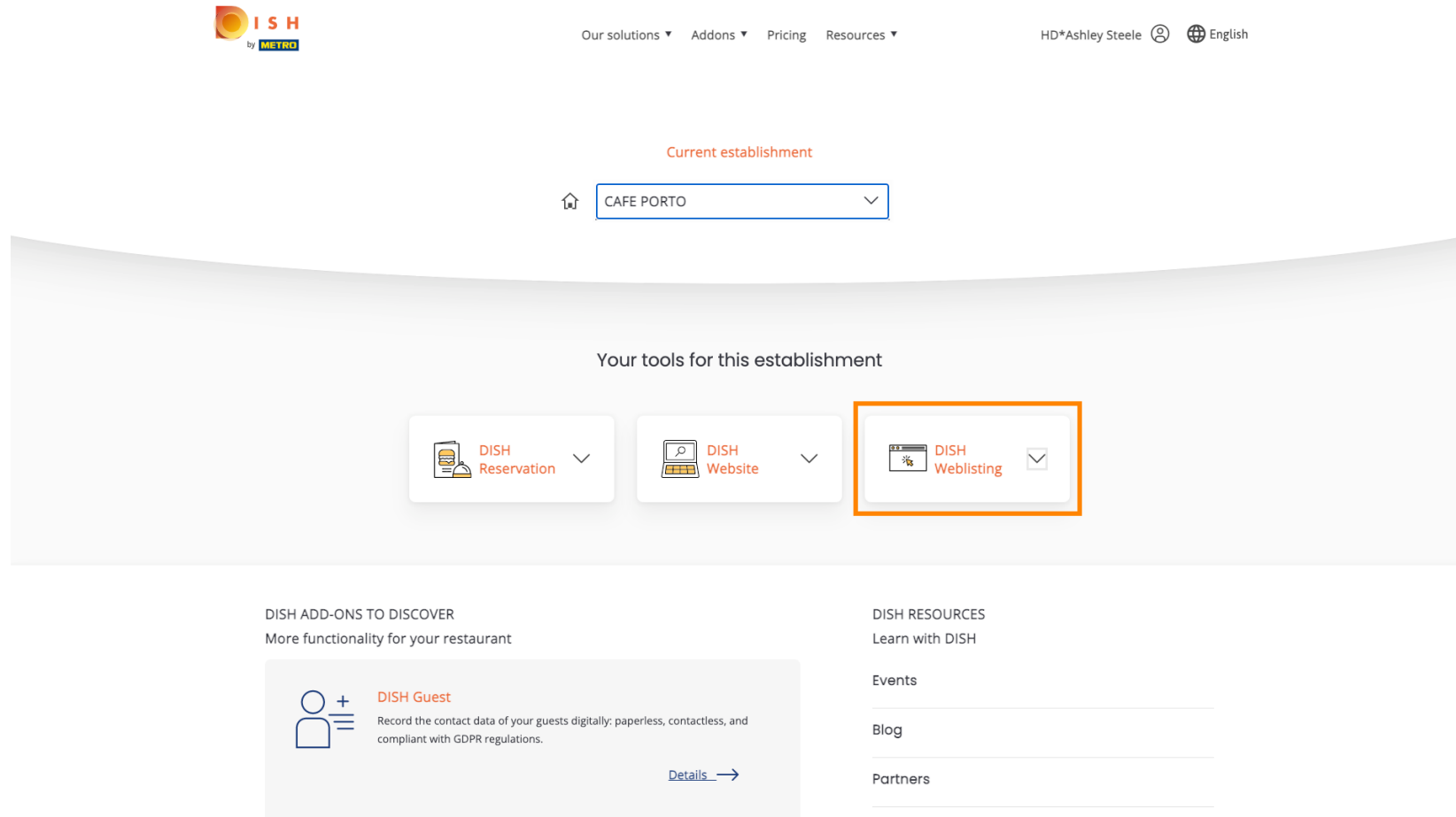
[Events](#)

[Blog](#)

[Partners](#)



Click on **DISH Weblisting**.



The screenshot shows the DISH Weblisting interface. At the top left is the DISH by METRO logo. To its right is a navigation bar with links: 'Our solutions', 'Addons', 'Pricing', and 'Resources'. Further right is the user profile 'HD*Ashley Steele' and a language selector set to 'English'. Below the navigation bar, a section titled 'Current establishment' features a dropdown menu currently showing 'CAFE PORTO'. Underneath this is a section titled 'Your tools for this establishment' containing three cards: 'DISH Reservation', 'DISH Website', and 'DISH Weblisting'. The 'DISH Weblisting' card is highlighted with an orange border and contains a checkmark icon. At the bottom, there are two columns. The left column, 'DISH ADD-ONS TO DISCOVER', includes a card for 'DISH Guest' with a description and a 'Details' link. The right column, 'DISH RESOURCES', lists 'Learn with DISH', 'Events', 'Blog', and 'Partners'.

Current establishment

CAFE PORTO

Your tools for this establishment

DISH Reservation

DISH Website

DISH Weblisting

DISH ADD-ONS TO DISCOVER
More functionality for your restaurant

DISH Guest
Record the contact data of your guests digitally: paperless, contactless, and compliant with GDPR regulations.
[Details](#) →

DISH RESOURCES
Learn with DISH

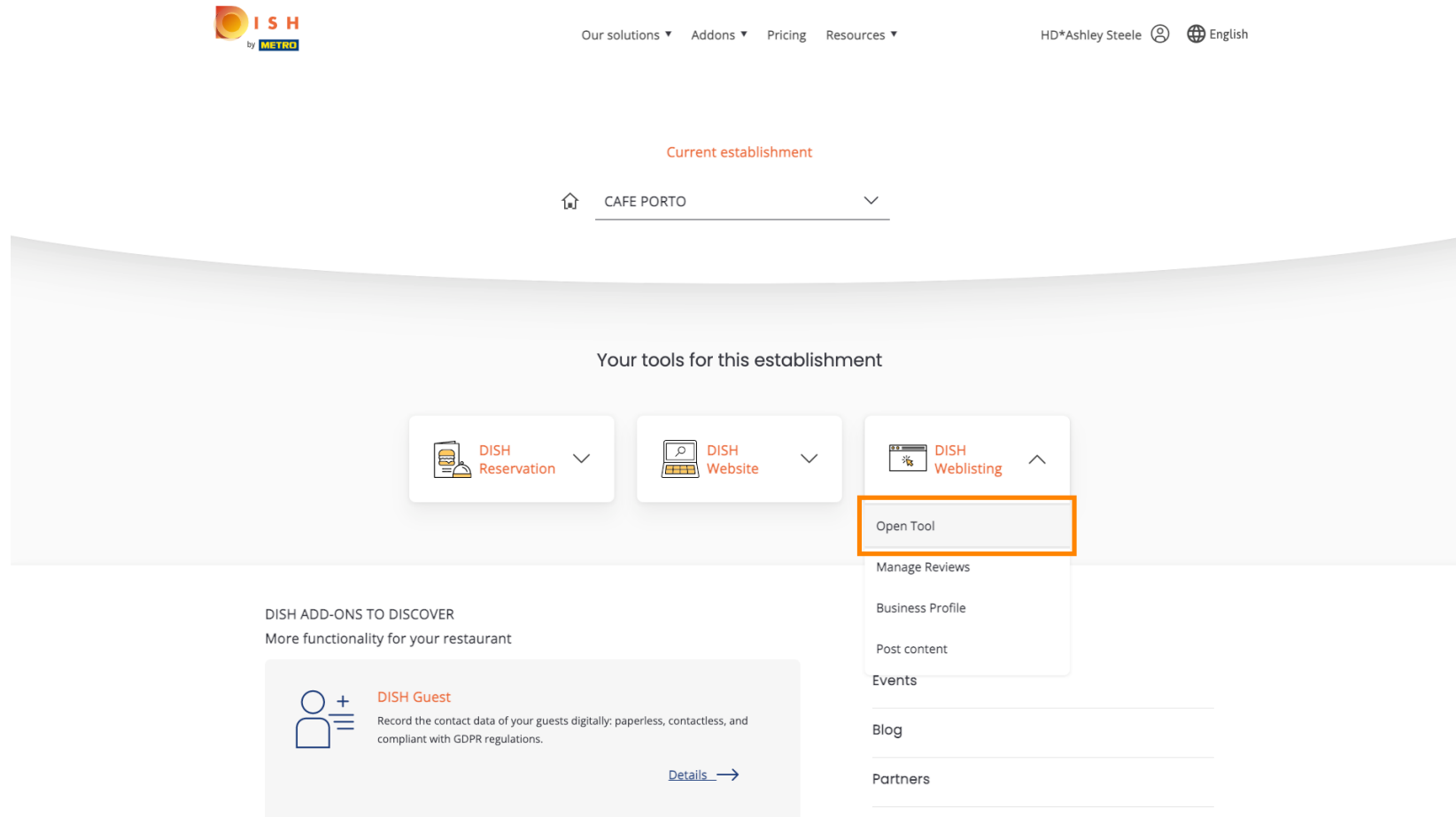
Events

Blog

Partners



Click on **Open Tool**.



The screenshot shows the DISH Weblisting interface for the establishment 'CAFE PORTO'. At the top, there is a navigation bar with the DISH by METRO logo, a menu (Our solutions, Addons, Pricing, Resources), and user information (HD*Ashley Steele, English). Below the navigation bar, the current establishment is listed as 'CAFE PORTO'. The main section is titled 'Your tools for this establishment' and contains three cards: 'DISH Reservation', 'DISH Website', and 'DISH Weblisting'. The 'DISH Weblisting' card is expanded, showing a list of tools: 'Open Tool' (highlighted with an orange border), 'Manage Reviews', 'Business Profile', 'Post content', 'Events', 'Blog', and 'Partners'. Below the tools section, there is a section titled 'DISH ADD-ONS TO DISCOVER' with the subtitle 'More functionality for your restaurant'. It features a card for 'DISH Guest' with a description: 'Record the contact data of your guests digitally: paperless, contactless, and compliant with GDPR regulations.' and a 'Details' link with a right arrow.



Thats it, you are logged in. Welcome to your DISH Weblisting dashboard.

