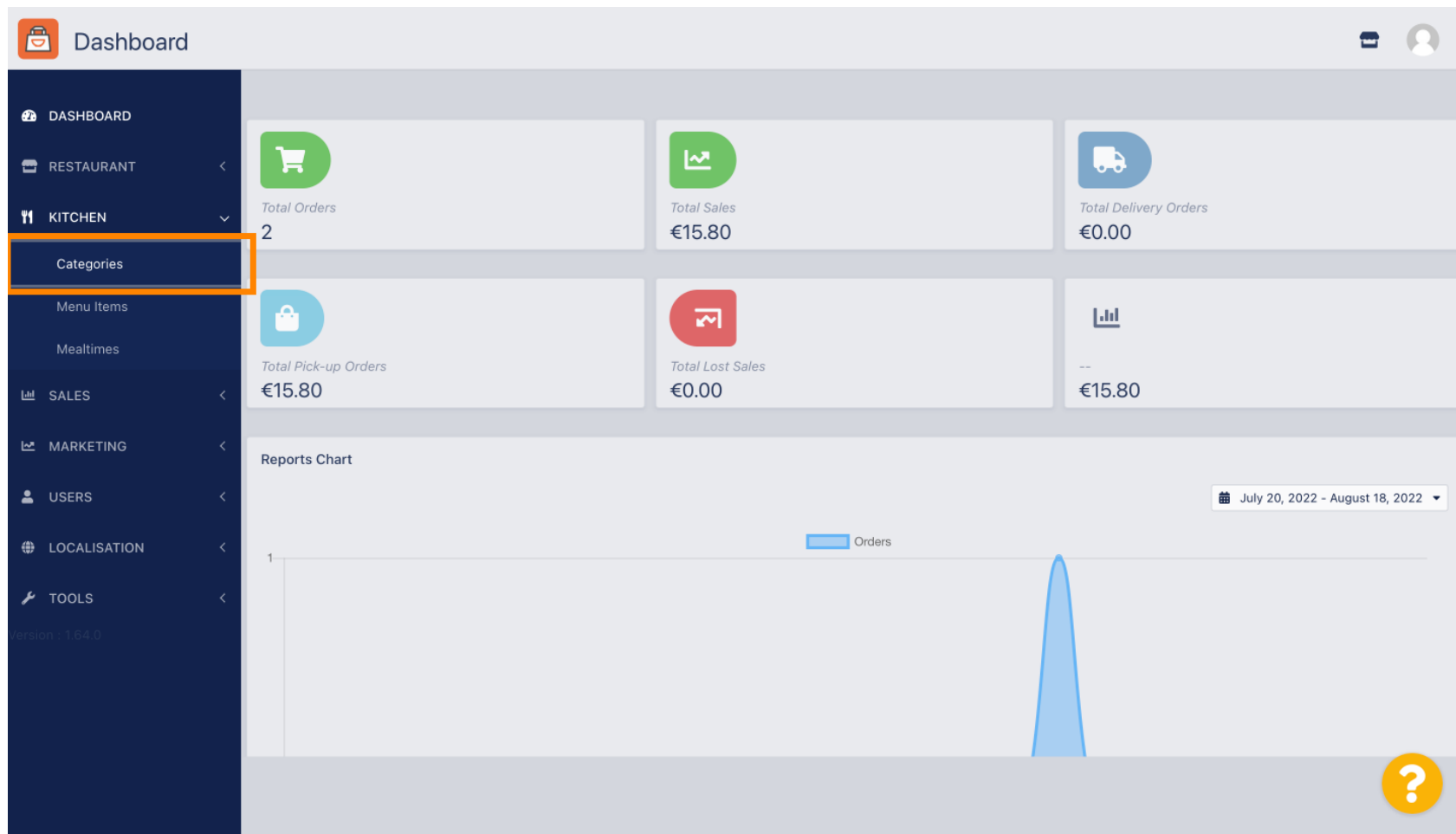




Kattintson a **Kategóriák** elemre



Dashboard

- DASHBOARD
- RESTAURANT
- KITCHEN
- Categories**
- Menu Items
- Mealtimes
- SALES
- MARKETING
- USERS
- LOCALISATION
- TOOLS

version : 1.64.0

Summary Cards:

- Total Orders: 2
- Total Sales: €15.80
- Total Delivery Orders: €0.00
- Total Pick-up Orders: €15.80
- Total Lost Sales: €0.00
- Reports Chart: -- €15.80

Reports Chart: July 20, 2022 - August 18, 2022

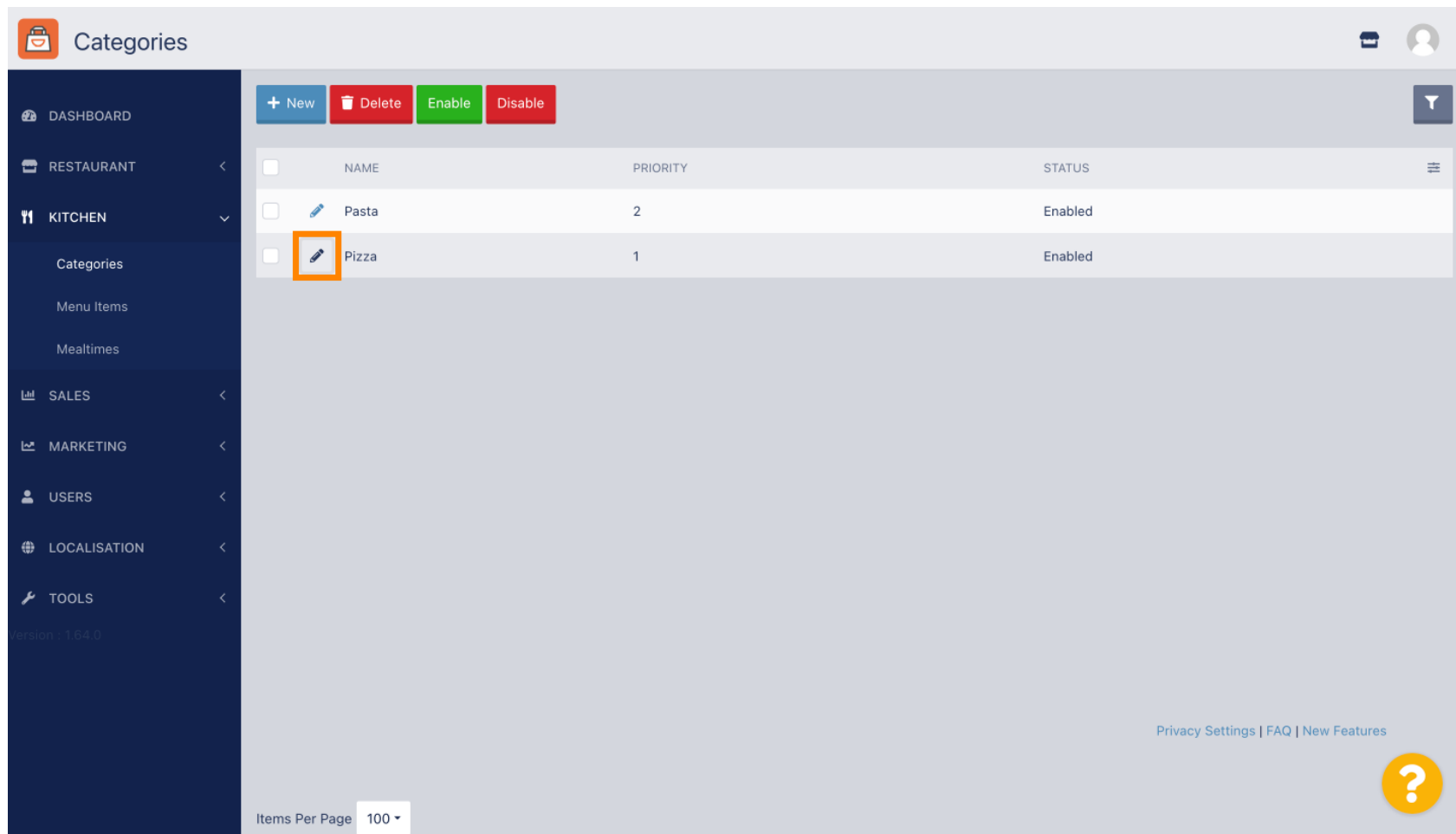
Orders

1

?



Kattintson a **ceruza ikonra** .



Categories


+ New Delete Enable Disable

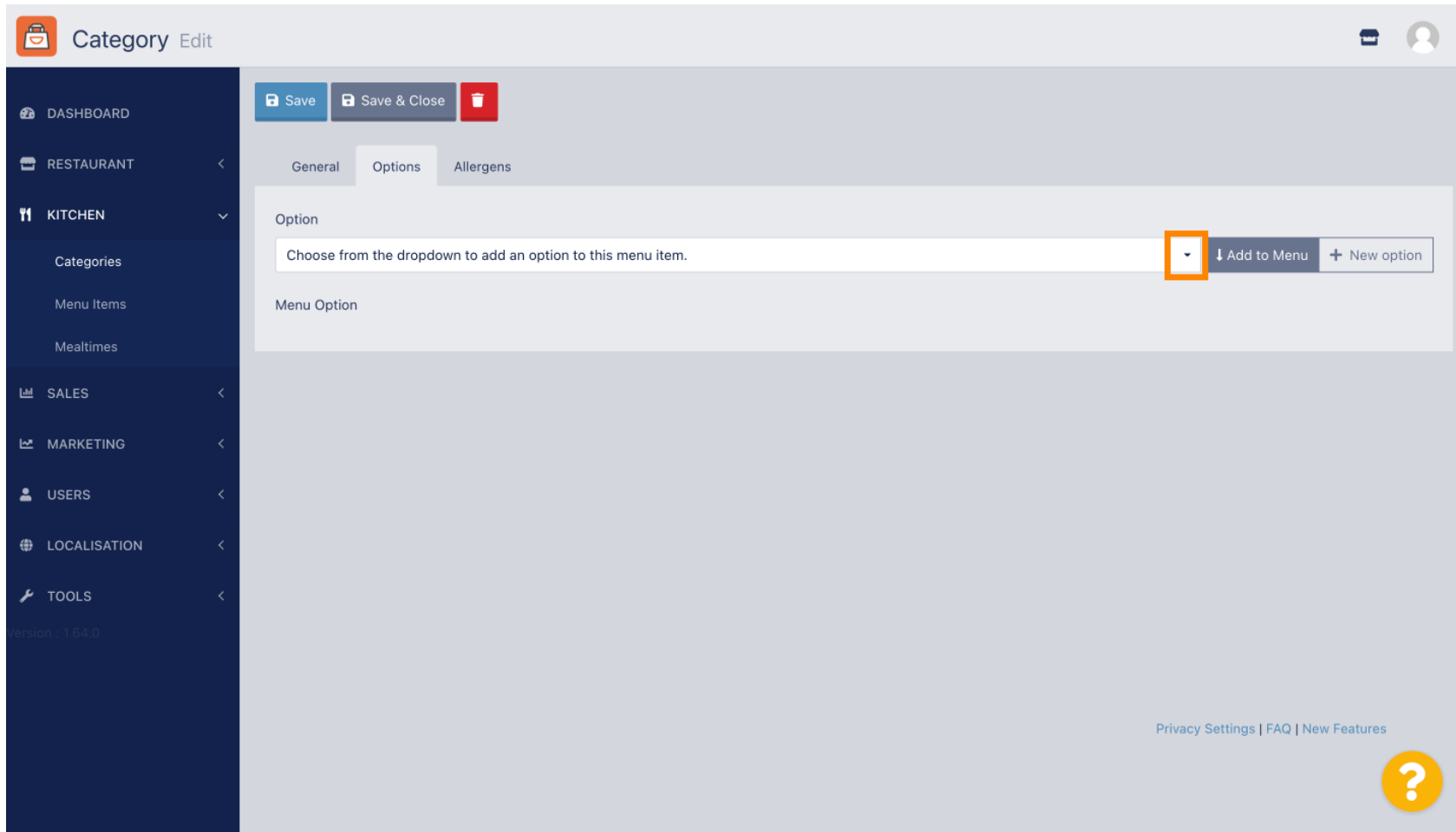
	NAME	PRIORITY	STATUS
<input type="checkbox"/>	Pasta	2	Enabled
<input type="checkbox"/>	Pizza	1	Enabled

Items Per Page 100

Privacy Settings | FAQ | New Features

Version : 1.64.0

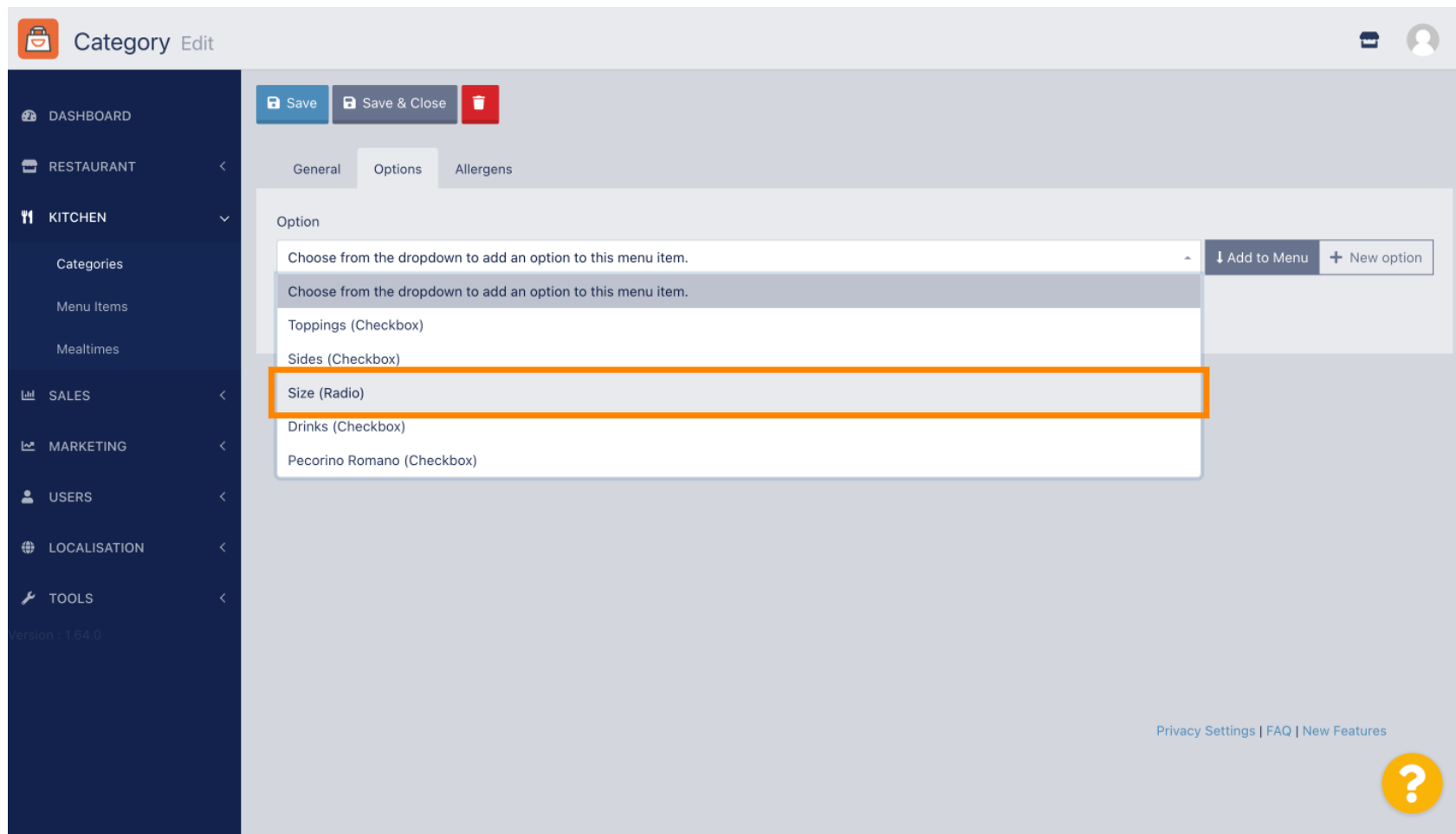
 Kattintson a **Beállítások** fülre, és nyissa meg a **legördülő menüt** .



The screenshot displays the 'Category Edit' interface. On the left is a dark blue sidebar with a menu containing: DASHBOARD, RESTAURANT, KITCHEN (expanded), Categories, Menu Items, Mealtimes, SALES, MARKETING, USERS, LOCALISATION, and TOOLS. The main content area has a header with 'Category Edit' and a user profile icon. Below the header are three tabs: 'General', 'Options' (selected), and 'Allergens'. At the top of the 'Options' tab are three buttons: 'Save', 'Save & Close', and a red trash icon. The 'Option' section features a text input field with the placeholder 'Choose from the dropdown to add an option to this menu item.' To the right of the input field is a dropdown arrow icon, which is highlighted with an orange square. Further right are two buttons: 'Add to Menu' and '+ New option'. Below the input field is a 'Menu Option' label. At the bottom right of the interface, there is a footer with links for 'Privacy Settings', 'FAQ', and 'New Features', and a yellow circular help icon with a question mark.



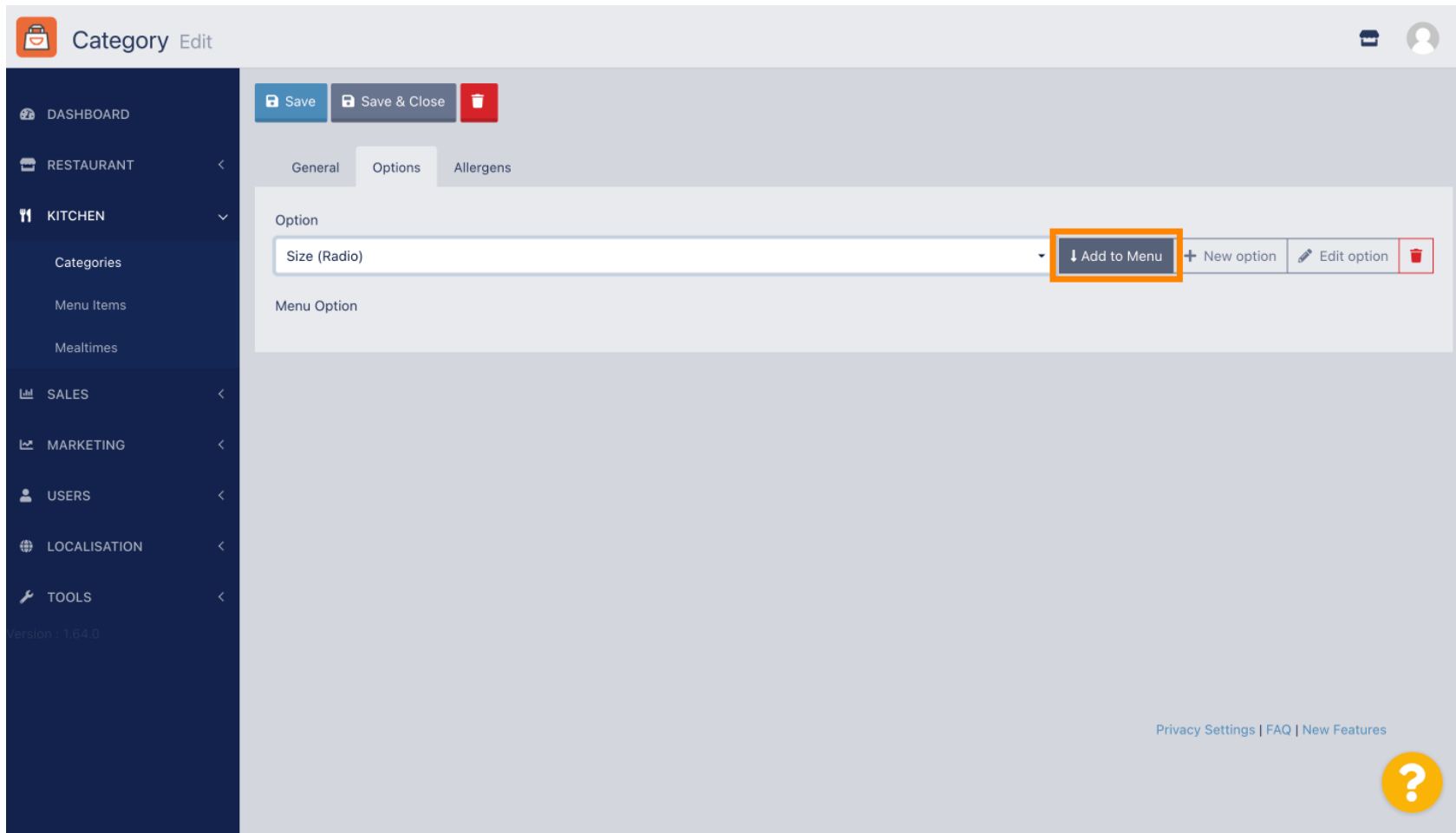
Válassza ki az előre meghatározott **beállításokat**, vagy hozzon létre egy újat.



The screenshot shows the 'Category Edit' interface. On the left is a dark blue sidebar with navigation links: DASHBOARD, RESTAURANT, KITCHEN (expanded), Categories, Menu Items, Mealtimes, SALES, MARKETING, USERS, LOCALISATION, and TOOLS. The main area has a top bar with 'Save', 'Save & Close', and a trash icon. Below this are tabs for 'General', 'Options', and 'Allergens'. The 'Options' tab is active, showing a list of options: 'Choose from the dropdown to add an option to this menu item.' (twice), 'Toppings (Checkbox)', 'Sides (Checkbox)', 'Size (Radio)', 'Drinks (Checkbox)', and 'Pecorino Romano (Checkbox)'. The 'Size (Radio)' option is highlighted with an orange border. To the right of the list are buttons for 'Add to Menu' and '+ New option'. At the bottom right, there is a 'Privacy Settings | FAQ | New Features' link and a yellow question mark icon.

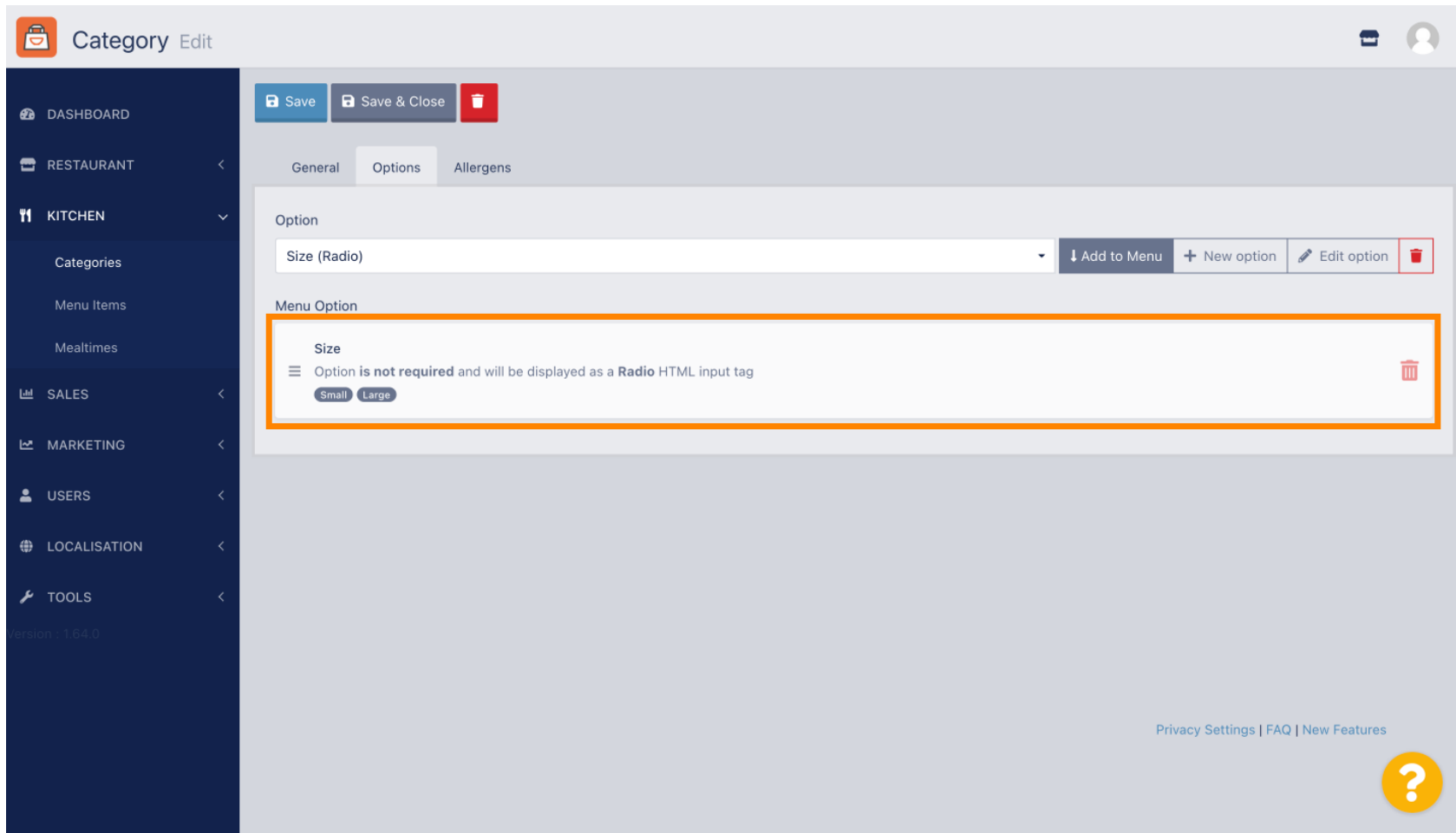


Kattintson a **Hozzáadás a menühöz** elemre.



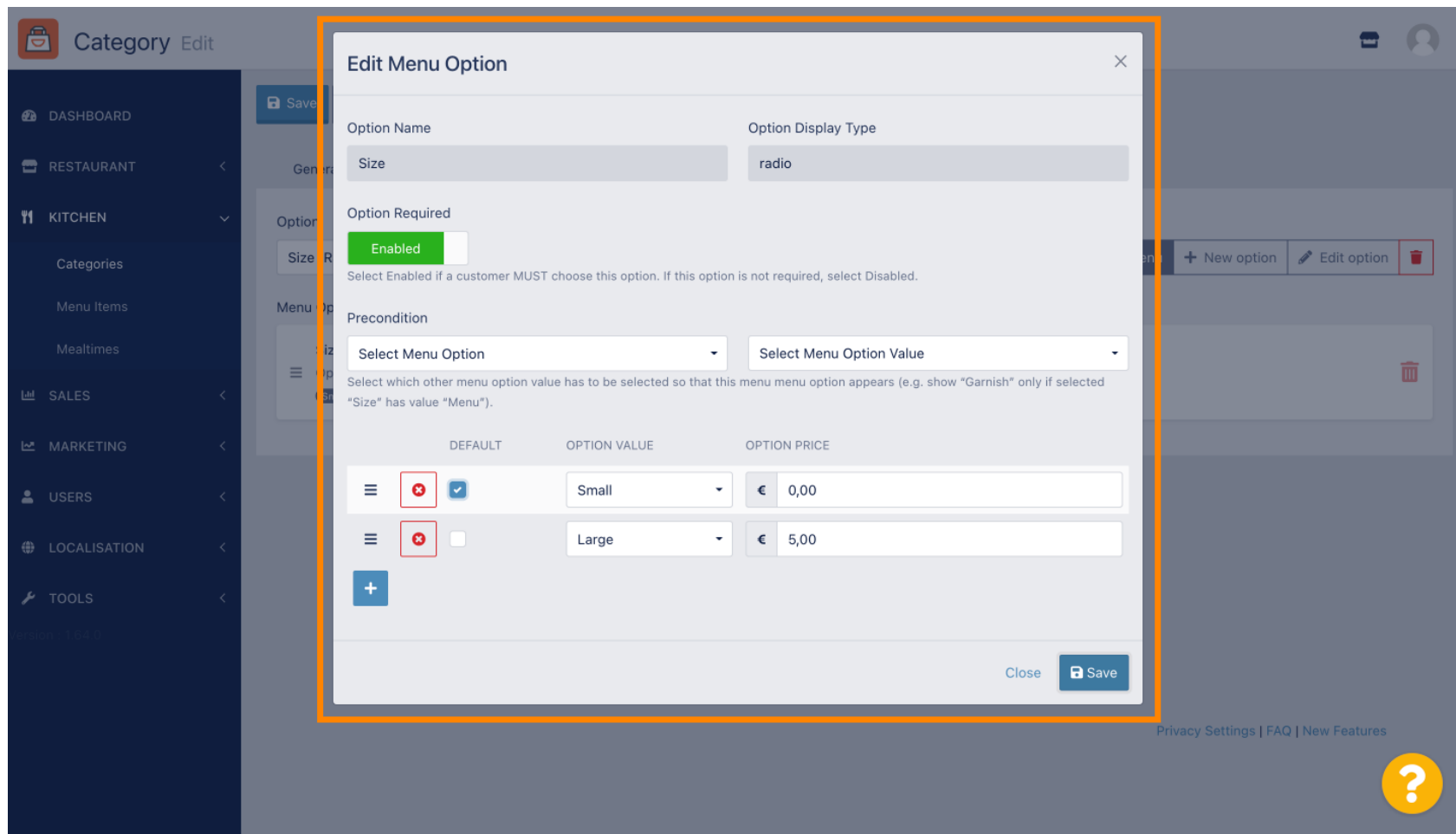
The screenshot displays the 'Category Edit' interface. On the left is a dark blue sidebar with a menu containing: DASHBOARD, RESTAURANT, KITCHEN (expanded), Categories, Menu Items, Mealtimes, SALES, MARKETING, USERS, LOCALISATION, and TOOLS. The main area has a header with 'Category Edit' and a user profile icon. Below the header are three tabs: 'General', 'Options' (selected), and 'Allergens'. At the top of the 'Options' tab are three buttons: 'Save', 'Save & Close', and a red trash icon. The 'Option' section shows a dropdown menu with 'Size (Radio)' selected. To the right of the dropdown is a button labeled '↓ Add to Menu', which is highlighted with an orange border. Further right are buttons for '+ New option', 'Edit option', and a red trash icon. The 'Menu Option' section is currently empty. At the bottom right of the interface, there is a link for 'Privacy Settings | FAQ | New Features' and a yellow circular help icon with a question mark.

 A menüpontok adatainak szerkesztéséhez kattintson a menüpontra.



The screenshot displays the 'Category Edit' interface. On the left is a dark blue sidebar with a menu containing: DASHBOARD, RESTAURANT, KITCHEN (expanded), Categories, Menu Items, Mealtimes, SALES, MARKETING, USERS, LOCALISATION, and TOOLS. The main area is titled 'Category Edit' and has tabs for 'General', 'Options', and 'Allergens'. The 'Options' tab is active, showing a list of 'Option' items. The first option is 'Size (Radio)', which is highlighted with an orange border. Below it, the 'Menu Option' section shows 'Size' with a description: 'Option is not required and will be displayed as a Radio HTML input tag'. Under this description are two radio buttons labeled 'Small' and 'Large'. The 'Small' button is selected. At the bottom right of the interface, there is a yellow circle with a question mark icon.

Itt módosíthatja az adatokat. Kattintson a **Mentés** gombra .



Edit Menu Option

Option Name: Size

Option Display Type: radio

Option Required: ☒ Enabled
Select Enabled if a customer MUST choose this option. If this option is not required, select Disabled.

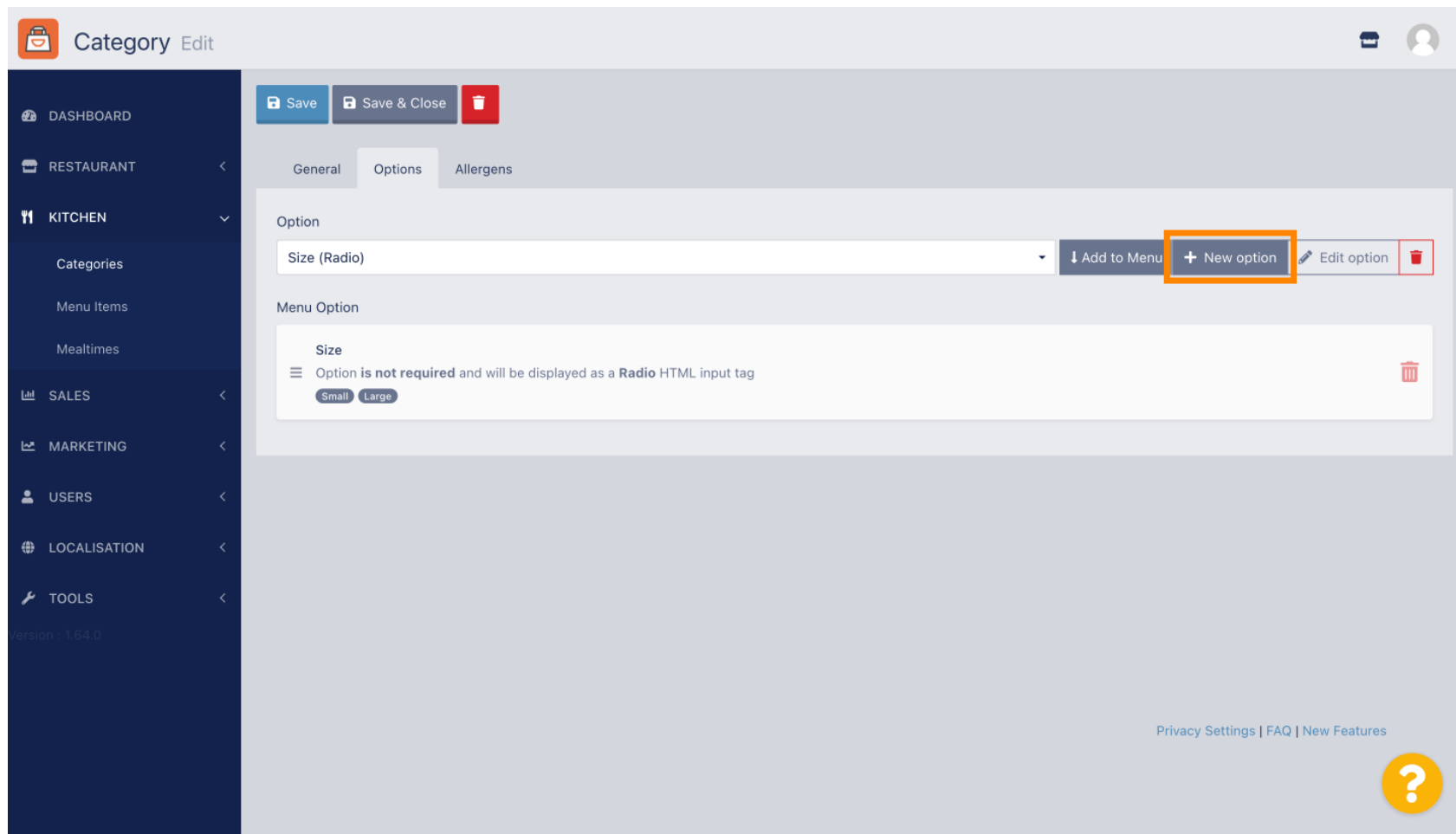
Precondition: Select Menu Option, Select Menu Option Value
Select which other menu option value has to be selected so that this menu menu option appears (e.g. show "Garnish" only if selected "Size" has value "Menu").

DEFAULT	OPTION VALUE	OPTION PRICE
<input checked="" type="checkbox"/>	Small	€ 0,00
<input type="checkbox"/>	Large	€ 5,00

+ New option

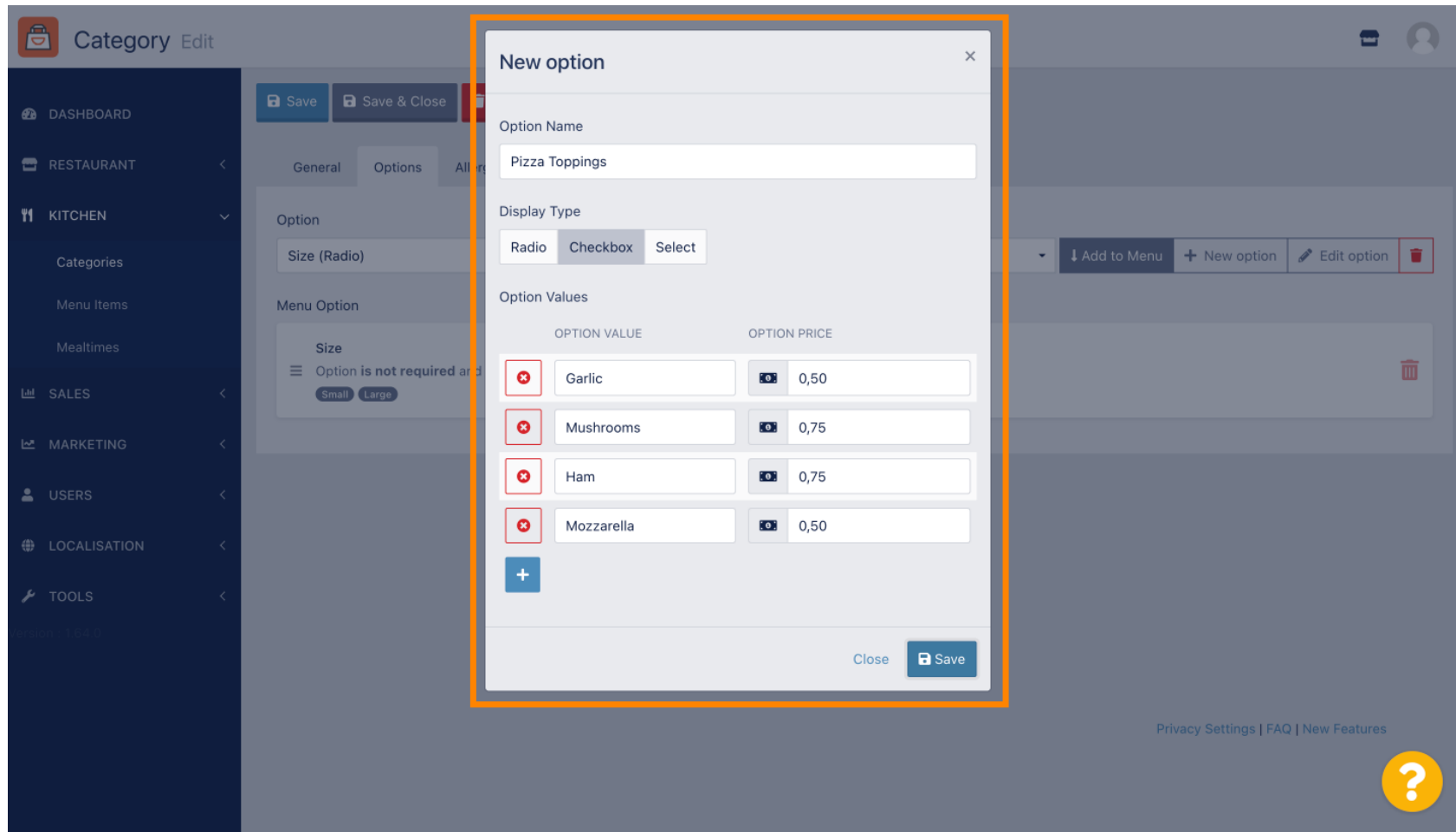
Close Save

Új menüopció létrehozásához kattintson az **Új opció** gombra .



The screenshot displays the 'Category Edit' interface. On the left is a dark blue sidebar with navigation links: DASHBOARD, RESTAURANT, KITCHEN (expanded), Categories, Menu Items, Mealtimes, SALES, MARKETING, USERS, LOCALISATION, and TOOLS. The main content area has a top bar with 'Save', 'Save & Close', and a trash icon. Below this are tabs for 'General', 'Options' (selected), and 'Allergens'. In the 'Options' tab, there's an 'Option' dropdown menu currently showing 'Size (Radio)'. To its right are buttons for 'Add to Menu', '+ New option' (highlighted with an orange box), 'Edit option', and a trash icon. Below the dropdown is a 'Menu Option' section for 'Size', which includes a note: 'Option is not required and will be displayed as a Radio HTML input tag'. At the bottom right of the interface, there are links for 'Privacy Settings', 'FAQ', and 'New Features', along with a yellow question mark icon.

Adja meg a **kívánt adatokat** , majd kattintson a **Mentés** gombra .



The screenshot shows the 'Category Edit' interface with a modal window titled 'New option' for 'Pizza Toppings'. The modal is highlighted with an orange border. The background interface includes a sidebar with navigation links (DASHBOARD, RESTAURANT, KITCHEN, SALES, MARKETING, USERS, LOCALISATION, TOOLS) and a main content area with tabs for 'General', 'Options', and 'Allergens'. The 'Options' tab is active, showing a table of menu options.

New option modal details:

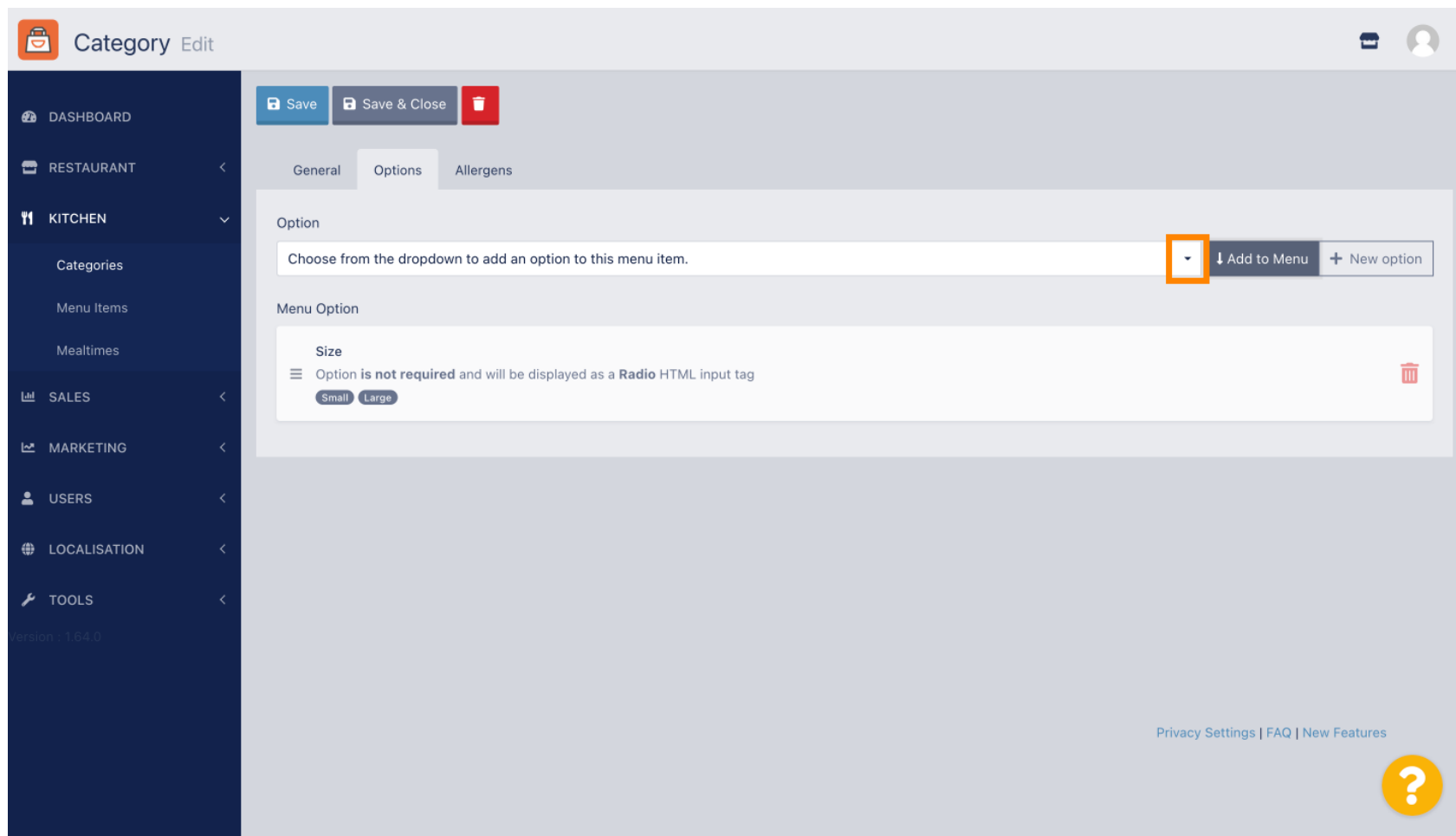
- Option Name:** Pizza Toppings
- Display Type:** Radio, Checkbox, Select (Radio is selected)
- Option Values:**

OPTION VALUE	OPTION PRICE
Garlic	0,50
Mushrooms	0,75
Ham	0,75
Mozzarella	0,50

The modal includes a 'Close' button and a 'Save' button at the bottom right.



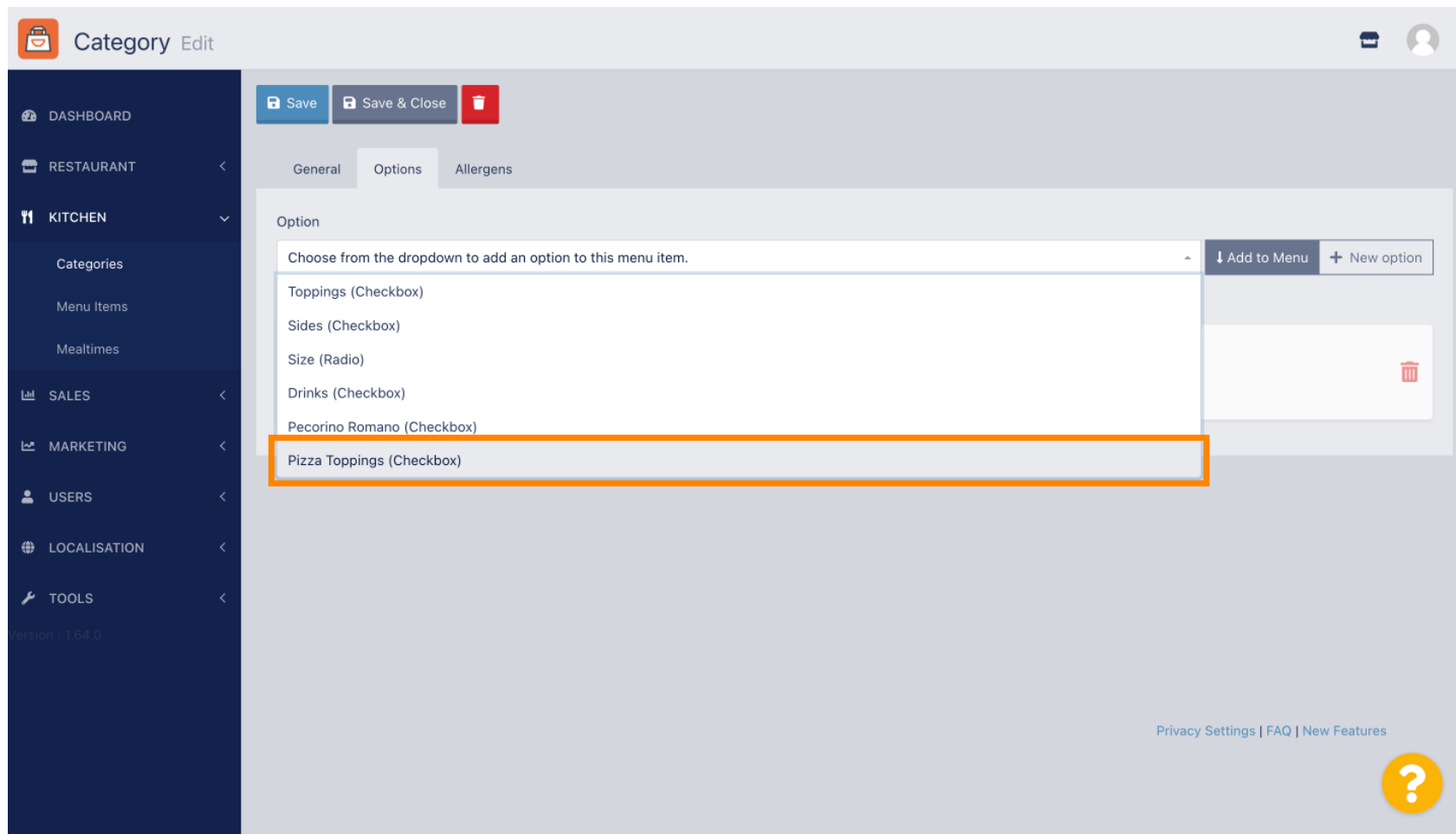
Az előzőleg létrehozott menüopció kategóriához való hozzáadásához nyissa meg a **legördülő menüt**, és kövesse a következő lépést.



The screenshot shows the 'Category Edit' interface. On the left is a dark blue sidebar with a menu containing: DASHBOARD, RESTAURANT, KITCHEN (expanded), Categories, Menu Items, Mealtimes, SALES, MARKETING, USERS, LOCALISATION, and TOOLS. The main area has a header with 'Category Edit' and a user profile icon. Below the header are three tabs: 'General', 'Options' (selected), and 'Allergens'. In the 'Options' tab, there is a section titled 'Option' with a text input field containing the placeholder 'Choose from the dropdown to add an option to this menu item.' To the right of the input field is a dropdown menu icon, which is highlighted with an orange box. Next to the dropdown are two buttons: 'Add to Menu' and '+ New option'. Below the 'Option' section is a 'Menu Option' section with a 'Size' label and a text input field containing the placeholder 'Option is not required and will be displayed as a Radio HTML input tag'. Below this input field are two radio buttons: 'Small' and 'Large'. A red trash icon is located to the right of the 'Menu Option' section. At the bottom right of the interface, there is a footer with links for 'Privacy Settings', 'FAQ', and 'New Features', and a yellow circular help icon with a question mark.



Válassza ki a **menüpontot** .



Category Edit

Save Save & Close

General Options Allergens

Option

Choose from the dropdown to add an option to this menu item.

↓ Add to Menu + New option

Toppings (Checkbox)

Sides (Checkbox)

Size (Radio)

Drinks (Checkbox)

Pecorino Romano (Checkbox)

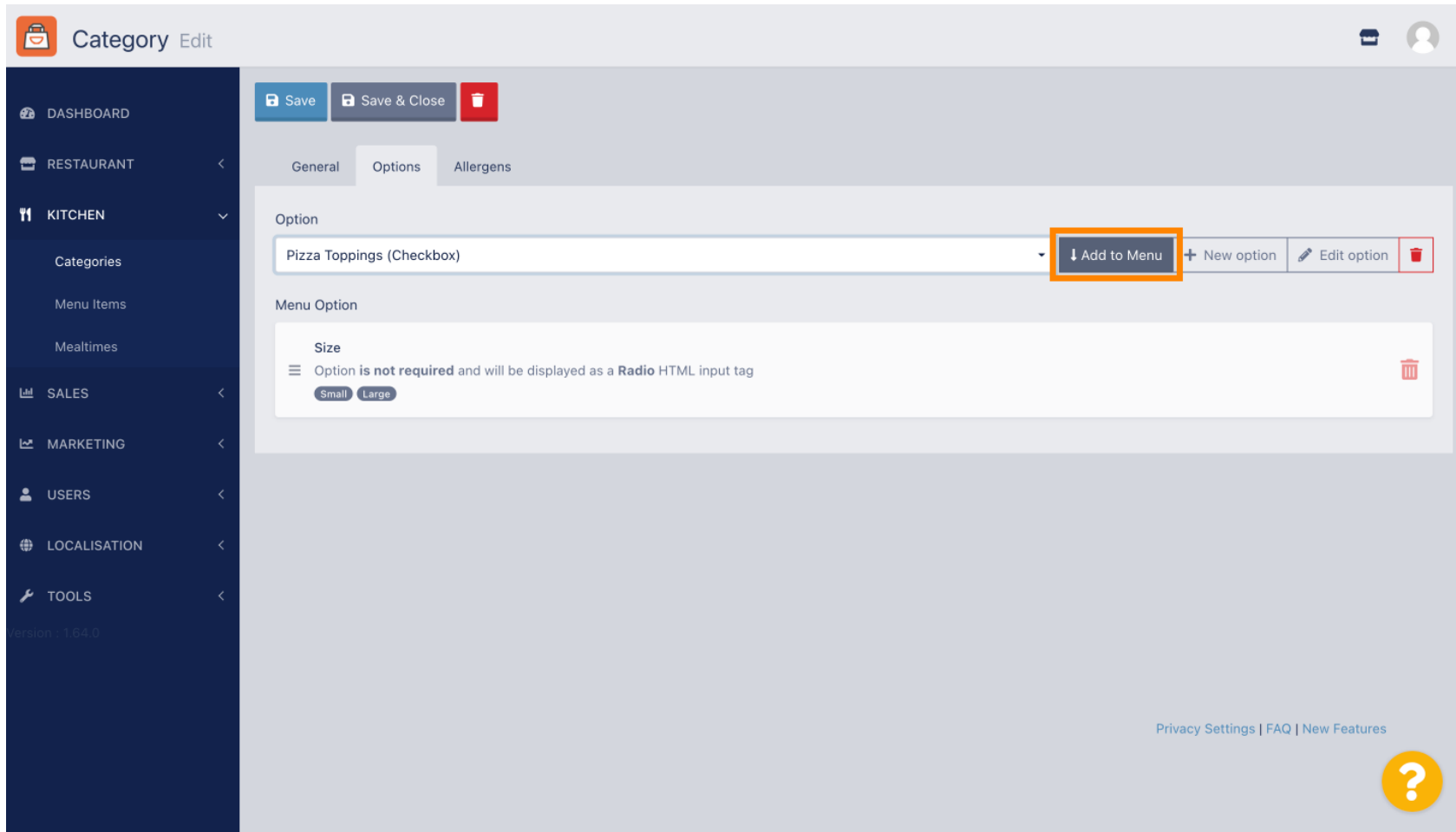
Pizza Toppings (Checkbox)

Privacy Settings | FAQ | New Features

?



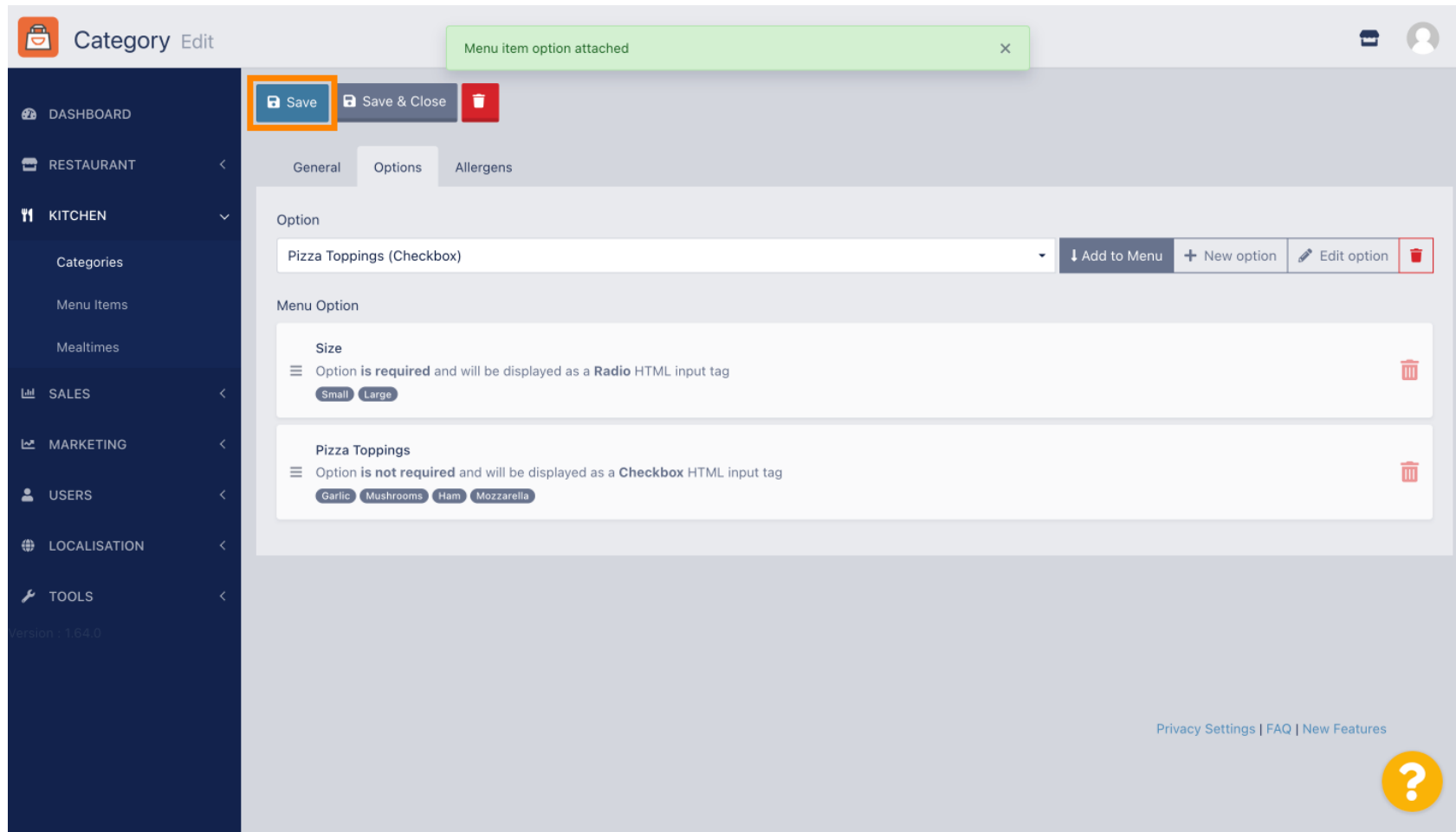
Kattintson a **Hozzáadás a menühöz** elemre .



The screenshot displays the 'Category Edit' interface. On the left is a dark blue sidebar with a menu containing: DASHBOARD, RESTAURANT, KITCHEN (expanded), Categories, Menu Items, Mealtimes, SALES, MARKETING, USERS, LOCALISATION, and TOOLS. The main content area has a header with 'Category Edit' and a user profile icon. Below the header are three tabs: 'General', 'Options' (selected), and 'Allergens'. At the top of the 'Options' tab are three buttons: 'Save', 'Save & Close', and a red trash icon. The 'Option' section shows a dropdown menu with 'Pizza Toppings (Checkbox)' selected. To the right of the dropdown are four buttons: 'Add to Menu' (highlighted with an orange box), '+ New option', 'Edit option', and a red trash icon. The 'Menu Option' section shows a 'Size' label, a note that 'Option is not required and will be displayed as a Radio HTML input tag', and two radio buttons labeled 'Small' and 'Large'. At the bottom right of the main area are links for 'Privacy Settings', 'FAQ', and 'New Features', along with a yellow circular help icon containing a question mark.

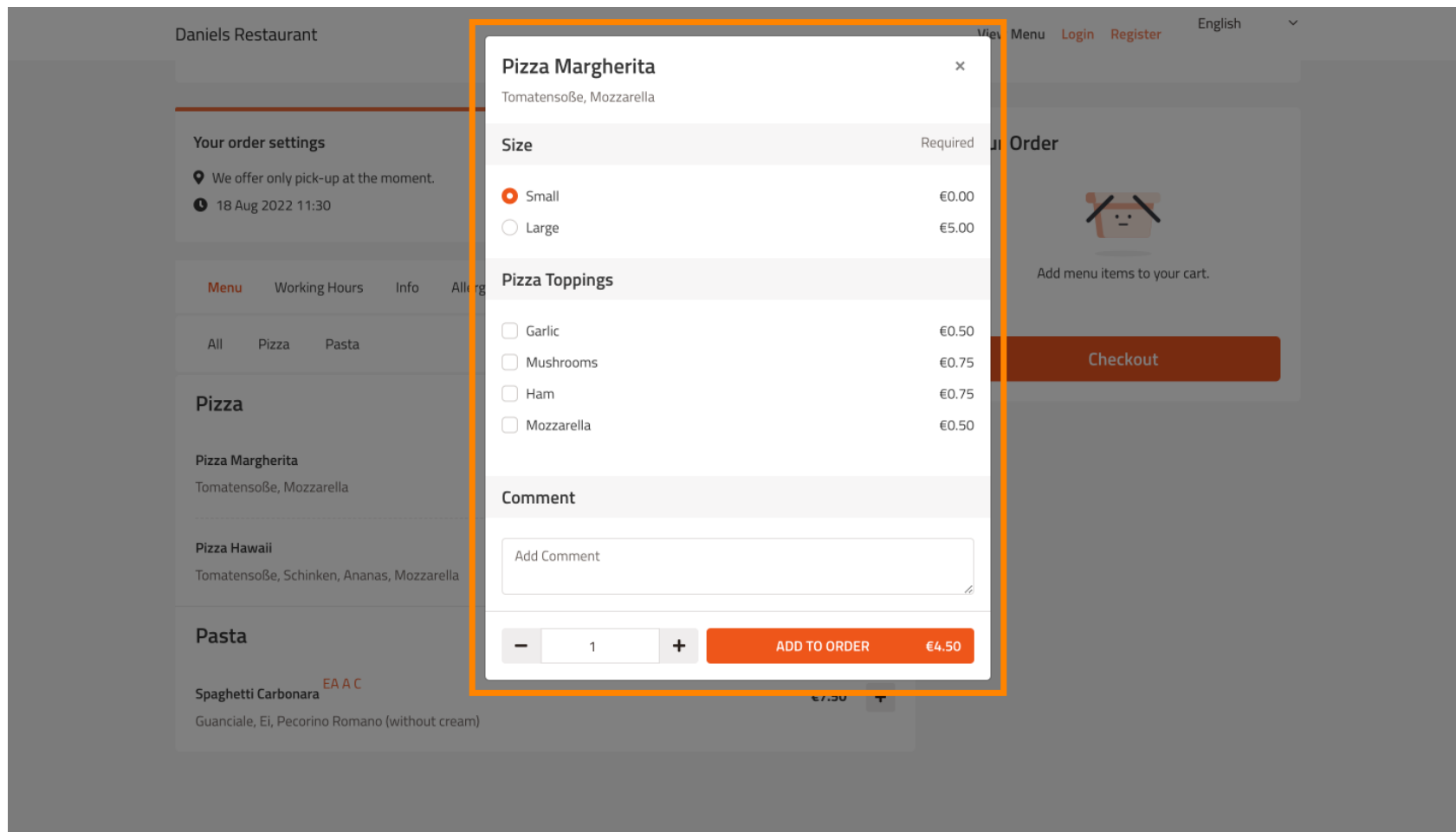


Kattintson a **Mentés** gombra .



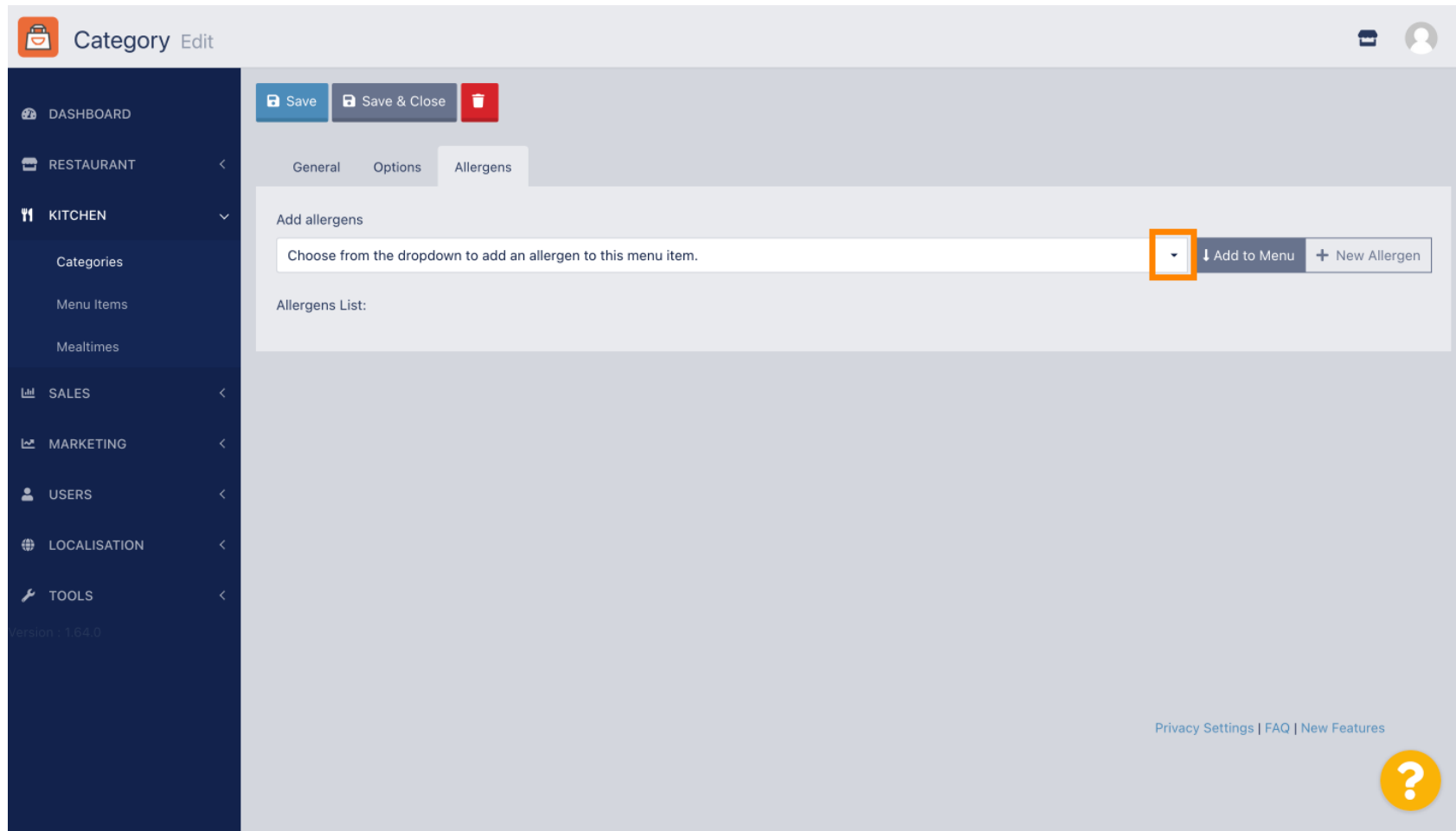
The screenshot shows the 'Category Edit' interface. A green notification banner at the top states 'Menu item option attached'. The left sidebar contains a navigation menu with categories like DASHBOARD, RESTAURANT, KITCHEN, SALES, MARKETING, USERS, LOCALISATION, and TOOLS. The 'KITCHEN' section is expanded, showing 'Categories', 'Menu Items', and 'Mealtimes'. The 'Categories' sub-section is selected. The main content area has tabs for 'General', 'Options', and 'Allergens'. The 'Options' tab is active, showing a list of menu options. The first option is 'Pizza Toppings (Checkbox)', which is highlighted with a blue box. To its right are buttons for 'Add to Menu', 'New option', 'Edit option', and a delete icon. Below this, there are two 'Menu Option' entries: 'Size' (with 'Small' and 'Large' radio buttons) and 'Pizza Toppings' (with 'Garlic', 'Mushrooms', 'Ham', and 'Mozzarella' checkbox buttons). A yellow question mark icon is located in the bottom right corner.

 A menü opciók már elérhetőek az ÉTELRENDSZER webáruházában.





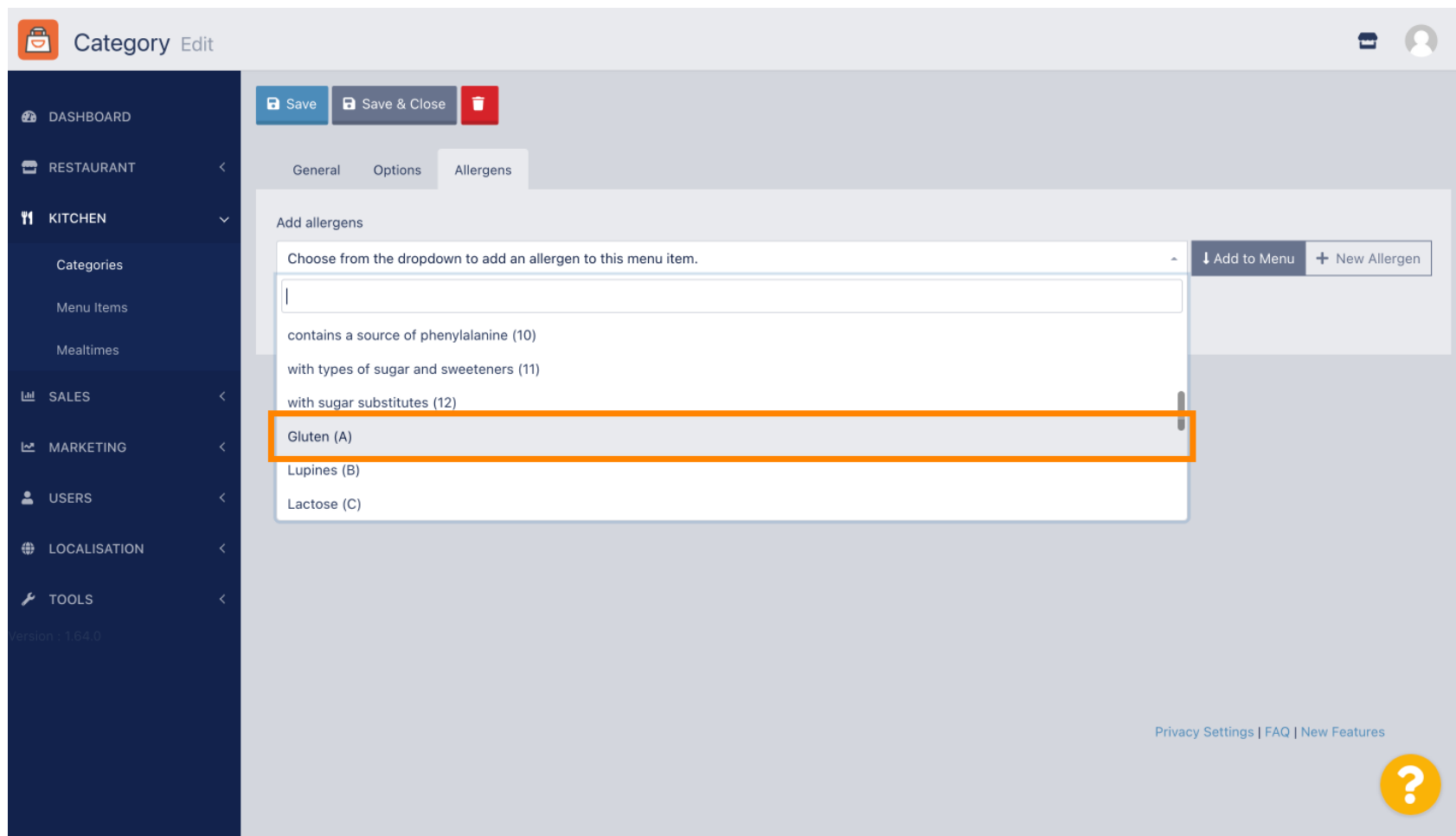
Allergének hozzáadásához lépjen az **Allergének** elemre, és nyissa meg a **legördülő menüt** .



The screenshot shows the 'Category Edit' interface. On the left is a dark blue sidebar with a menu containing: DASHBOARD, RESTAURANT, KITCHEN (expanded), Categories, Menu Items, Mealtimes, SALES, MARKETING, USERS, LOCALISATION, and TOOLS. The main area has a light gray header with 'Category Edit' and a user profile icon. Below the header are three tabs: General, Options, and Allergens. The 'Allergens' tab is active. It contains a section 'Add allergens' with a text input field that says 'Choose from the dropdown to add an allergen to this menu item.' To the right of the input field is a dropdown menu icon, which is highlighted with an orange box. Next to the dropdown are two buttons: 'Add to Menu' and 'New Allergen'. Below the input field is an 'Allergens List:' section. At the bottom right of the interface, there is a footer with links for 'Privacy Settings', 'FAQ', and 'New Features', and a yellow circular help icon with a question mark.



Válassza ki azokat az **allergéneket** , amelyekre szüksége van a DISH Order webáruházban való megjelenésre.



Category Edit

Save Save & Close

General Options **Allergens**

Add allergens

Choose from the dropdown to add an allergen to this menu item.

↓ Add to Menu + New Allergen

contains a source of phenylalanine (10)

with types of sugar and sweeteners (11)

with sugar substitutes (12)

Gluten (A)

Lupines (B)

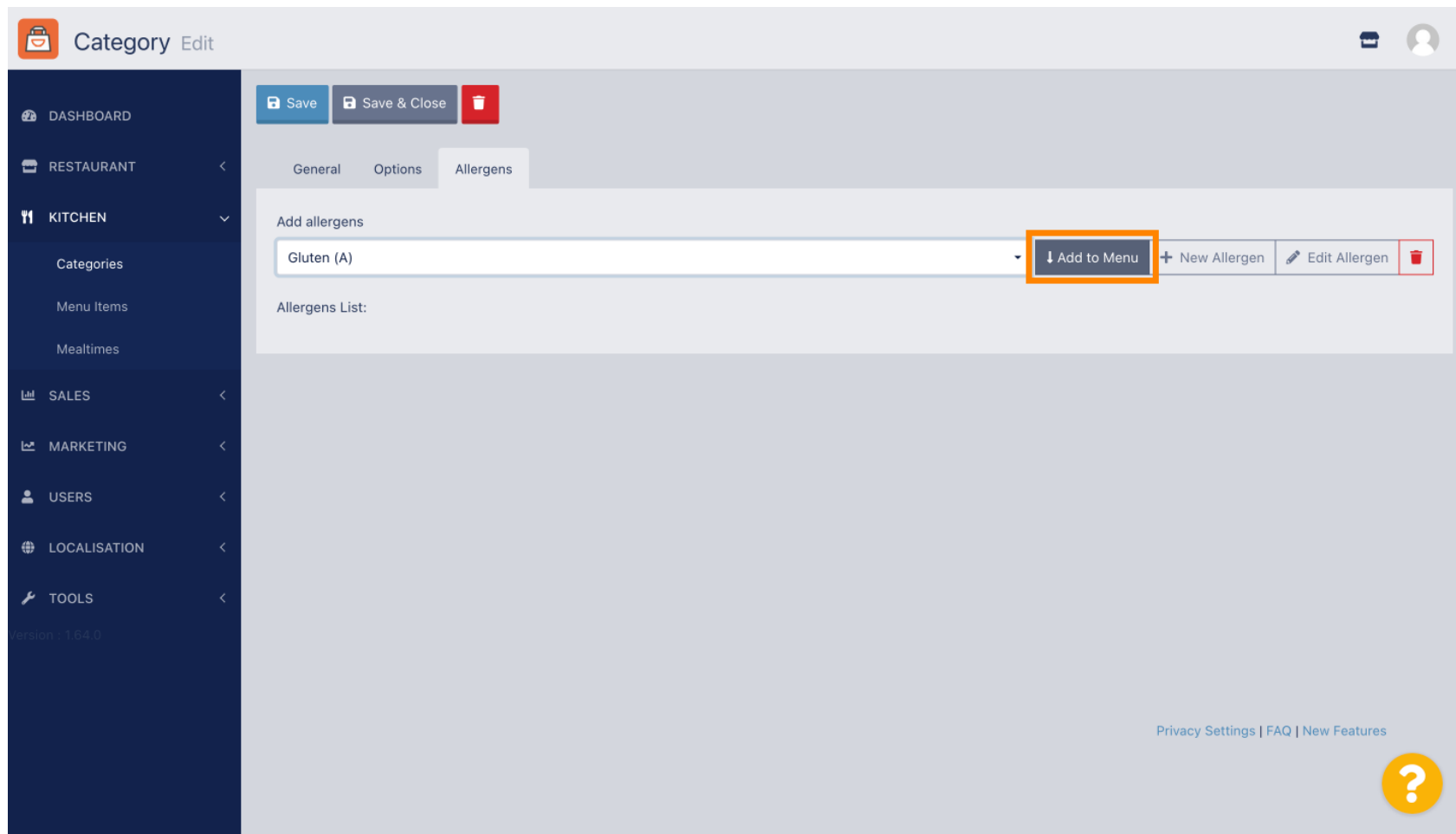
Lactose (C)

Privacy Settings | FAQ | New Features

?



Kattintson a **Hozzáadás a menühöz** elemre .



Category Edit

Save Save & Close

General Options **Allergens**

Add allergens

Gluten (A) ↓ Add to Menu + New Allergen Edit Allergen

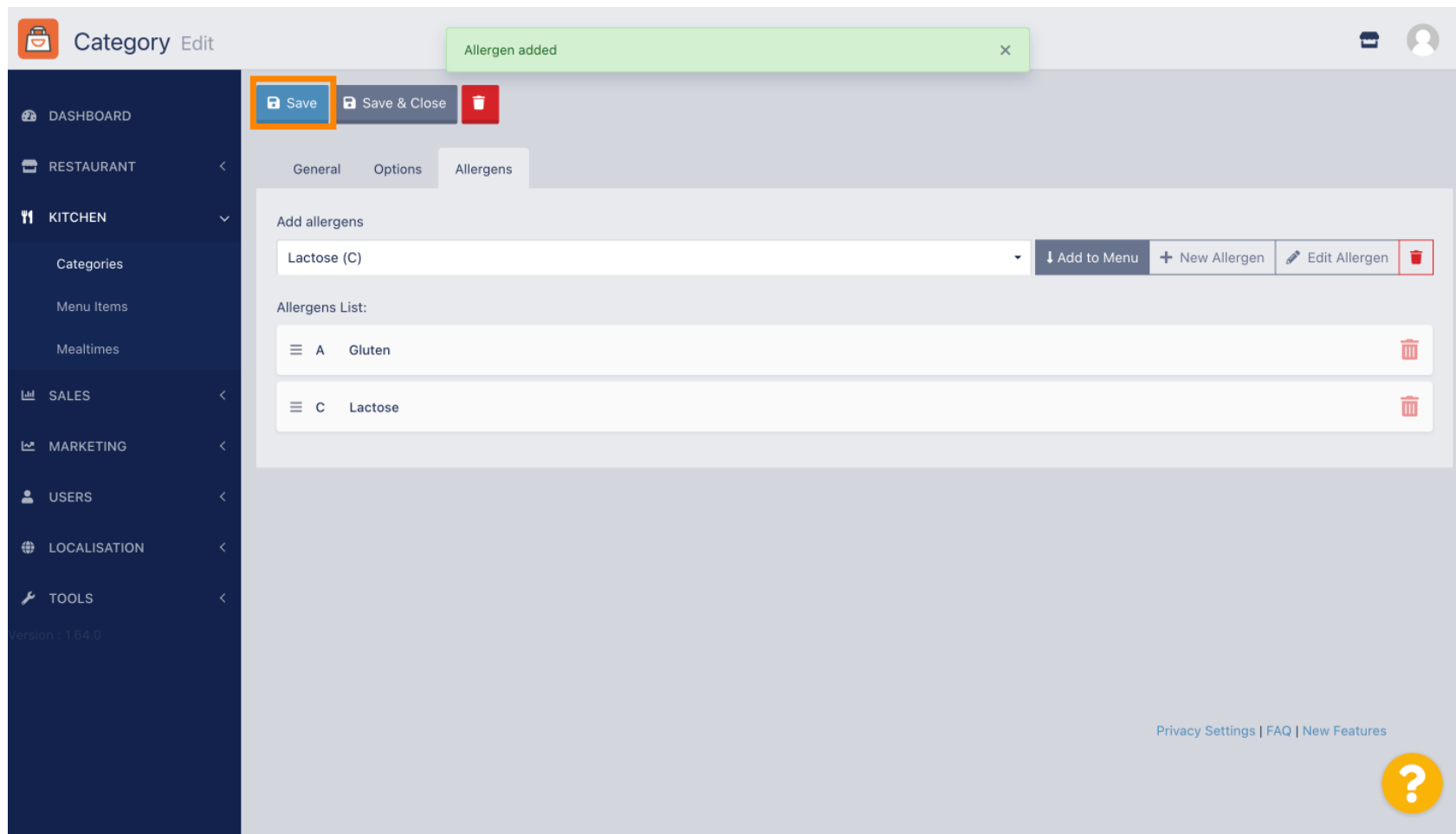
Allergens List:

Privacy Settings | FAQ | New Features

Version : 1.64.0



Ha végzett, kattintson a **Mentés** gombra .



The screenshot shows the 'Category Edit' interface. At the top, there's a green notification bar that says 'Allergen added'. Below it, there are three buttons: 'Save' (highlighted with an orange box), 'Save & Close', and a red trash icon. The interface has a sidebar on the left with various menu items like 'DASHBOARD', 'RESTAURANT', 'KITCHEN', 'SALES', 'MARKETING', 'USERS', 'LOCALISATION', and 'TOOLS'. The main content area is titled 'Category Edit' and has three tabs: 'General', 'Options', and 'Allergens'. The 'Allergens' tab is active, showing an 'Add allergens' section with a dropdown menu set to 'Lactose (C)' and buttons for 'Add to Menu', 'New Allergen', 'Edit Allergen', and a red trash icon. Below this is an 'Allergens List' with two entries: 'A Gluten' and 'C Lactose', each with a red trash icon. At the bottom right, there's a yellow question mark icon and links for 'Privacy Settings', 'FAQ', and 'New Features'.

 Az **allergének** már elérhetőek a DISH Order webáruházban.

Daniels Restaurant

Poland

[View Menu](#)
[Login](#)
[Register](#)
English

Your order settings [Edit](#)

We offer only pick-up at the moment.

18 Aug 2022 11:30

Menu Working Hours Info Allergens

All Pizza Pasta

Pizza ^

Pizza Margherita **A C** €4.50 +
 Tomatensoße, Mozzarella

Pizza Hawaii **A C** €6.80 +
 Tomatensoße, Schinken, Ananas, Mozzarella

Pasta ^

Spaghetti Carbonara **EA A C** €7.50 +
 Guanciale, Ei, Pecorino Romano (without cream)

Your Order

Add menu items to your cart.

Checkout



Ez az, kész.

Daniels Restaurant

Poland

[View Menu](#)
[Login](#)
[Register](#)


English

Your order settings [Edit](#)

📍 We offer only pick-up at the moment.

🕒 18 Aug 2022 11:30

Your Order



Add menu items to your cart.

[Checkout](#)

Menu Working Hours Info Allergens

All Pizza Pasta

Pizza

Pizza Margherita ^{AC}

Tomatensoße, Mozzarella

Pizza Hawaii ^{AC}

Tomatensoße, Schinken, Ananas, Mozzarella

€6.80 +

Pasta

Spaghetti Carbonara ^{EAA C}

Guanciale, Ei, Pecorino Romano (without cream)

€7.50 +

Contained Allergens & Additives X

Labelling	Allergen / Additive
A	Gluten
C	Lactose



Scan to go to the interactive player