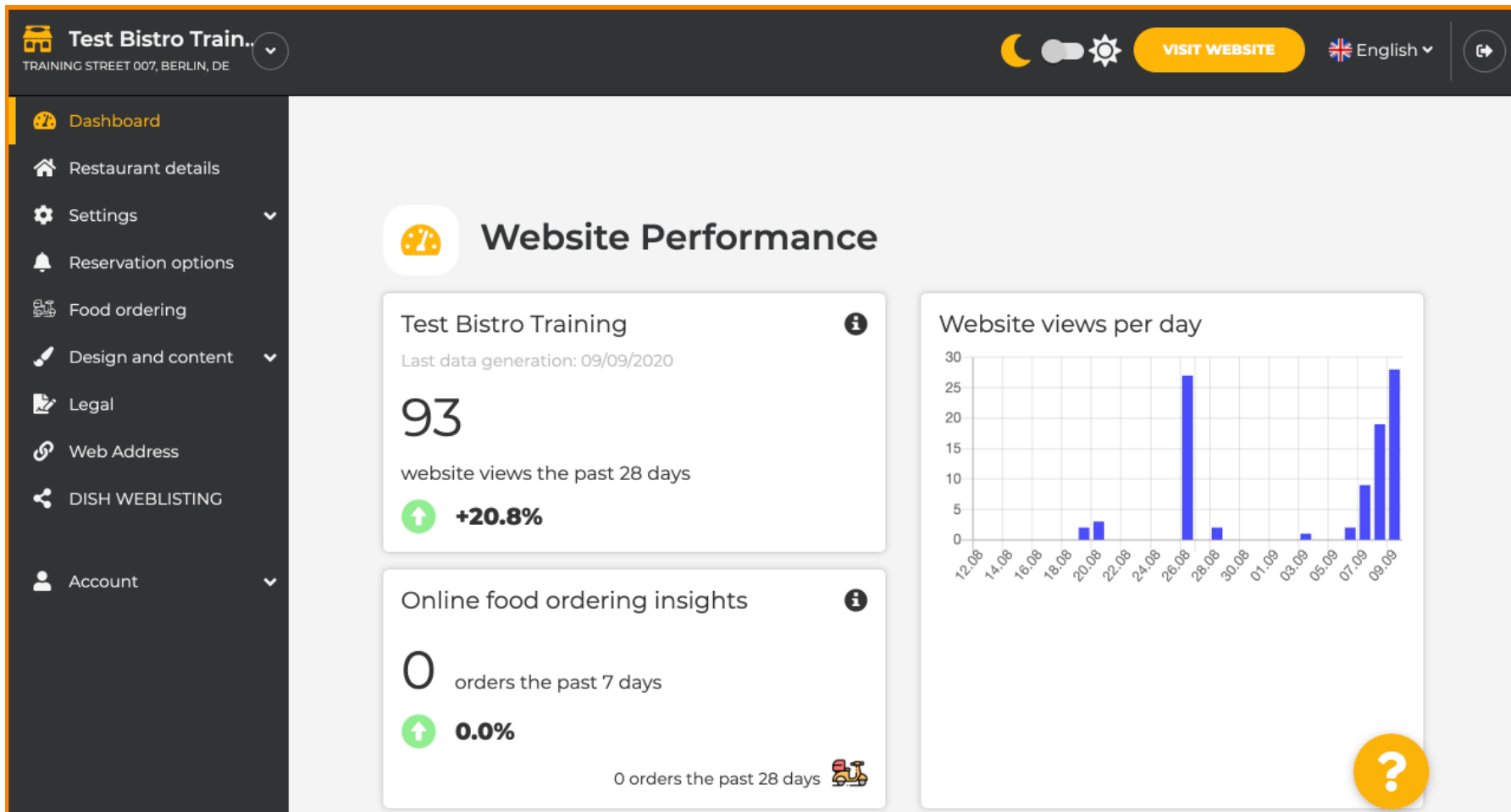


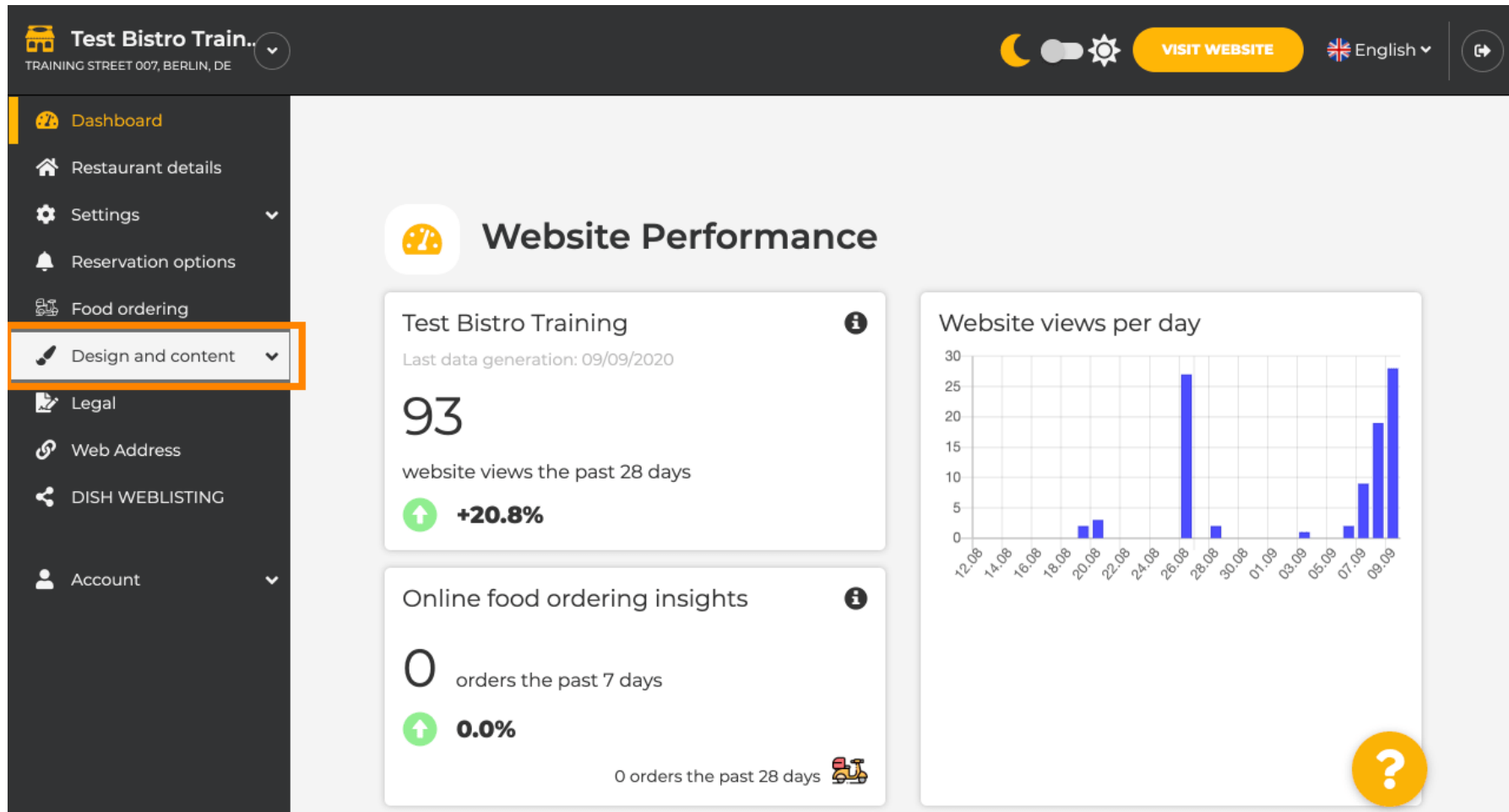


Prvi korak je prijava na vaš **račun na DISH web stranici** . Napomena: <https://website.dish.co>





Nakon što ste prijavljeni, kliknite na **dizajn i sadržaj**.



Test Bistro Train..
TRAINING STREET 007, BERLIN, DE

Website Performance

Test Bistro Training
Last data generation: 09/09/2020

93
website views the past 28 days
+20.8%

Online food ordering insights

0 orders the past 7 days
0.0%

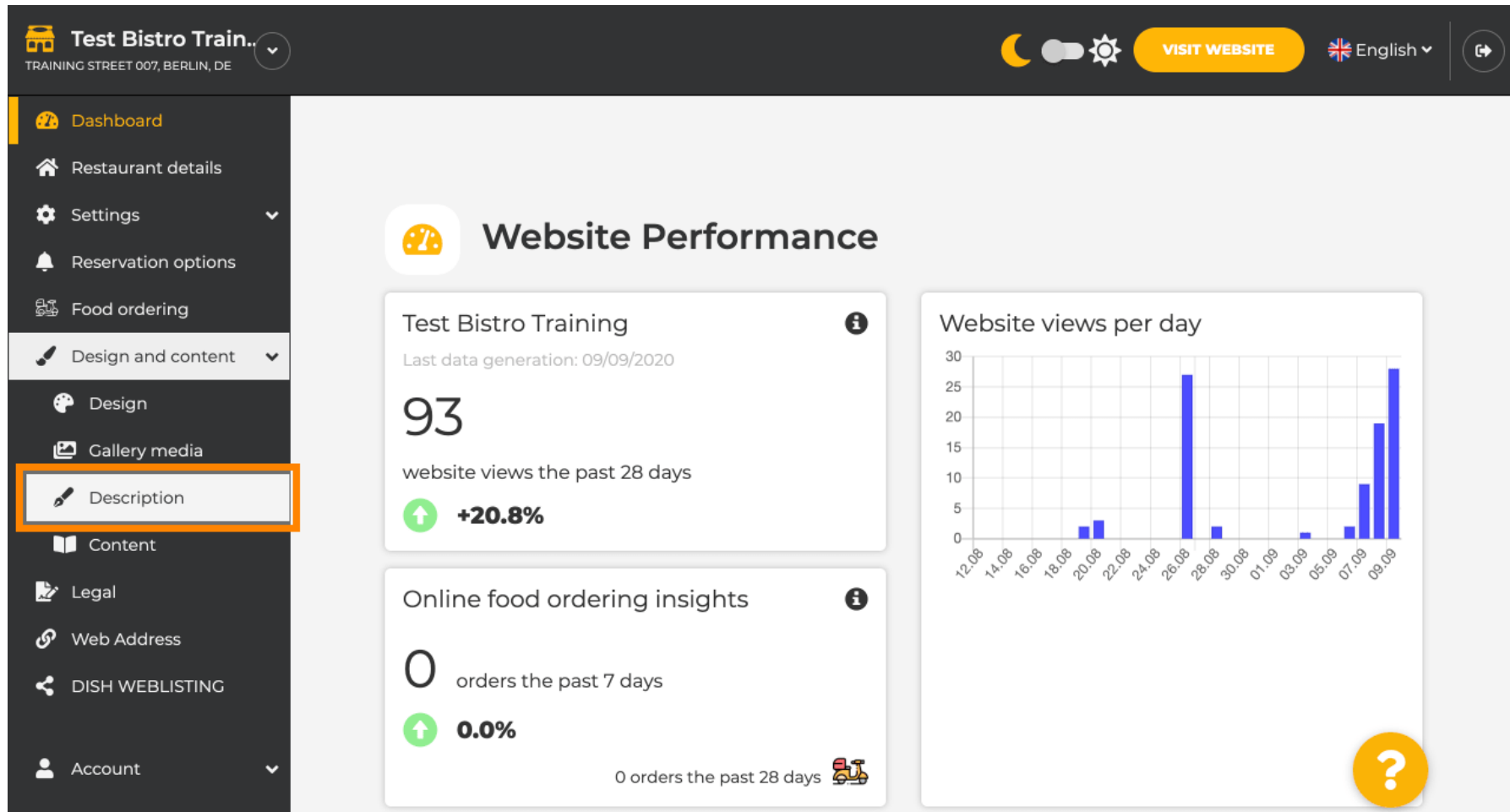
0 orders the past 28 days

Website views per day

Date	Views
12.08	0
14.08	0
16.08	0
18.08	0
20.08	2
22.08	3
24.08	0
26.08	27
28.08	2
30.08	0
01.09	0
03.09	1
05.09	2
07.09	9
09.09	28



Zatim kliknite na opis .



Test Bistro Train..
TRAINING STREET 007, BERLIN, DE

Website Performance

Test Bistro Training
Last data generation: 09/09/2020

93
website views the past 28 days
+20.8%

Online food ordering insights

0 orders the past 7 days
0.0%

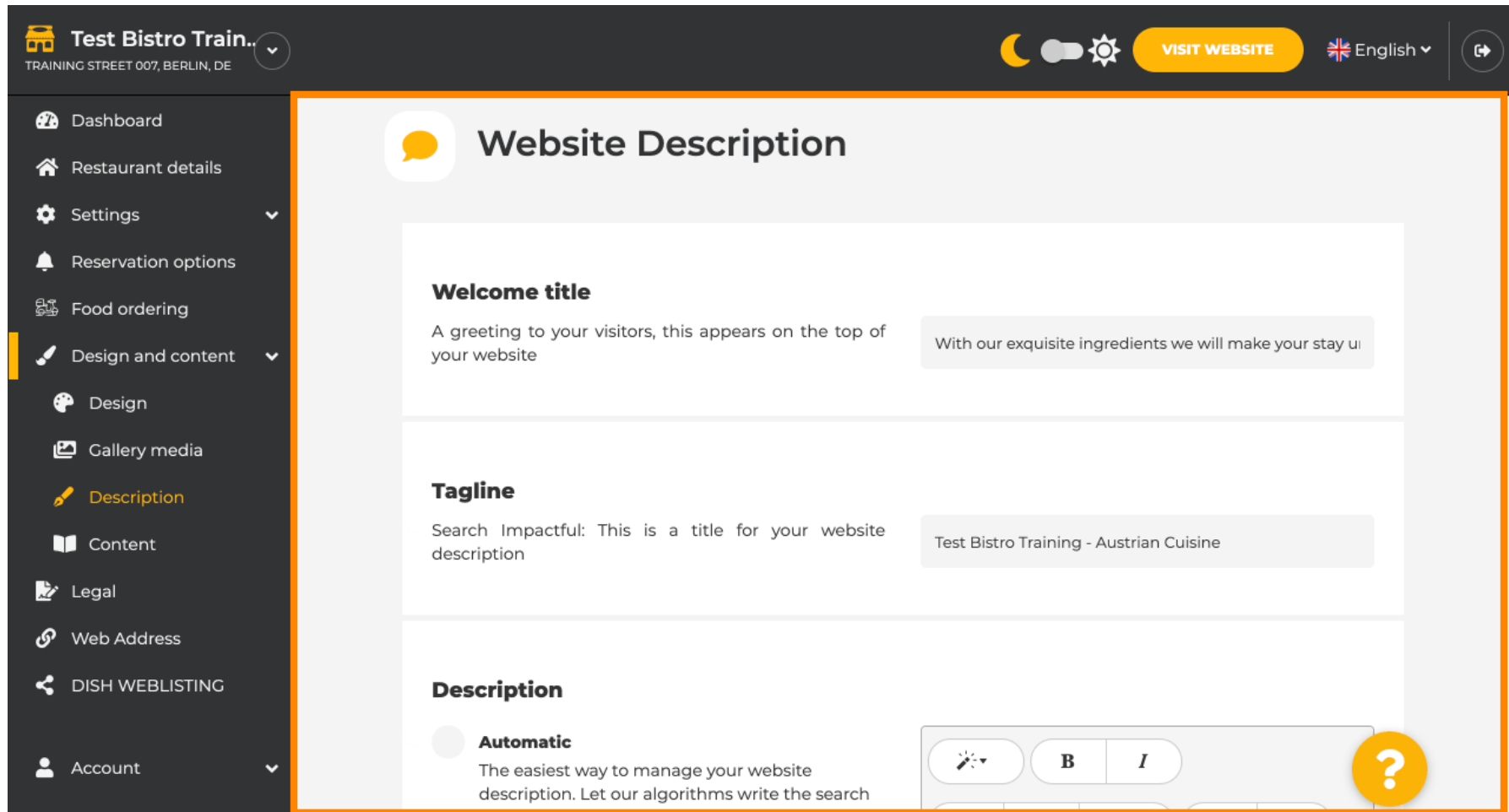
0 orders the past 28 days

Website views per day

Date	Views
12.08	0
14.08	0
16.08	0
18.08	0
20.08	2
22.08	3
24.08	0
26.08	27
28.08	2
30.08	0
01.09	0
03.09	1
05.09	0
07.09	9
09.09	28



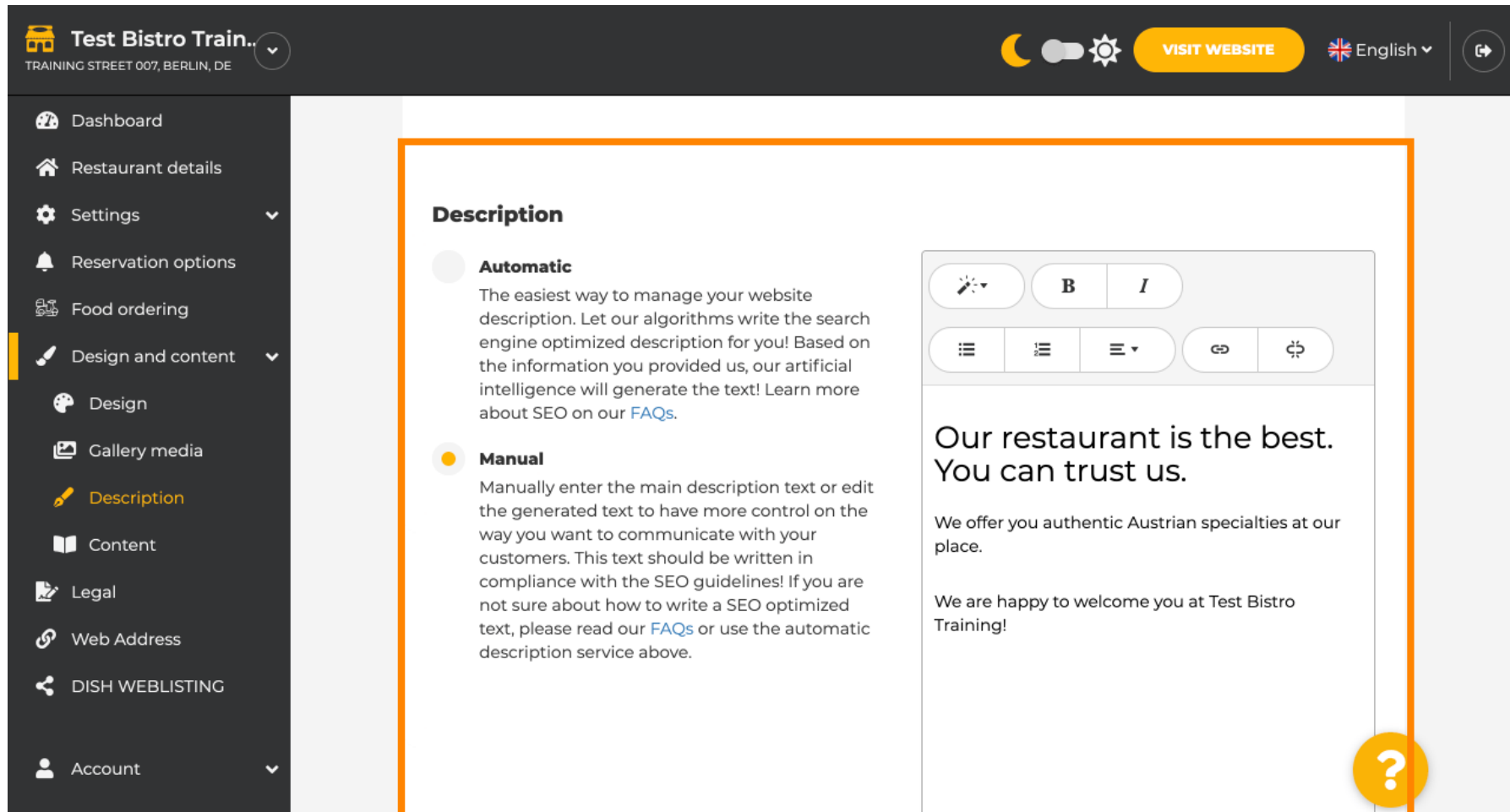
Sada ste u odjeljku s **opisom web stranice** gdje možete prilagoditi postavke i urediti opise.



The screenshot shows the DISH website editor interface. On the left is a dark sidebar with a menu containing: Dashboard, Restaurant details, Settings, Reservation options, Food ordering, Design and content (highlighted), Design, Gallery media, Description (highlighted), Content, Legal, Web Address, DISH WEBLISTING, and Account. The main area is titled 'Website Description' and contains three sections: 'Welcome title' with a text input field containing 'With our exquisite ingredients we will make your stay u...', 'Tagline' with a text input field containing 'Test Bistro Training - Austrian Cuisine', and 'Description' with a radio button selected for 'Automatic' and a text input field containing 'The easiest way to manage your website description. Let our algorithms write the search'. At the bottom right of the 'Description' section is a yellow circular button with a question mark. The top of the interface shows the restaurant name 'Test Bistro Train..' and address 'TRAINING STREET 007, BERLIN, DE', along with a 'VISIT WEBSITE' button and a language selector set to 'English'.



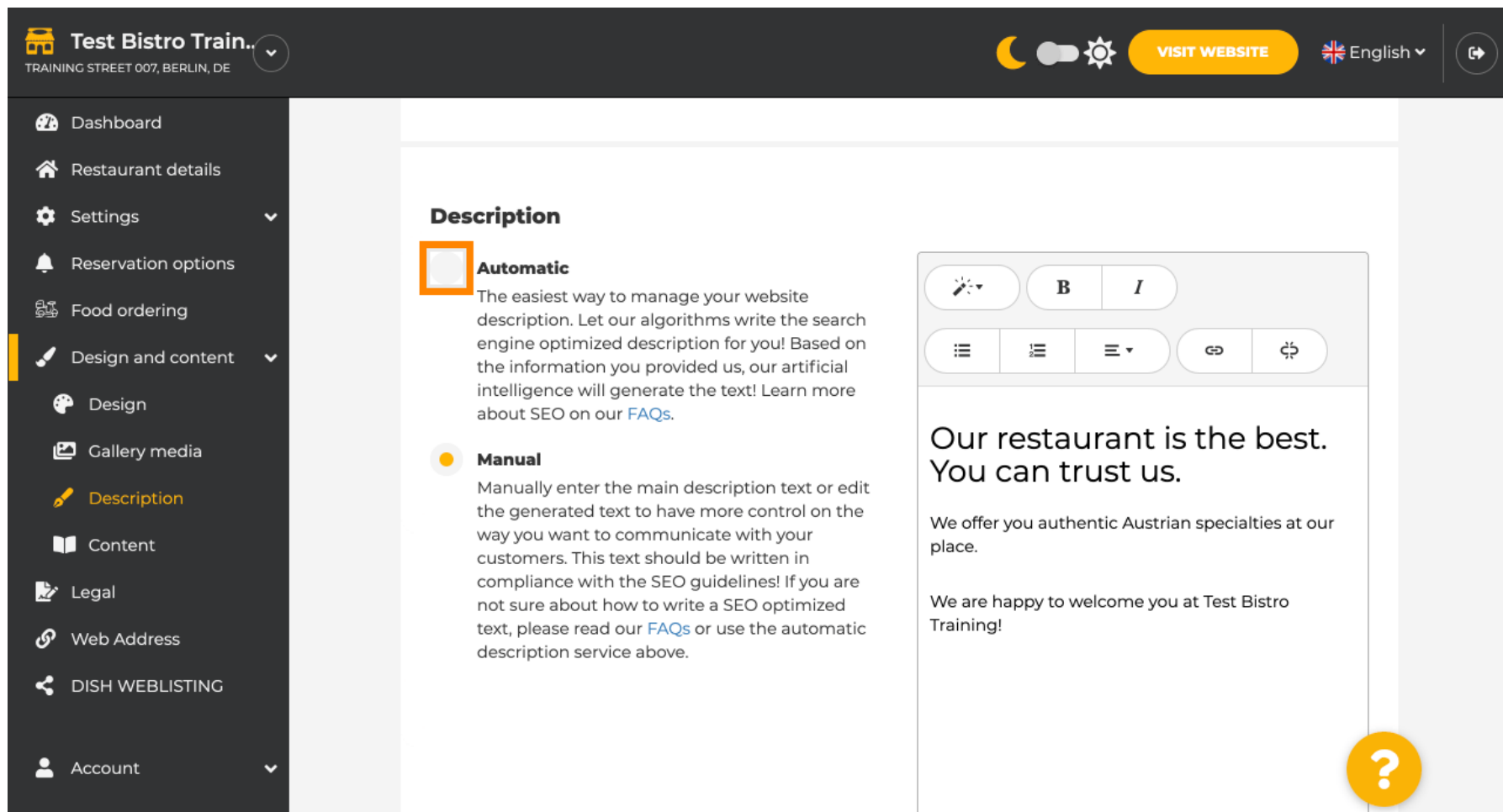
Pomaknite se prema dolje do **odjeljka opisa**. Ovdje se može urediti vaš glavni opis vaše ustanove.



The screenshot shows the DISH web management interface for 'Test Bistro Train..'. The left sidebar contains a menu with options: Dashboard, Restaurant details, Settings, Reservation options, Food ordering, Design and content (highlighted), Design, Gallery media, Description (highlighted), Content, Legal, Web Address, DISH WEBLISTING, and Account. The main content area is titled 'Description' and features two options: 'Automatic' and 'Manual'. The 'Automatic' option is selected, showing a text box with the generated description: 'Our restaurant is the best. You can trust us.' Below this, there are two paragraphs of text: 'We offer you authentic Austrian specialties at our place.' and 'We are happy to welcome you at Test Bistro Training!'. A yellow question mark icon is visible in the bottom right corner of the description area.



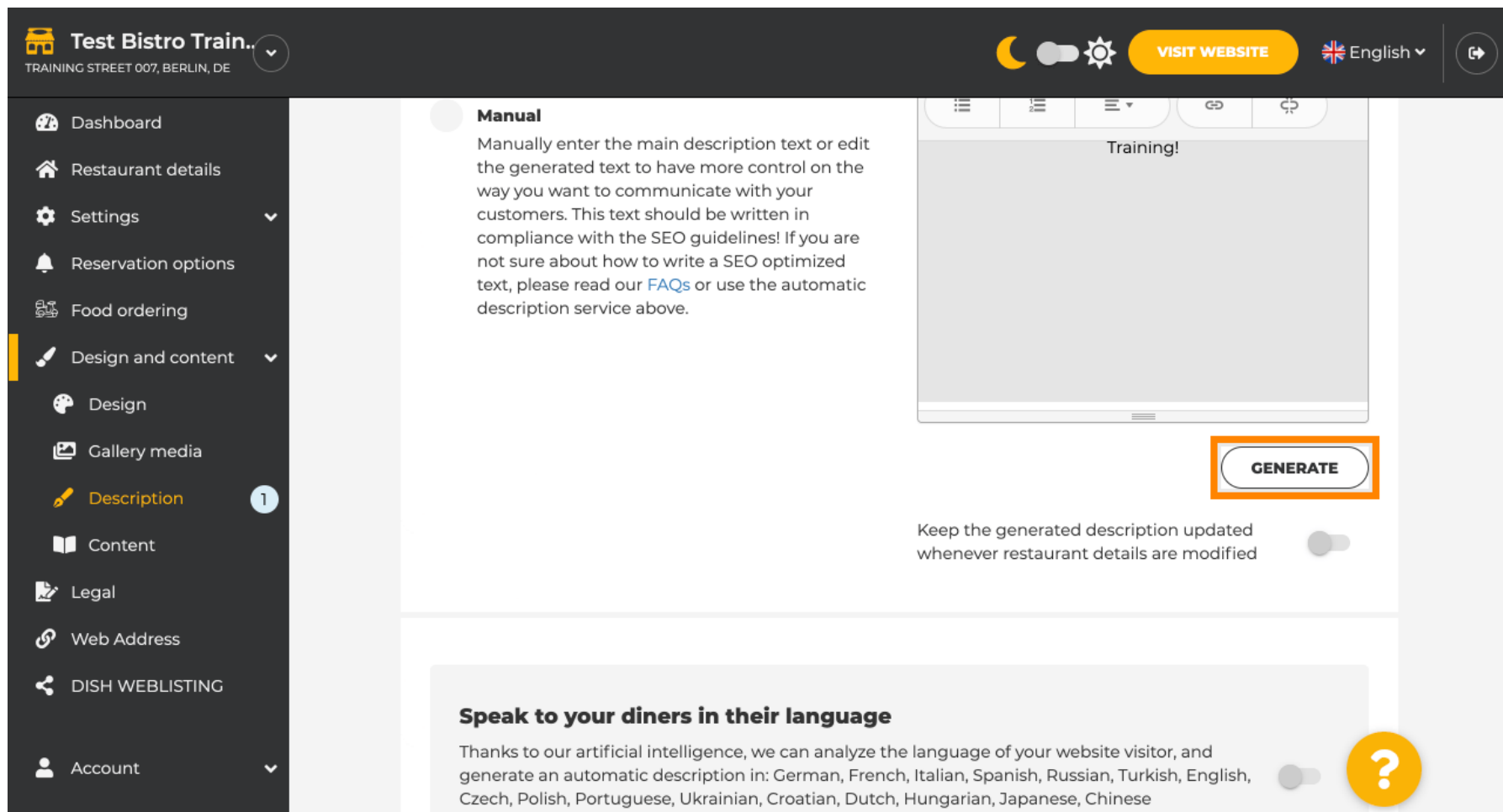
Za aktiviranje funkcije AI opisa kliknite **automatski**. Napomena: Automatski opis značajka je uključena samo u DISH Professional.



The screenshot shows the DISH web editor interface for 'Test Bistro Train..'. The left sidebar contains a menu with options: Dashboard, Restaurant details, Settings, Reservation options, Food ordering, Design and content (highlighted), Design, Gallery media, Description (highlighted), Content, Legal, Web Address, DISH WEBLISTING, and Account. The main content area is titled 'Description' and features two options: 'Automatic' (highlighted with an orange box) and 'Manual'. The 'Automatic' option is described as the easiest way to manage the website description, using algorithms to generate SEO-optimized text. The 'Manual' option allows for manual entry or editing of the description text. A preview of the generated text is shown on the right, featuring a sample description for 'Test Bistro Training!'. A yellow question mark icon is visible in the bottom right corner of the preview area.

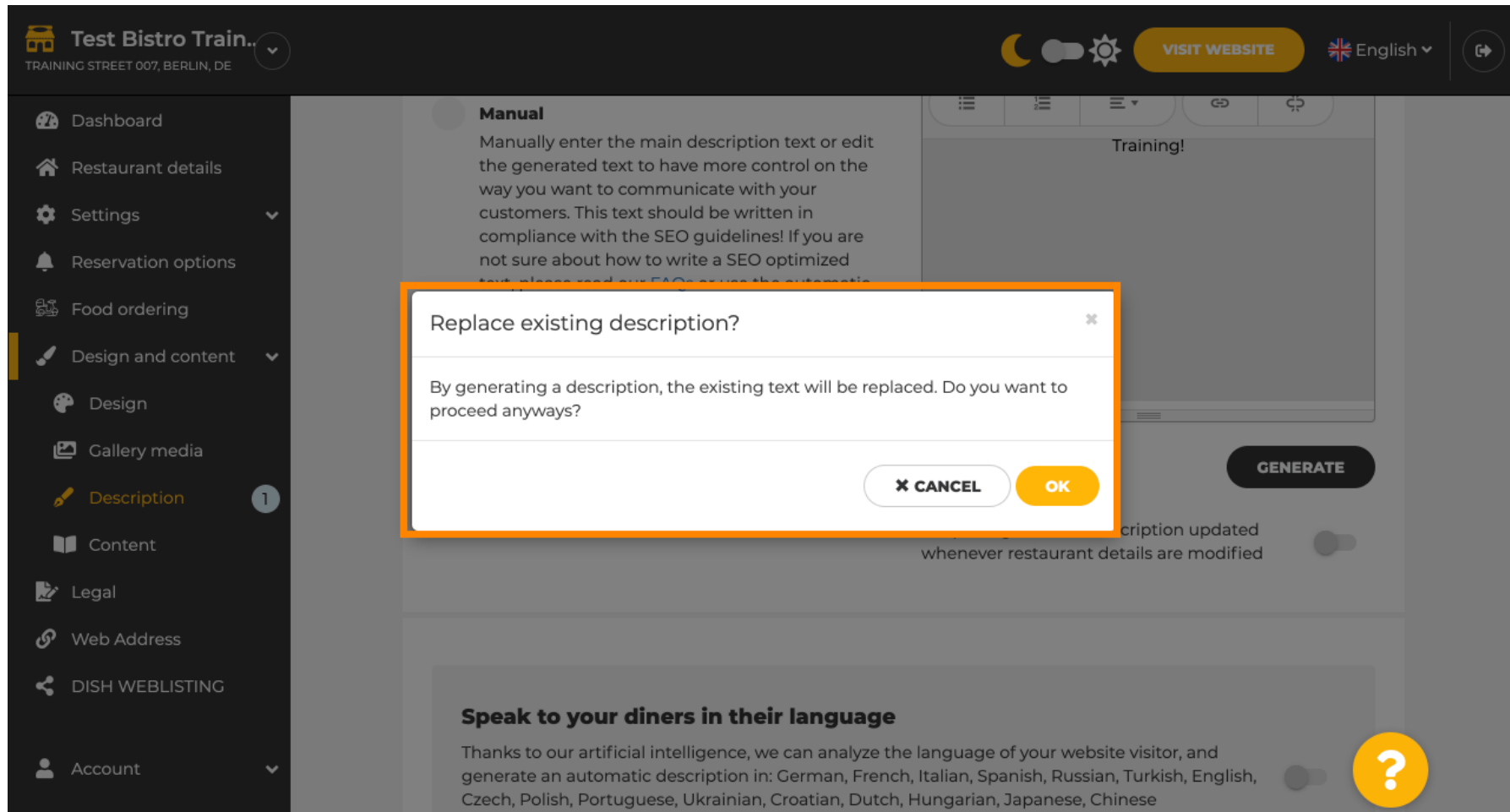


Da biste sada dopustili da nova postavka stupi na snagu, kliknite na **generiraj**. Ovo će generirati vaš individualni tekst opisa optimiziran za Google na temelju pojedinosti o vašoj ustanovi.



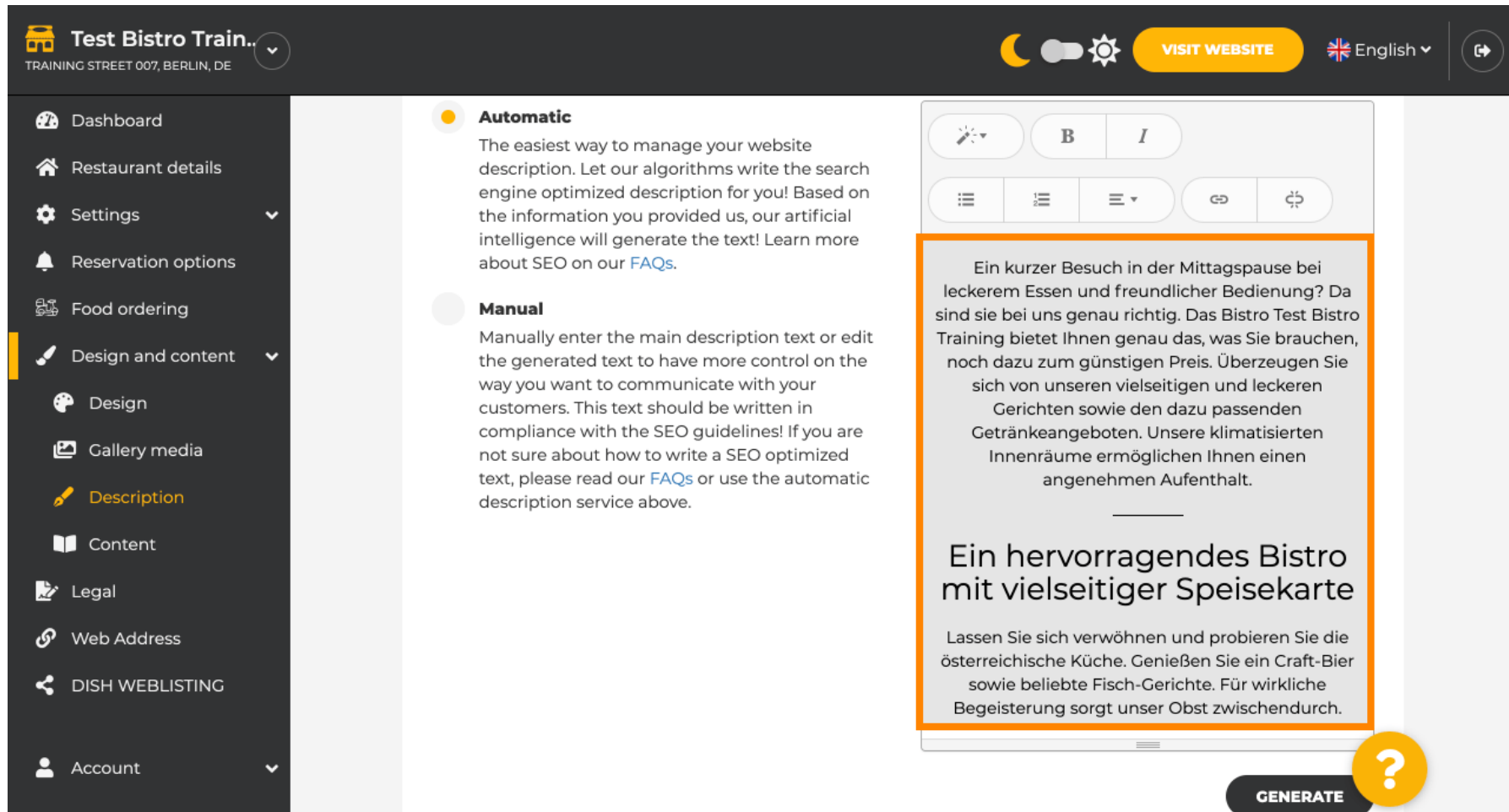
The screenshot shows the DISH web editor interface for a restaurant named "Test Bistro Train..". The interface includes a dark sidebar on the left with navigation options: Dashboard, Restaurant details, Settings, Reservation options, Food ordering, Design and content (highlighted with a yellow bar and a blue circle with the number 1), Design, Gallery media, Description, Content, Legal, Web Address, DISH WEBLISTING, and Account. The main content area is divided into two sections. The top section is titled "Manual" and contains text explaining how to manually enter the main description text. To the right of this text is a large gray box labeled "Training!". Below this box is a button labeled "GENERATE" with a yellow border. The bottom section is titled "Speak to your diners in their language" and contains text explaining how the AI can generate an automatic description in various languages. To the right of this text is a toggle switch and a yellow circle with a question mark.

 Vaš postojeći opis bit će zamijenjen. Pritisnite **OK** za nastavak.





Novi **generirani opis** prikazuje se na postavljenom jeziku vašeg DISH računa.



The screenshot displays the DISH web application interface. On the left is a dark sidebar with a menu including: Dashboard, Restaurant details, Settings, Reservation options, Food ordering, Design and content (highlighted), Design, Gallery media, Description (highlighted), Content, Legal, Web Address, DISH WEBLISTING, and Account. The main content area is titled "Test Bistro Train.." with the address "TRAINING STREET 007, BERLIN, DE". It features a "VISIT WEBSITE" button and a language selector set to "English".

The central part of the interface shows two options for generating a description:

- Automatic**: The easiest way to manage your website description. Let our algorithms write the search engine optimized description for you! Based on the information you provided us, our artificial intelligence will generate the text! Learn more about SEO on our [FAQs](#).
- Manual**: Manually enter the main description text or edit the generated text to have more control on the way you want to communicate with your customers. This text should be written in compliance with the SEO guidelines! If you are not sure about how to write a SEO optimized text, please read our [FAQs](#) or use the automatic description service above.

On the right, a preview of the generated German text is shown within a light gray box with a black border. The text is as follows:

Ein kurzer Besuch in der Mittagspause bei leckerem Essen und freundlicher Bedienung? Da sind sie bei uns genau richtig. Das Bistro Test Bistro Training bietet Ihnen genau das, was Sie brauchen, noch dazu zum günstigen Preis. Überzeugen Sie sich von unseren vielseitigen und leckeren Gerichten sowie den dazu passenden Getränkeangeboten. Unsere klimatisierten Innenräume ermöglichen Ihnen einen angenehmen Aufenthalt.

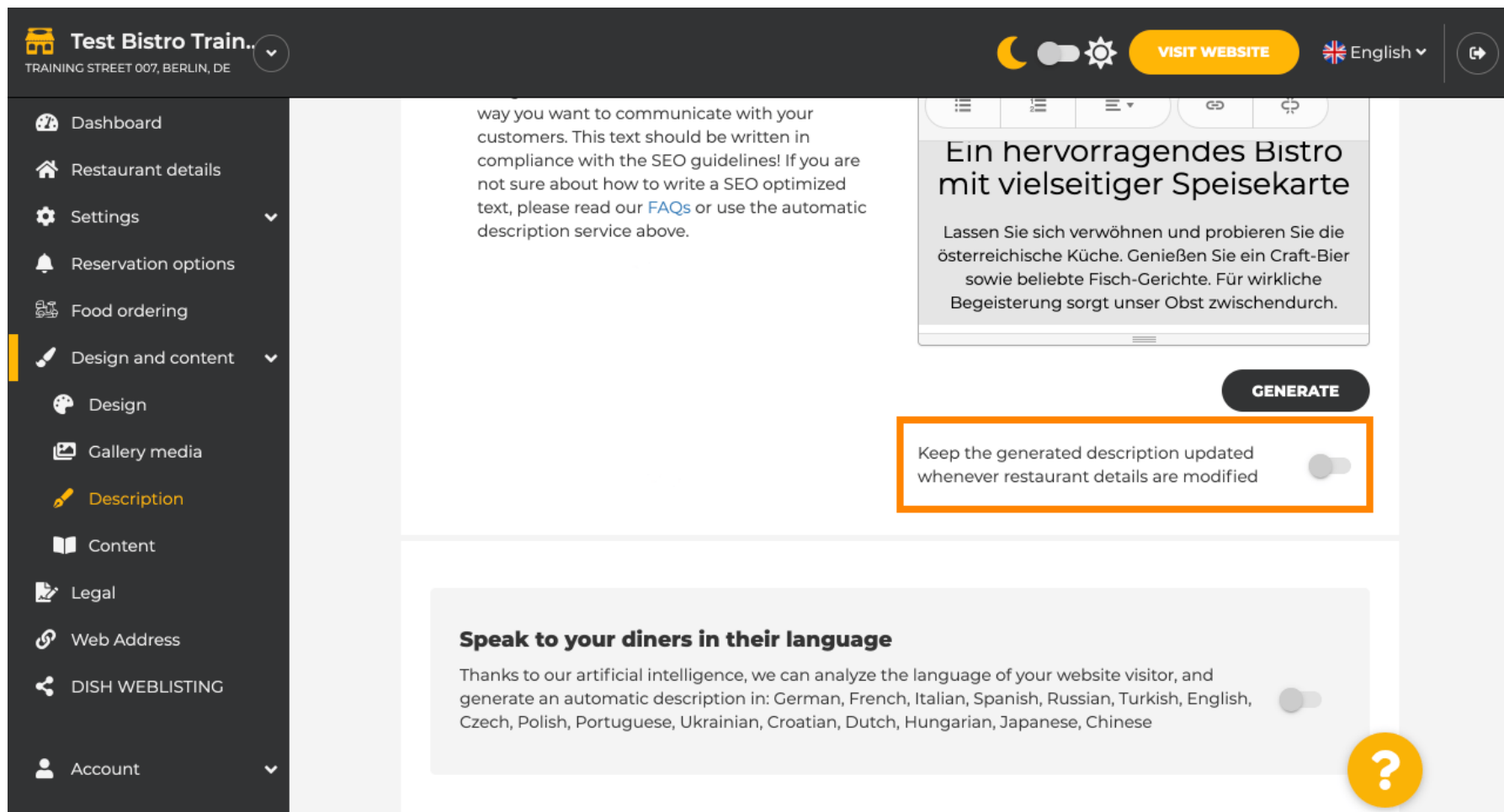
Ein hervorragendes Bistro mit vielseitiger Speisekarte

Lassen Sie sich verwöhnen und probieren Sie die österreichische Küche. Genießen Sie ein Craft-Bier sowie beliebte Fisch-Gerichte. Für wirkliche Begeisterung sorgt unser Obst zwischendurch.

Below the preview is a "GENERATE" button with a question mark icon.



Kako biste osigurali da se vaš opis uvijek ažurira u skladu s promjenjivim detaljima ustanove, kliknite na **prekidač**.



Test Bistro Train..
TRAINING STREET 007, BERLIN, DE

way you want to communicate with your customers. This text should be written in compliance with the SEO guidelines! If you are not sure about how to write a SEO optimized text, please read our [FAQs](#) or use the automatic description service above.

Ein hervorragendes Bistro mit vielseitiger Speisekarte

Lassen Sie sich verwöhnen und probieren Sie die österreichische Küche. Genießen Sie ein Craft-Bier sowie beliebte Fisch-Gerichte. Für wirkliche Begeisterung sorgt unser Obst zwischendurch.

GENERATE

Keep the generated description updated whenever restaurant details are modified

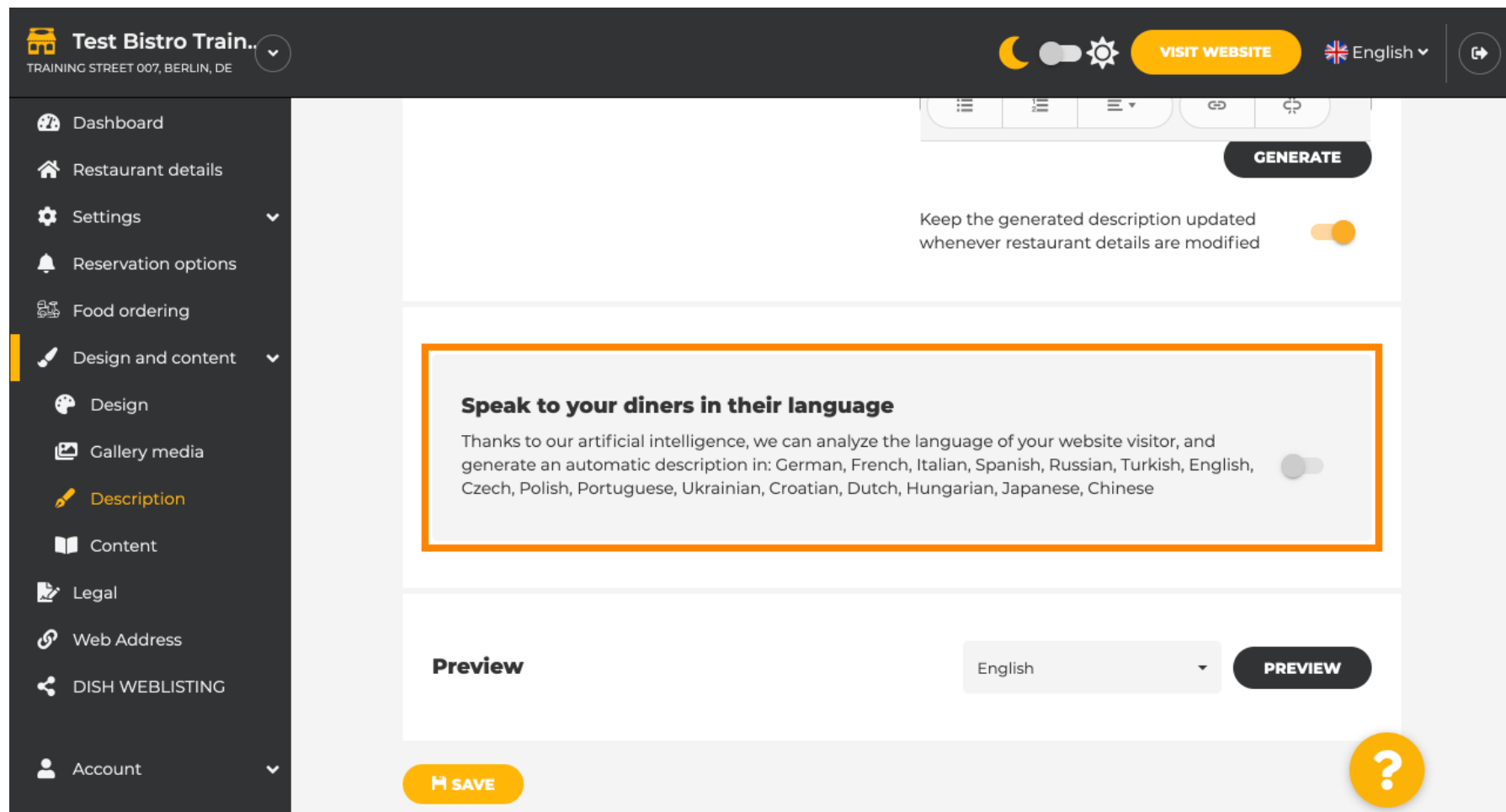
Speak to your diners in their language

Thanks to our artificial intelligence, we can analyze the language of your website visitor, and generate an automatic description in: German, French, Italian, Spanish, Russian, Turkish, English, Czech, Polish, Portuguese, Ukrainian, Croatian, Dutch, Hungarian, Japanese, Chinese

?



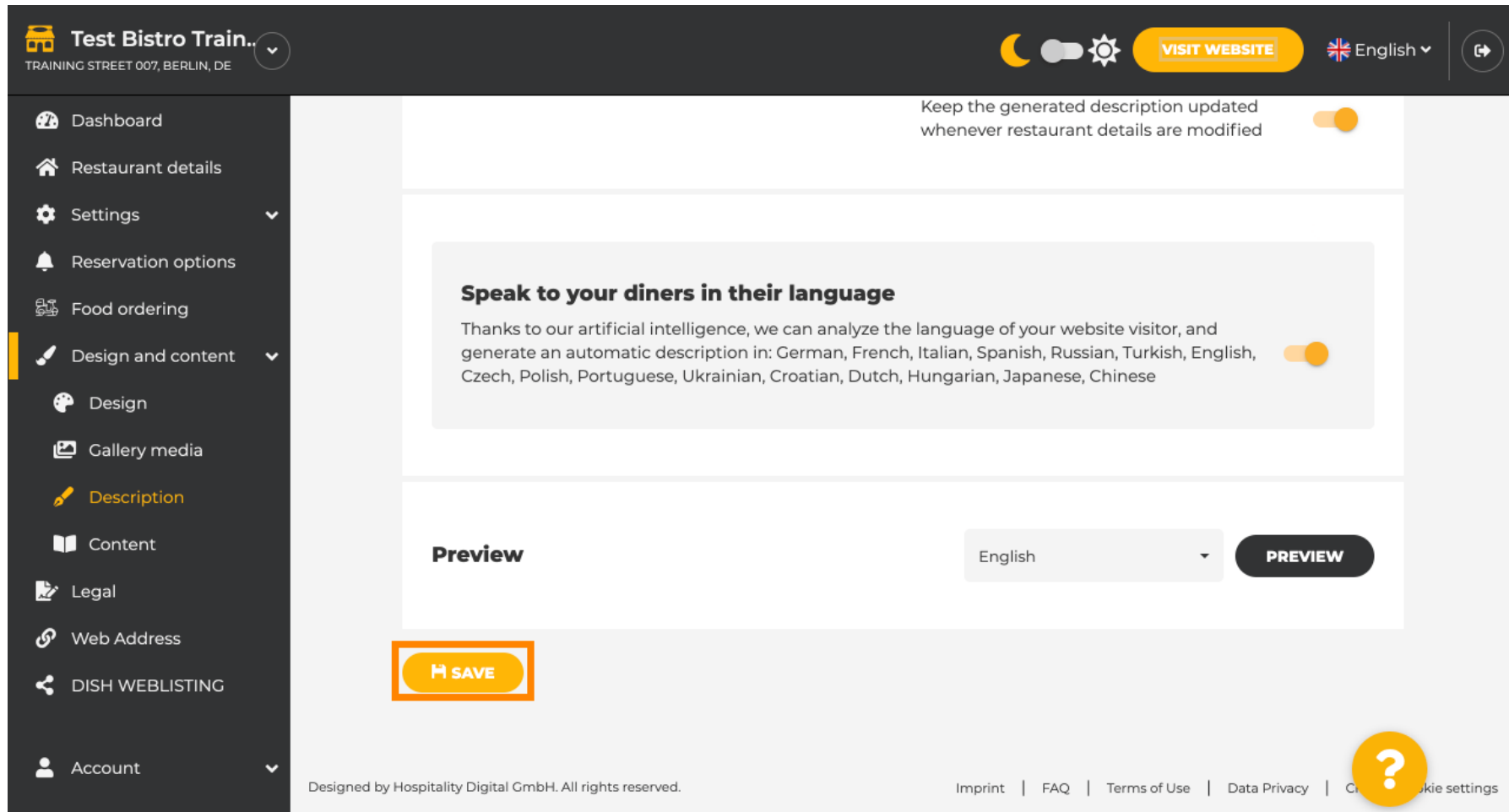
Ako želite aktivirati da se vaš opis prikazuje na jeziku posjetitelja kliknite na **prekidač**. Napomena: naš AI analizira jezik posjetitelja i odmah ga prilagođava.



The screenshot shows the DISH web editor interface for 'Test Bistro Train..'. The left sidebar contains navigation options: Dashboard, Restaurant details, Settings, Reservation options, Food ordering, Design and content (highlighted), Design, Gallery media, Description (highlighted), Content, Legal, Web Address, DISH WEBLISTING, and Account. The main content area shows a 'GENERATE' button and a toggle switch for 'Keep the generated description updated whenever restaurant details are modified'. Below this, a section titled 'Speak to your diners in their language' explains that AI can analyze visitor language and generate descriptions in various languages (German, French, Italian, Spanish, Russian, Turkish, English, Czech, Polish, Portuguese, Ukrainian, Croatian, Dutch, Hungarian, Japanese, Chinese). A toggle switch for this feature is currently off. At the bottom, there is a 'Preview' section with a language dropdown set to 'English' and a 'PREVIEW' button. A 'SAVE' button is at the bottom left, and a help icon (?) is at the bottom right.



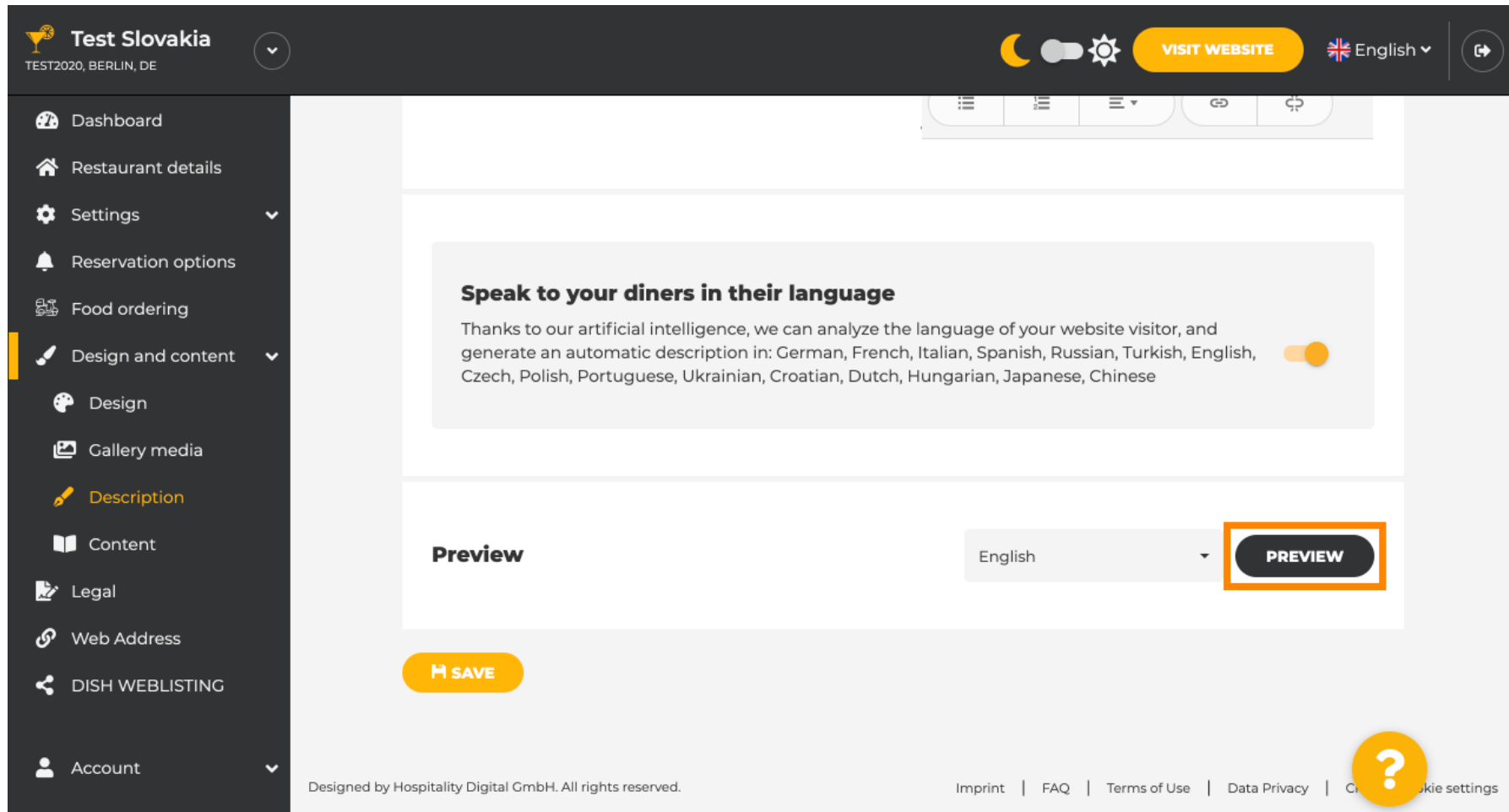
Svakako primijenite sve promjene klikom na **Spremi**.



The screenshot shows the DISH web editor interface for a restaurant named "Test Bistro Train..". The interface includes a dark sidebar on the left with navigation options: Dashboard, Restaurant details, Settings, Reservation options, Food ordering, Design and content (highlighted), Design, Gallery media, Description, Content, Legal, Web Address, DISH WEBLISTING, and Account. The main content area has a top header with a "VISIT WEBSITE" button and a language selector set to "English". Below the header, there are two toggle switches: "Keep the generated description updated whenever restaurant details are modified" and "Speak to your diners in their language". The "Speak to your diners in their language" section explains that the AI can generate descriptions in various languages. Below this, there is a "Preview" section with a language dropdown set to "English" and a "PREVIEW" button. At the bottom of the main content area, there is a prominent orange "SAVE" button. The footer contains the text "Designed by Hospitality Digital GmbH. All rights reserved." and a row of links: Imprint, FAQ, Terms of Use, Data Privacy, and Cookie settings. A yellow question mark icon is also present in the bottom right corner of the footer area.




Kliknite na **pregled** kako biste vidjeli učinkovite promjene na vlastitoj web stranici.



The screenshot shows the 'Test Slovakia' web management interface. The top navigation bar includes a logo, a dropdown menu, a moon icon, a toggle switch, a gear icon, a 'VISIT WEBSITE' button, a language selector set to 'English', and a refresh icon. The left sidebar contains a list of menu items: Dashboard, Restaurant details, Settings, Reservation options, Food ordering, Design and content (highlighted with an orange bar), Design, Gallery media, Description, Content, Legal, Web Address, DISH WEBLISTING, and Account. The main content area features a section titled 'Speak to your diners in their language' with a description of the AI feature and a toggle switch. Below this is a 'Preview' section with a language dropdown set to 'English' and a 'PREVIEW' button highlighted with an orange border. At the bottom, there is a 'SAVE' button and a footer with copyright information and links to Imprint, FAQ, Terms of Use, Data Privacy, and Cookie settings. A yellow circle with a question mark is overlaid on the bottom right corner.



Ovo je vaš novi opis generiran umjetnom inteligencijom .


TEST ESTABLISHMENT

MENU
LOCATION
OPENING TIMES
PAYMENT OPTIONS
EVENTS
SERVICES
CONTACT
RESERVATION
ORDER FOOD
ENGLISH

Bar | Test Establishment | Berlin

We have a great selection of drinks to help you unwind. The good news is you don't have to wait for the weekend to enjoy yourself, because we're also open on weekdays! Cool music, a vibrant atmosphere and great people – start your weekend the right way at our bar, Test Establishment.

The best bar in town with a variety of drinks

Enjoy yourself and take your tastebuds on a journey with our French cuisine. To get the most of our taco dishes, we suggest adding a flavourful cocktail. Our heavenly desserts or our croissants are a great choice any time you're in the mood for a tasty snack. A great variety of dishes without long waiting times – what could be better than our tasty buffet?

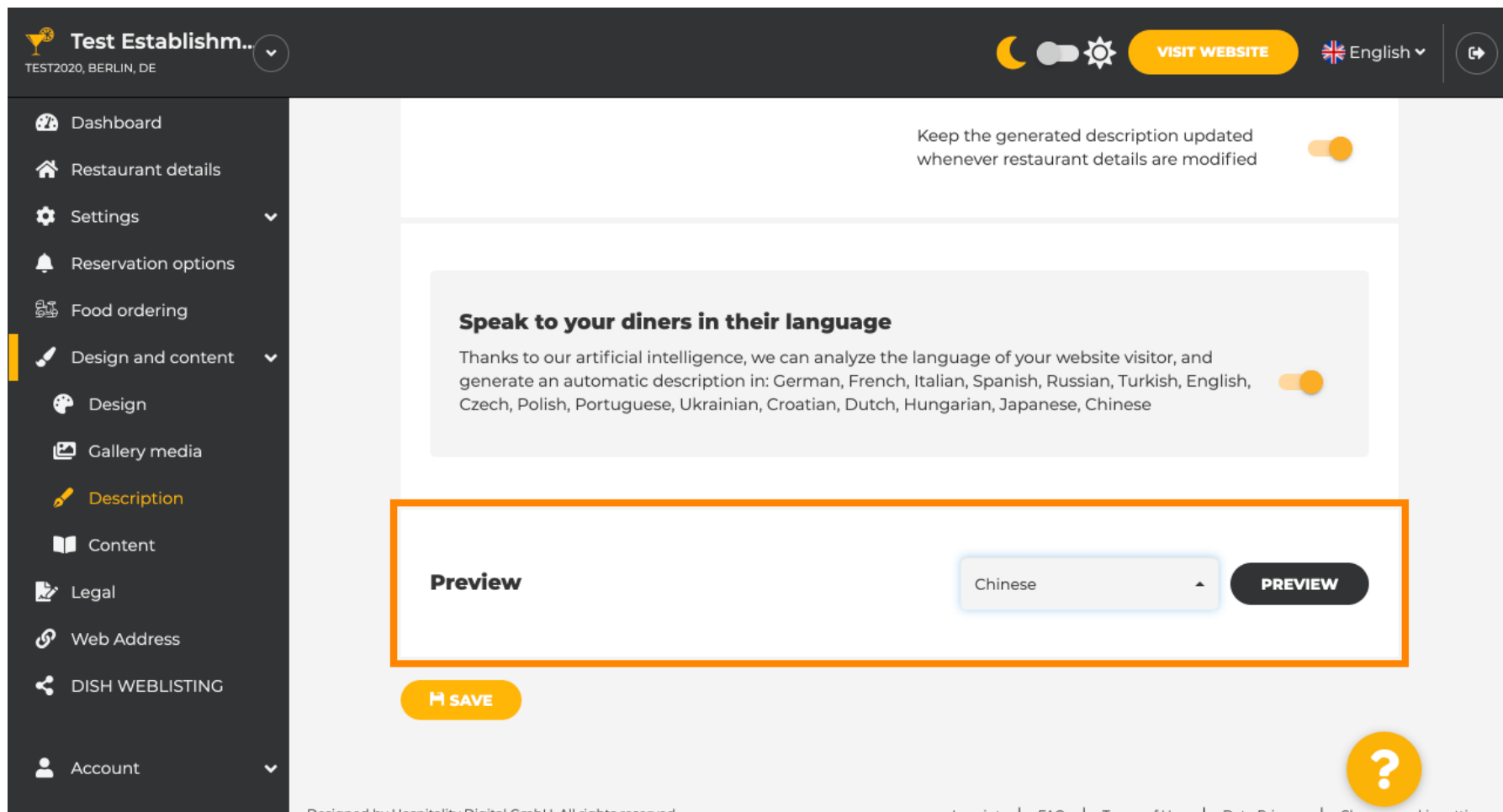
Come by for a meal to remember

It is possible to book a table using our special [online reservation service](#). You can come by 5 days a week from 11:00 to 14:00, please note that we're closed on Saturdays and Sundays.

Our



Da biste vidjeli kako bi vaše web mjesto izgledalo na drugom jeziku, odaberite **drugi jezik** u padajućem izborniku i kliknite na **pregled**.



The screenshot shows the DISH web editor interface. On the left is a dark sidebar with a menu: Dashboard, Restaurant details, Settings, Reservation options, Food ordering, Design and content (highlighted), Design, Gallery media, Description, Content, Legal, Web Address, DISH WEBLISTING, and Account. The main area has a top header with a logo, a dropdown menu, a 'VISIT WEBSITE' button, and a language selector set to 'English'. Below the header, there's a toggle switch for 'Keep the generated description updated whenever restaurant details are modified'. A central box titled 'Speak to your diners in their language' explains the AI feature and lists supported languages. Below this, a 'Preview' section is highlighted with an orange border, containing a language dropdown menu set to 'Chinese' and a 'PREVIEW' button. At the bottom of the main area is a 'SAVE' button. A help icon (?) is in the bottom right corner.



U ovom slučaju odabiremo web stranicu prikazati na kineskom. To je to. Ti si gotov.





Scan to go to the interactive player