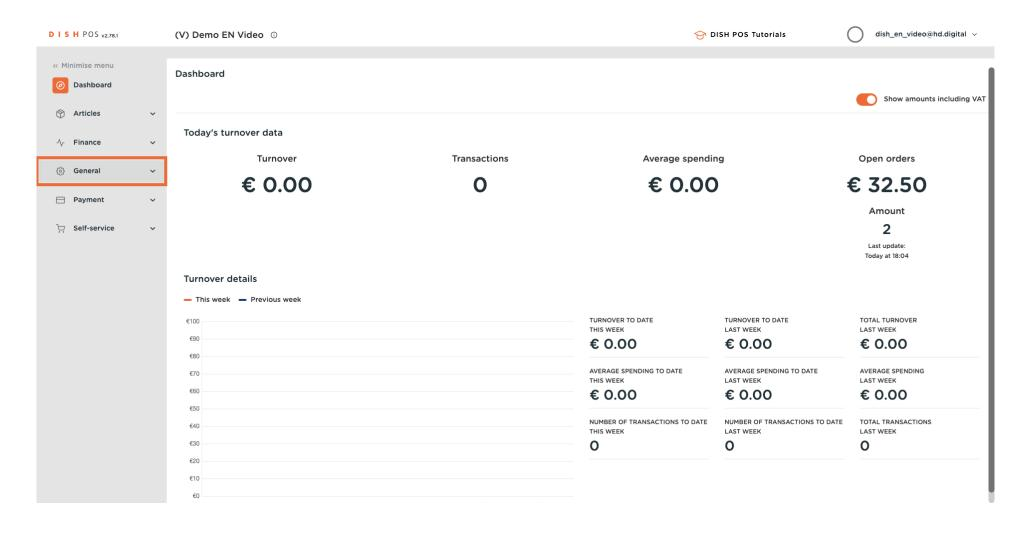


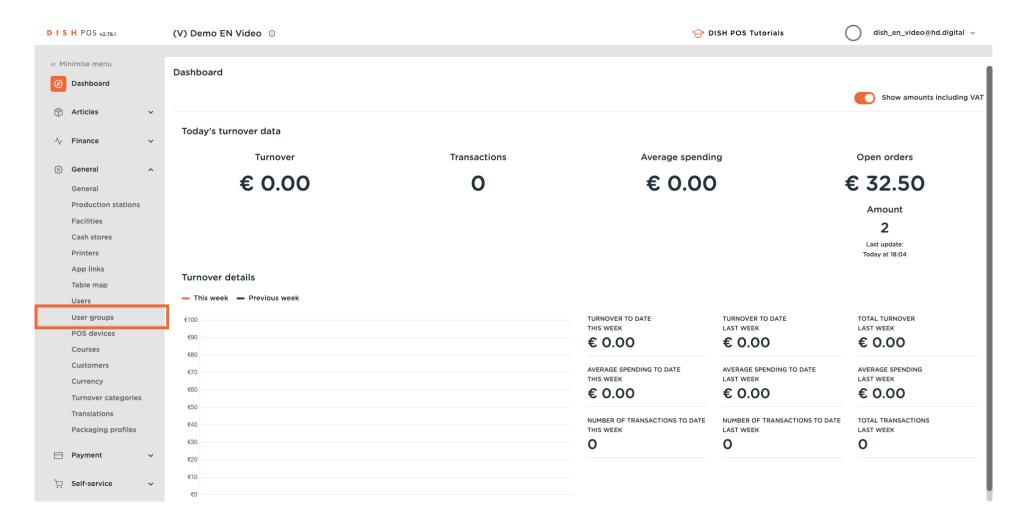
#### Melcome to DISH POS dashboard. First, click on General





#### Activating the Pay on pick-up functionality

#### Click on User groups.





### Click on the pencil icon to edit the appropriate user group, in this case "Enterprise Admin".

DISH POS v2.78.1	(V) Demo EN Video 💿	😚 DISH POS Tutorials	dish_en_video@hd.digital v
« Minimise menu	User groups (6 user groups)		
Ø Dashboard	Oser groups (ouser groups)		
😙 Articles 🗸 🗸	Q Search	:=	Show 50 ~Records + Add user group
√y Finance ✓	Name		
	C ti Enterprise Admin		
General ^	C 🗊 Manager Test 1		
Production stations	🖉 🖻 🗊 Usergroup Test 1		
Facilities Cash stores	🧷 🔂 🗊 Gestionnaire		
Printers	Clerk		
App links Table map	🥟 🔁 🗊 Manager		
Users			
User groups			
POS devices			
Courses			
Customers			
Currency			
Turnover categories			
Translations			
Packaging profiles			
Payment ~			
∵ Self-service ✓			
	1		

D

### • Unfold the category General by clicking on the downward facing arrow.

DISH POS v2.78.1	(V) Den Edit user group	User group				CLO	se 🛞
	User group	Name* Enterprise Admin			Type* Enter	rprise user	~
Image: orgen series of the s	Q ( Q ( Q ( Q ( Q ( Q ( Q ( Q (	Permissions Permission Products Permission Permission Finance	None None None	Read Today	<ul> <li>Read &amp; Write</li> <li>Write</li> <li>All</li> <li></li> </ul>	Areas   Use user authorization areas   What does the user have access to? Select all Deselect all   ✓ (V) Demo EN Video   ✓ HD Video Demo English   Provisioning   The user/group can send the POS programming   ✓ Yes   Identification	
Users User groups POS devices Courses Customers Currency Turnover categories Translations Packaging profiles						Your reference ID 1696	
े़⊡ Self-service ✓						Sa	ave

## • Set "External Intergrations" to Read and Edit.

by METRO

DISH POS v2.78.1	(V) Dén	Edit user group	User group				CLOSE
« Minimise menu		兴 User group	Name <sup>*</sup> Enterprise Admin			Type*	Enterprise user
<ul> <li>Dashboard</li> </ul>	User gr	-				0	
	<b>Q</b> (		Table map			۲	
🕎 Articles 🗸 🗸			POS devices			۲	
√ Finance ✓			Courses			۲	
්ය General ^	0 9		Currency			۲	
General	0		Turnover category			۲	
Production stations	<i>l</i> (		Payment methods/Payment met			۲	
Facilities Cash stores			EFT devices			۲	
Printers							
App links			Database administration			۲	
Table map			Update store			۲	
Users			QR codes			۲	
User groups POS devices			Customer displays			۲	
Courses			Recycling deposit			۲	
Customers			Recycling deposit				
Currency			Translations			۲	
Turnover categories			External integrations			O	
Customer displays							
Translations			Permission	None	Today		
Packaging profiles			✓ Finance			۲	
External integrations							



# Click on Save.

DISH POS v2.78.1	(V) Dén	Edit user group	User g	roup					CLOSE 🛞
« Minimise menu	User gr	Ser group	Name*	Enterprise Admin				Type* Enterprise user	~
<ul> <li>Dashboard</li> </ul>	User gr						0		
	<b>Q</b>		T	able map			۲		
💮 Articles 🗸 🗸			Р	OS devices			۲		
√ Finance ✓			с	Courses			۲		
ැටී General ^	0 4		С	Currency			۲		
General	0 4		т	urnover category			۲		
Production stations	0 5		Р	ayment methods/Payment met			۲		
Facilities			_						
Cash stores			E	FT devices			۲		
Printers			D	atabase administration			۲		
App links Table map			U	Ipdate store			۲		
Users			G	R codes			۲		
User groups									
POS devices			C	Customer displays			۲		
Courses			R	ecycling deposit			۲		
Customers			-	ranslations			۲		
Currency									
Turnover categories			E	external integrations			۲		
Customer displays Translations			Permis	ssion	None	Today	() A		
Packaging profiles									
External integrations			∨ Fina	ance			۲		
🖂 Payment 🗸 🗸									Save



## Click on Self-service.

DISHPOSv2.78.1		(V) Démo vidéo HD Français 🛈	😚 DISH POS Tutorials	dish_fr_video@hd.digital ~
« Minimise menu		User groups (3 user groups)		
<ul> <li>Dashboard</li> </ul>		Q Search	:=	Show 50 ~Records + Add user group
Articles	~	4		
		Name		
-∿- Finance	~	P C		
🛞 General	~			
_		2 C 🛍 Manager		
Payment	~	2 C 🕅 Bediende		
ិ្ច Self-service	~			
	_			
		1		



## Click on Sales channels.

DISH POS v2.78.1	(V) Démo vidéo HD Français 💿	😚 DISH POS Tutorials	dish_fr_video@hd.digital ~
« Minimise menu			
<ul> <li>Dashboard</li> </ul>	User groups (3 user groups)		
0	Q Search	:=	Show 50 ~Records + Add user group
Articles ~			
√. Finance ✓	Name		
	🥟 🖻 🖞 Enterprise Admin		
🛞 General 🗸 🗸	🥟 🖻 🗇 Manager		
🗎 Payment 🗸 🗸	C C in Bediende		
ិ្ញ Self-service ^			
Time schedules			
Sales channels			
QR codes			
	1		

## Click on the pencil icon to edit the webshop (Order2POS).

DISHPOS <sub>V2.78.1</sub>		(V) Démo	vidéo HD Français 🕕			😚 DISH POS Tutorials	dish_fr_vio	deo@hd.digital ∨
<ul> <li>Minimise menu</li> <li>Dashboard</li> <li>Articles</li> </ul>	~	Sales chan	nels (4 sales channels) Search				:=	Show <b>50 ~</b> Records
√ Finance	~		Name 🗘	Store 🗘	Туре 🗘		URL	
<ol> <li>General</li> </ol>	~	0	Grab & Go Kiosk Video France	Démo vidéo HD Français Démo vidéo HD Français	Self-scan checkout Ordering kiosk		https://france.sandbox.booqc	
Payment	~		Order2POS	Démo vidéo HD Français	Webshop		https://france.sandbox.booqc	oud.com/webshop/dei
First Self-service Time schedules Sales channels QR codes	^		Paiement	Démo vidéo HD Français	QR			
				1				

## Check the "Payment on pick-up" option.

D

by METRO

DISHPOS <sub>V2.78.1</sub>	Edit webshop	General		close 🛞
« Minimise menu	ලා General	Name* Order2POS		
Dashboard	🕜 Content			
🕆 Articles 🗸	🔁 Appearance	Store		
√y Finance ✓	Legal notice	Store	HD Video Demo English	
谷 General 🗸	() Opening hours	Facility <sup>®</sup>	Order2POS ~	
Payment 🗸 Υ	Ompany information	Language settings		
় Self-service ^		Languages	German, English, French, Italian, Dutch 🗸	
Time schedules Sales channels		Default language *	English	
QR codes		Customer interaction		
		Allow comments on orders		
		Payment options		
		Direct payment options can be con	gured on the payment methods and menu pages.	
		Payment on pick-up		
		Identification		
		ID	51	
				Save



### 0

### Click on Save.

D I S H POS v2.78.1	Edit webshop	General	CLOSE 🛞
« Minimise menu	🔅 General	Name* Order2POS	
Ø Dashboard	🖉 Content		
😙 Articles 🗸 🗸	Appearance	Store	
$\sim$ Finance $\sim$	Legal notice	Store	HD Video Demo English
्रि General 🗸 🗸	() Opening hours	Facility*	Order2POS V
🖻 Payment 🗸 🗸	Ompany information	Language settings	
📜 Self-service 🖍		Languages	German, English, French, Italian, Dutch $\sim$
Time schedules Sales channels		Default language *	English V
QR codes		Customer interaction	
		Allow comments on orders	
		Payment options	
		Direct payment options can be con	nfigured on the payment methods and menu pages.
		Payment on pick-up	
		Identification	
		ID	51
			Save

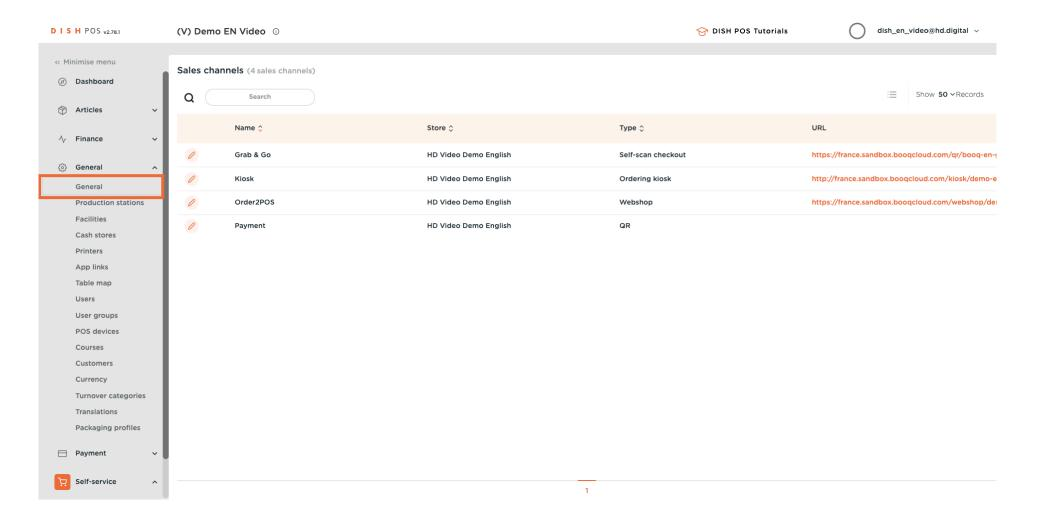


## • To send the modifications, go to General.

DISH POS v2.78.1	(V) Demo EN Video 0		😚 DISH POS Tutorials	dish_en_video@hd.digital v
« Minimise menu Ø Dashboard	Sales channels (4 sales channels) Q Search			i≡ Show <b>50 </b> ×Records
$\odot$ Articles $\checkmark$ $\sqrt[3]{}$ Finance $\checkmark$	Name 🗘	Store 🗘	Туре 🗘	URL
۞ General ~	🥖 Grab & Go	HD Video Demo English	Self-scan checkout	https://france.sandbox.booqcloud.com/qr/booq-en-j
aña	Kiosk	HD Video Demo English	Ordering kiosk	http://france.sandbox.booqcloud.com/kiosk/demo-e
📄 Payment 🗸 🗸	Order2POS	HD Video Demo English	Webshop	https://france.sandbox.booqcloud.com/webshop/de
File       A         Time schedules       Sales channels         QR codes       A	Payment	HD Video Demo English	QR	
		1		



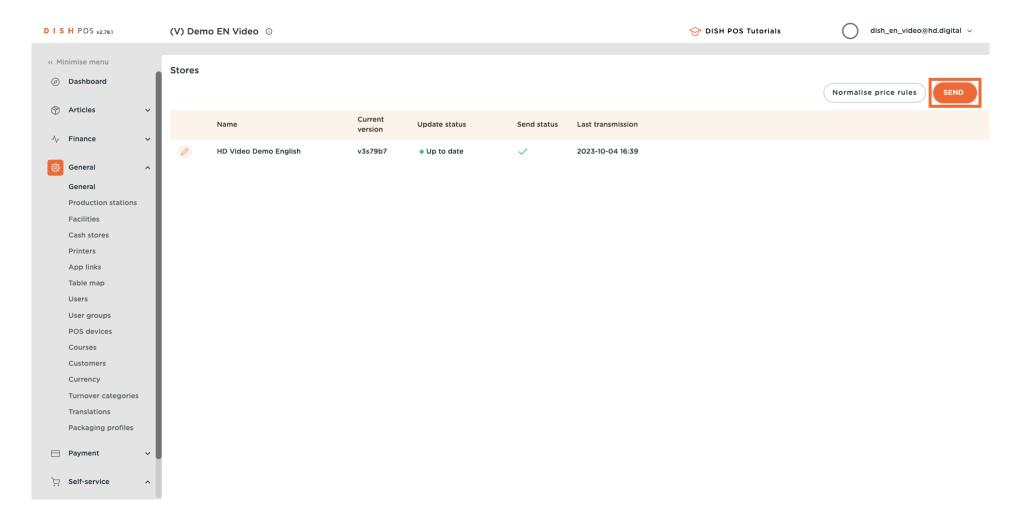
#### Click on General.





•

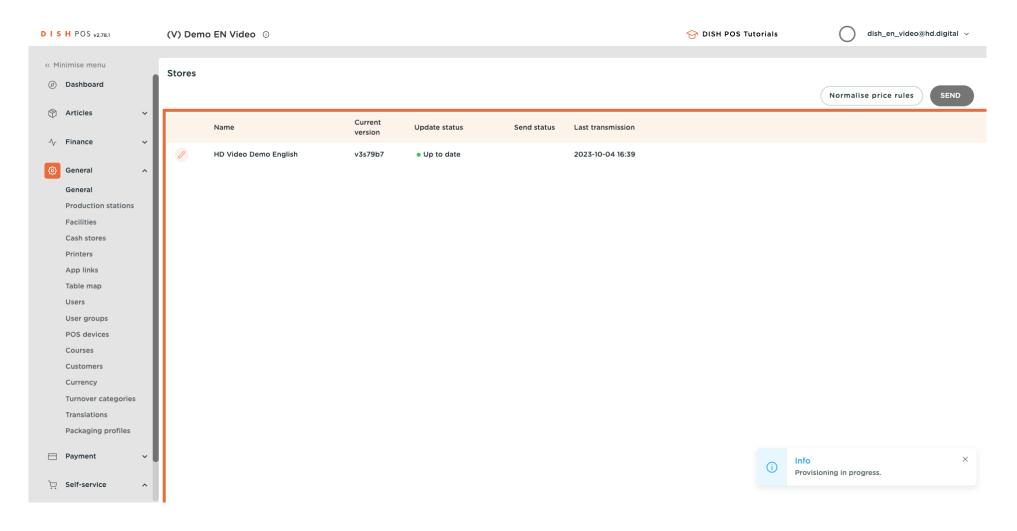
#### Click on Send.





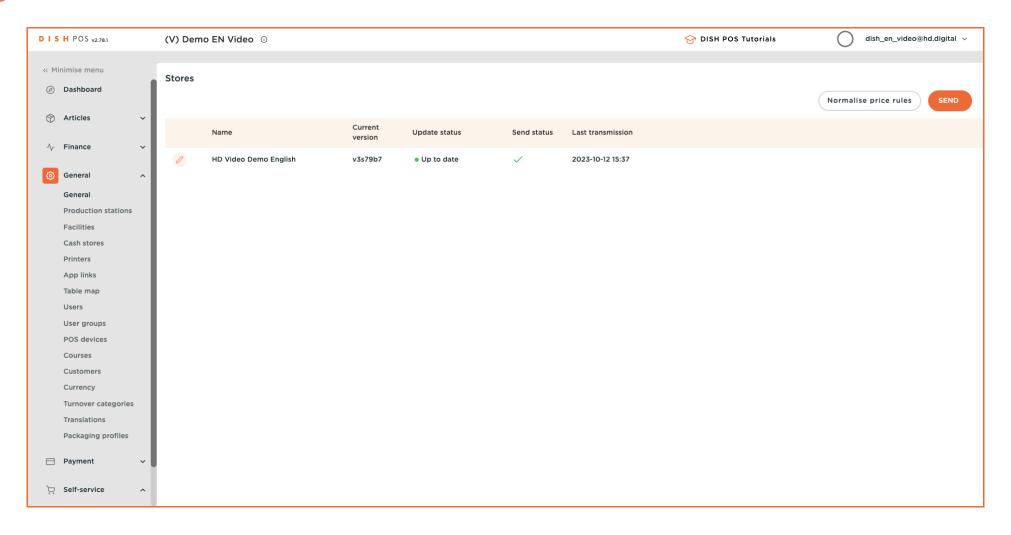
0

#### Click highlight





#### • That's it. You're done







Scan to go to the interactive player