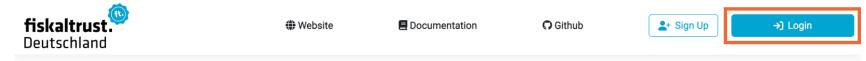


Welcome to the Fiskaltrust Portal. In this tutorial, you are going to learn how to cancel a subscription to a defected or stolen DISH POS.



# The fiskaltrust Portal

The Portal is the primary tool for fiskaltrust's partners to manage customers, create and update Middleware configurations, and roll-out and maintain products.

Did you already know how to ...

## Lift your POS to the cloud with the CloudCashbox

Our CloudCashbox (previously called SignatureCloud) is the cloud-hosted, SaaS version of the Middleware. It provides the exact same interface and functionality as the on-premise version, but is fully operated by fiskaltrust, drastically reducing the operational effort. Like the on-premise variant, it includes fiscalization, the digital receipt, and the upcoming payment gateway - and can seamlessly be integrated with other add-on products like automatic accounting interfaces.

Book an introduction appointment


Reach out to our sales team

<

>

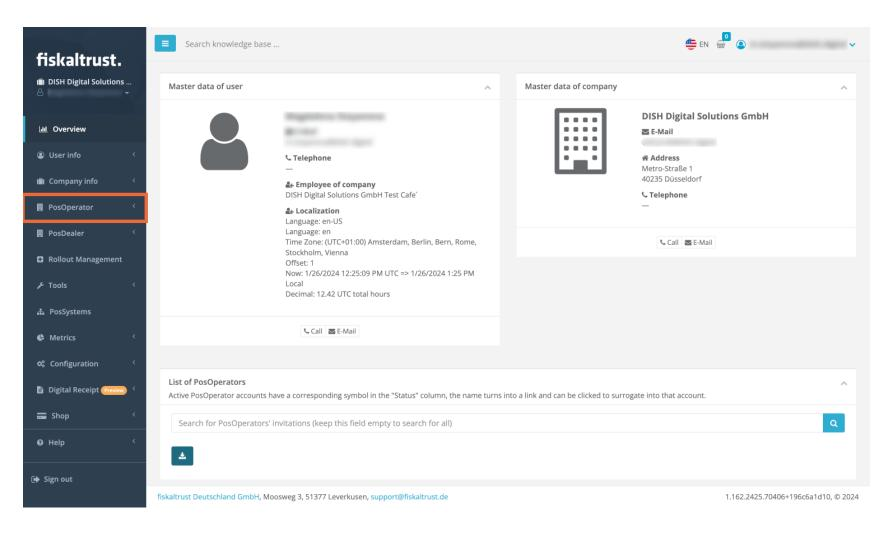


After the client has informed you of a damaged POS, you can easily solve the problem by logging in the fiskaltrust.Portal.



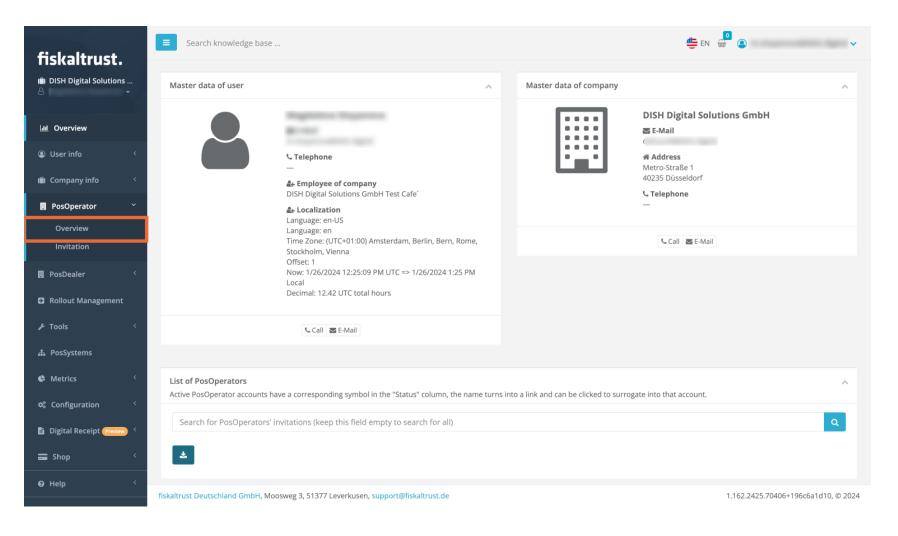


Once you are inside the fiscaltrust homepage, you can click on the right on PosOperator.





A drop-down menu will open and you'll then have to click on Overview.



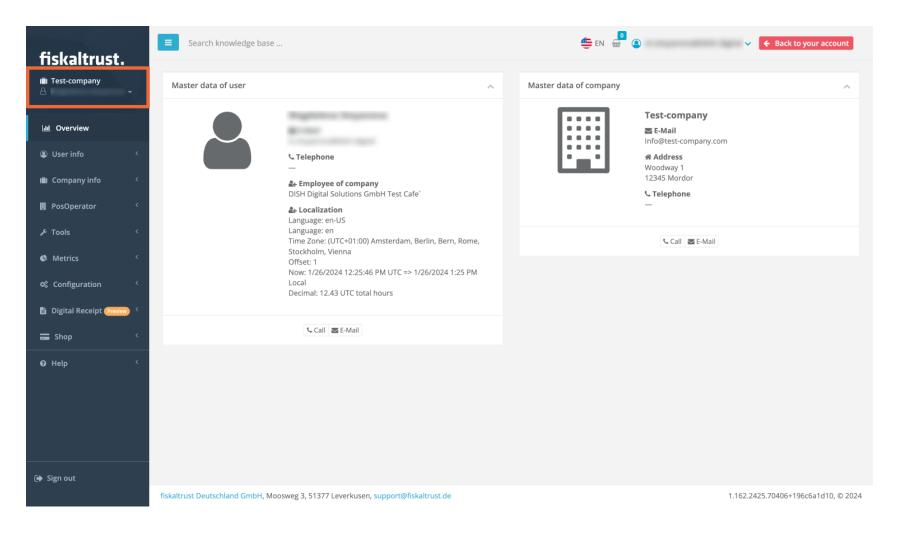


### • You can now search for the company with the damaged POS and select it.

field strengt	≡ Search knowledge base	🚔 EN 📅 🔕 🗸 🗸 🗸										
fiskaltrust.	We recently released a new version of the Middleware (1.3.53)! Please have a look into our release notes for more details 🖸 🗴 🗴											
8 •	PosOperator / Overview											
🔟 Overview												
Subser info <	List of PosOperators Active PosDealer accounts have a corresponding	symbol in the "Status" column.										
🛍 Company info <	Q Search table											
📕 PosOperator 🛛 👋	Name \$	E-Mail \$	Assignment since \$	Email of primary contact \$	Mobile telephone ≎	Roles	Status \$	Changed since \$	Authorizations	Invitation from		
Overview Invitation	Berliner	berliner@test2.com	1/22/2024, 4:32:04 PM	berliner@test.com		ā 1		1/22/2024, 5:02:39 PM	7/7	posdealer	×	
PosDealer <												
Rollout Management	EEC Ebest Electronic Cash Gastro Kassensystem e e.K		5/11/2023, 12:50:25 PM			±		5/11/2023, 1:02:29 PM	. 7/7	posdealer	× 8	
۶ Tools <								2/46/2022 2:50:44			×	
🛔 PosSystems	Test Freeman		2/16/2023, 3:57:08 PM			± 1		2/16/2023, 3:58:44 PM	. 7/7	posdealer	ß	
Metrics <	Test summer	Info Otorit component com	8/31/2023, 1:28:58 PM			÷ 4	Ø	8/31/2023, 1:56:33	. 7/7	posdealer	×	
¢© Configuration <	Test-company	Info@test-company.com	8/31/2023, 1:28:58 PM					PM		posdealer	<b>1</b> 5	
🖺 Digital Receipt Preview) <	Peter Hanneke		5/30/2023, 4:30:57 PM			±		5/30/2023, 4:45:49	7/7	posdealer	×	
🚍 Shop 🧹								PM			23	
Ø Help 〈	Hotel Stadt Kiel GmbH		11/9/2023, 4:24:38 PM			÷ 1		11/9/2023, 4:27:45 PM	. 7/7	posdealer	×	
	▲ Export as CSV			First page <	I/1 > Last	page						
🕒 Sign out						F-92.						

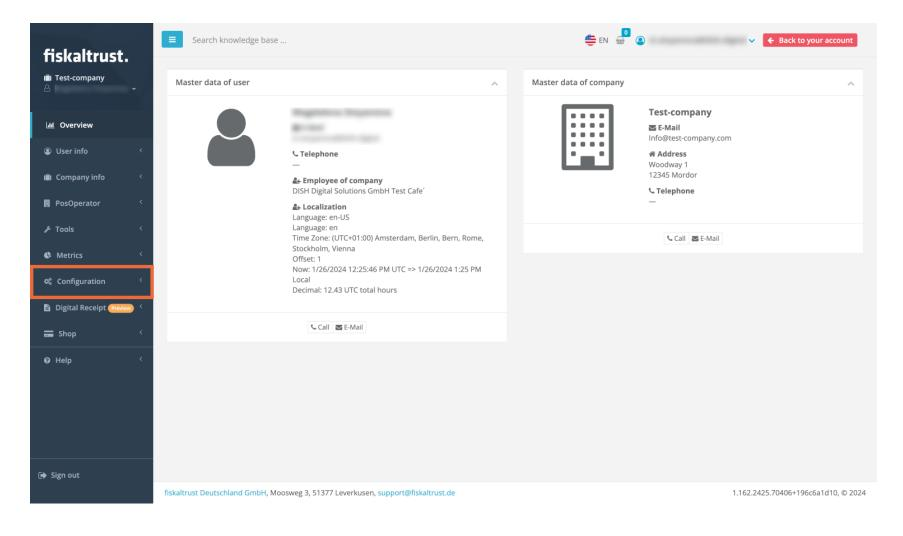


After you have clicked on its name, you are going to be inside its environment.



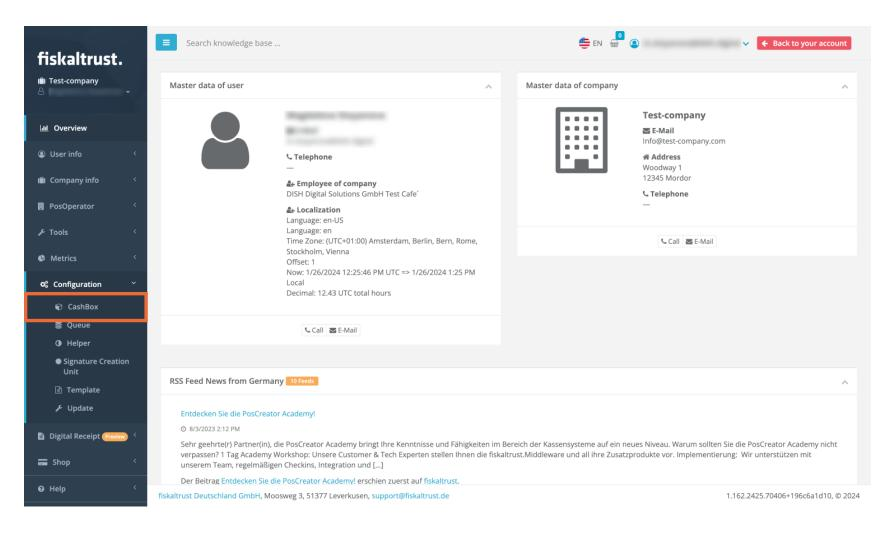


#### The next step is to click on Configuration.





A drop-down menu is going to appear and you'll have to click on CashBox.





A display of all the POS devices used in that establishment is going to appear. You can click on the one that has the defect.

fiskaltrust.	E Search knowledge base	👙 EN 💮 🔕 👘	~	← Back to your account						
🗐 Test-company	We recently released a new version of the Middleware (1.3.53)! Please have a look into our release notes for more details 🗗									
A ↓ ↓ ↓ ↓ ↓ ↓ ↓ ↓ ↓ ↓ ↓ ↓ ↓ ↓ ↓ ↓ ↓ ↓ ↓	Configuration / CashBox					?				
till Company info 🤇	List of CashBoxes					+ Add 🛍 Delete				
🖪 PosOperator 🧹	Q Search table									
🖋 Tools 🧹 🤇	Description 🗢	IP-address 🗢	Outlet \$	Rebuild configuration	Launcher					
🕏 Metrics <	Cashbox with in memory TSE (flewis) 1		1	C	📥 Download	<2				
Configuration										
🕞 CashBox 🛢 Queue										
Helper										
Signature Creation Unit										
🖹 Template 🖋 Update										
Digital Receipt (Preview) <										
Shop <										
€ Help <	Liport as CSV	First page	< 1 / 1	> Last page						
🖨 Sign out										



### Rename the CashBoxID with: y\_existing-name\_stolen(defect).

fiskaltrust.	■ Search knowledge ba		👙 EN 😬 🔕 👘	🖶 EN 💮 🙆 🗸 🗲 Back to your account						
🗐 Test-company		for more details 🗗	×							
8 ↓ ↓	Configuration / C	ashBox	<					?		
illi Company info <	List of CashBoxes							+ Add 🗊 Delete		
PosOperator <	Q Search table									
۶ Tools <	Description	n ¢	IF	P-address ≎	Outlet \$	Rebuild configuration	Launcher			
🚱 Metrics 🛛 <	<ul> <li>Cashbox with in memory TSE (flewis) 1</li> <li>1</li> <li>Cashbox with in memory TSE (flewis) 1</li> </ul>									
✿\$ Configuration ✓	CashBoxID:	<b>1</b> 2f5	f5bb0a9-89d1-491f-9bfd-d3e88	e4a34ca						
🛢 Queue	AccessToken:	BN BN	MkijrUmieYmr8m2tnzjLnaSclltk	km2kAIF2ueOq9Lb	/OzOuXvE98Tuł	hL4PNIScpwLSpqyfF				
Helper	PIN for InStore App:	C ***	With Refresh, you	i generate a new PIN	I					
Signature Creation Unit	Queues:		x with in memory TSE (flewis) (DE Middleware.Queue.SQLite (1.3.50			C' ¢				
📄 Template 🎤 Update	% rest://localhost:1500/ftrest       Signatur creation units: ● Cashbox with in memory TSE (flewis)									
Digital Receipt Preview			Middleware.SCU.DE.InMemory (1 alhost:1501/cbbd9282-1126-4af2-bl		6)					
Shop <										
• Help <	🛓 Export as CSV			First page	< 1 / 1	> Last page				
🕪 Sign out										



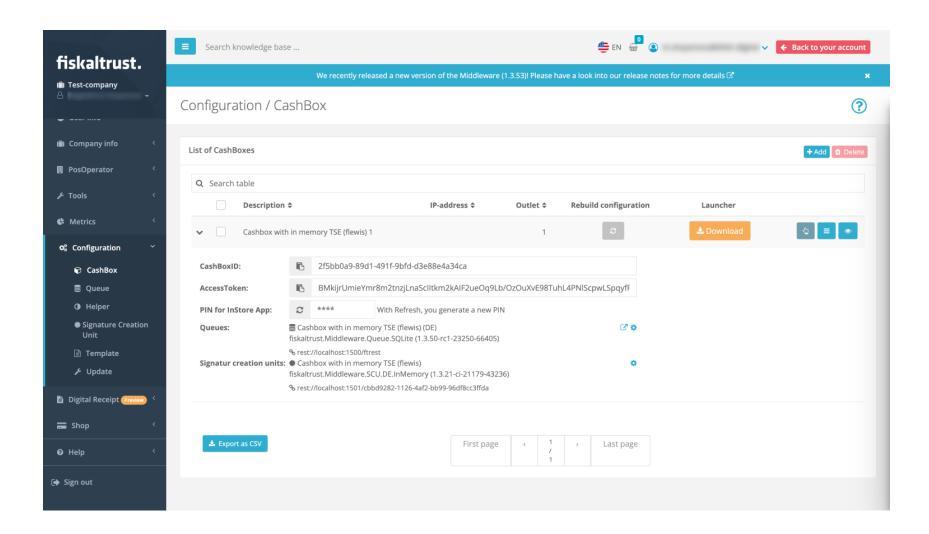
Rename also the Queue by clicking on the settings icon, with y\_existing-name\_stolen(defect) in the Description field.

fiskaltrust.	■ Search knowledge base					🚔 EN 🚽 🔕 🗸 🖌 Eack to your account				
IISKAILIUSL.	We recently released a new version of the Middleware (1.3.53)! Please have a look into our release notes for more details 🗗									
	Configuration / C	ashB	lox			?				
🛍 Company info <	List of CashBoxes		+ Add 🛍 Delete							
PosOperator <	Q Search table									
🗲 Tools <	Description	¢	IP-addr	ress ≑	Outlet \$	Rebuild configuration	Launcher			
🕏 Metrics <	✓ Cashbox with	:h in me	mory TSE (flewis) 1		1	c	📩 Download	৩ ≡ 💿		
📽 Configuration 👋										
📦 CashBox	CashBoxID:	6	2f5bb0a9-89d1-491f-9bfd-d3e88e4a34	4ca						
🛢 Queue	AccessToken:	6	BMkijrUmieYmr8m2tnzjLnaSclltkm2k/	AIF2ueOq9Lb/O	zOuXvE98Tuh	L4PNIScpwLSpqyff				
Helper	PIN for InStore App:	C	**** With Refresh, you gene	rate a new PIN						
Signature Creation Unit	Queues: Cashbox with in memory TSE (flewis) (DE) E S fiskaltrust.Middleware.Queue.SQLite (1.3.50-rc1-23250-66405)									
Template	% rest://localhost:1500/ftrest Signatur creation units:  ♣ Cashbox with in memory TSE (flewis)									
🔎 Update			rust.Middleware.SCU.DE.InMemory (1.3.21- ://localhost:1501/cbbd9282-1126-4af2-bb99-96							
🔓 Digital Receipt (Preview) 🧹		01630	motamost. 150 //tbb05282-1120-4412-5555-50	aloconda						
🚍 Shop 🧹										
❷ Help <	📥 Export as CSV			First page	< 1 / 1	> Last page				
🕞 Sign out										



?

i







Scan to go to the interactive player